based on the results of the 20<sup>th</sup> State of the Network Inquiry submitted before the LXIX ICM Malta 2016



### Foreword

Dear Network,

I am proud to present you with the results of the 20<sup>th</sup> State of the Network Inquiry compiled into the following Report.

I was very flattered to be given the task of organizing this important part of a massive "puzzle" and would like to thank the Secretary General of ELSA International for the opportunity.

This Report is the outcome of the joint effort of the International Board and the whole ELSA Network. Therefore, I would like to thank the 42 - out of 43 - National Groups that have filled in and submitted the  $20^{\text{th}}$  SotN Inquiry, thus contributing to the acknowledgement of the status quo of our Association.

This year we celebrate the 10<sup>th</sup> Anniversary and the 20<sup>th</sup> Edition of our State of the Network Report, and therefore we included your evaluation on this important development tool.

Taking the Network's pulse is absolutely vital in order to improve and develop a sustainable growth.

"We cannot move forward if we do not know where we stand."

Kind regards,

David Pereira Director for Internal Management ELSA International 2015/2016



# **General Key Figures**

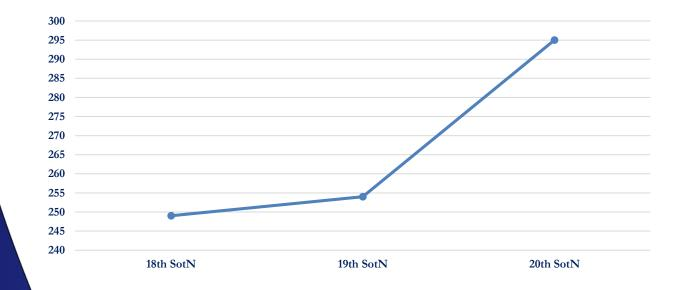
20<sup>th</sup> State of the Network Report



#### Number of Local Groups in the National ELSA Networks Part 1 of 4

#### Local Groups in the ELSA Network

18th SotN: 249 19th SotN: 254 20th SotN: 295

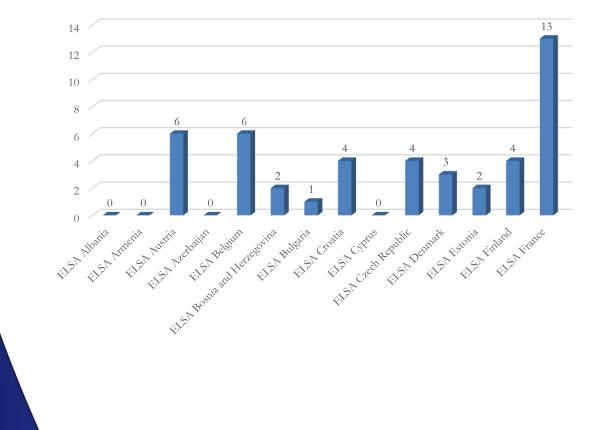




#### National Groups with no Local Groups: 6

## Number of Local Groups in the National ELSA Networks

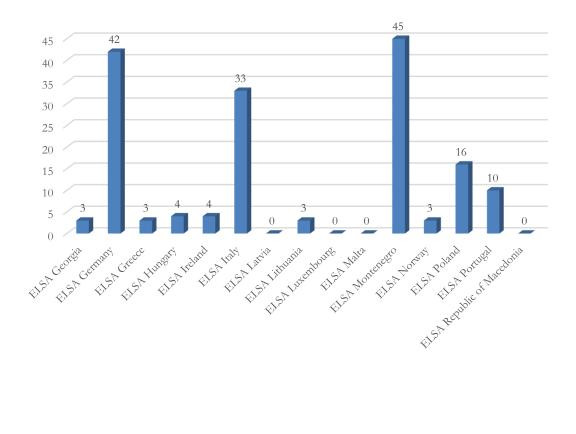
Part 2 of 4





### Number of Local Groups in the National ELSA Networks

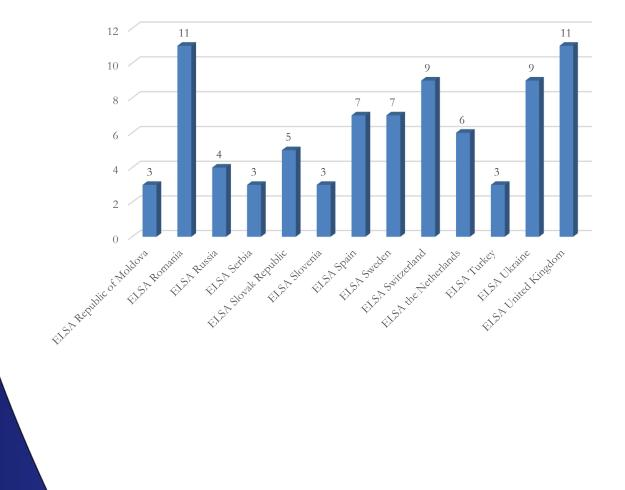
Part 3 of 4





## Number of Local Groups in the National ELSA Networks

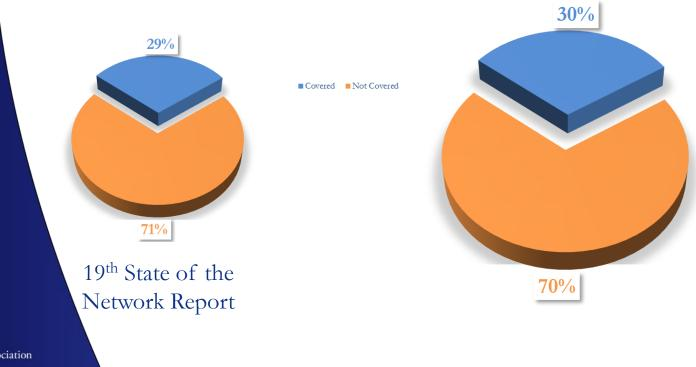
Part 4 of 4





#### Coverage of Law Faculties by National Groups Part 1 of 4

Law Faculties in Member National Groups covered by ELSA: 371 Total Number of Law Faculties in Members National Groups: 870





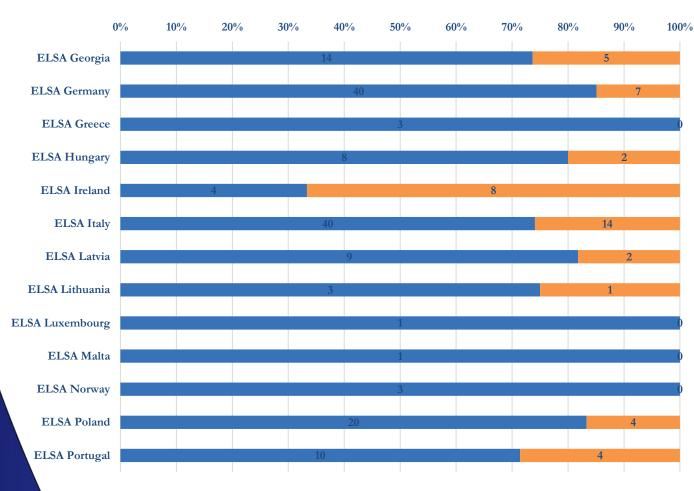
### Coverage of Law Faculties by National Groups Part 2 of 5





Covered Not Covered

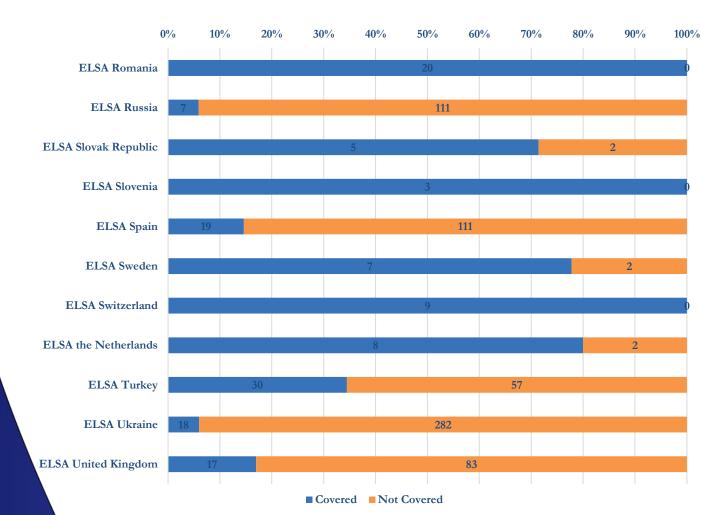
### Coverage of Law Faculties by National Groups Part 3 of 5





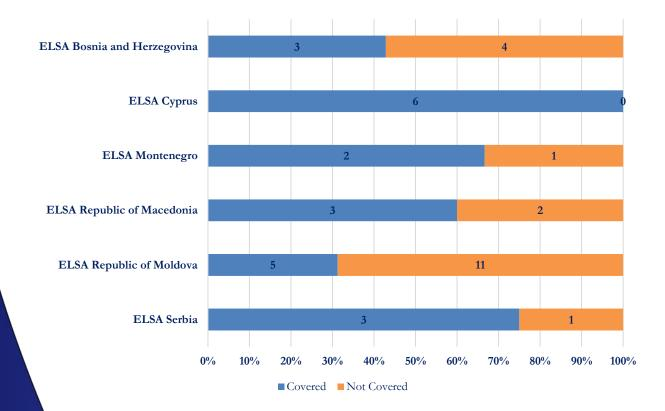
Covered Not Covered

### Coverage of Law Faculties by National Groups Part 4 of 5





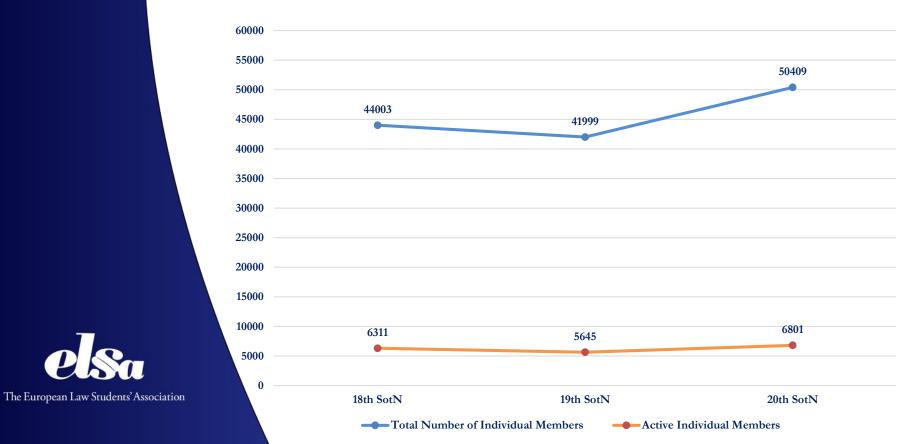
### Coverage of Law Faculties by National Groups Part 5 of 5



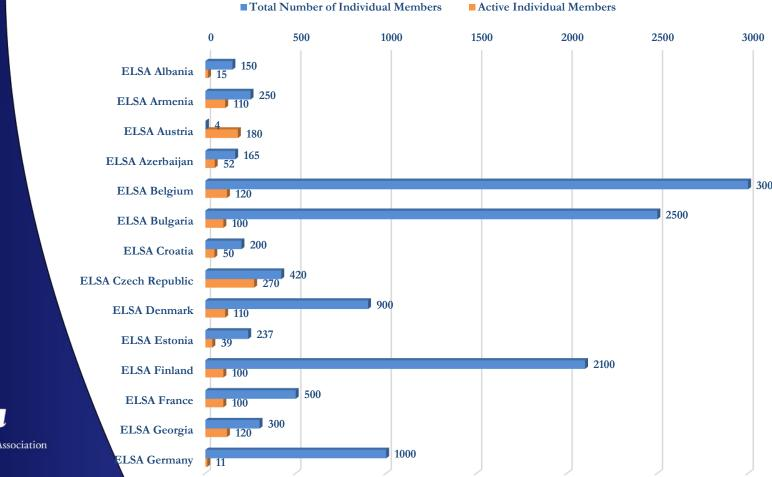


#### Individual Members of the ELSA Network Part 1 of 4

Total Number of Individual Members: 50409 Active Individual Members: 6801

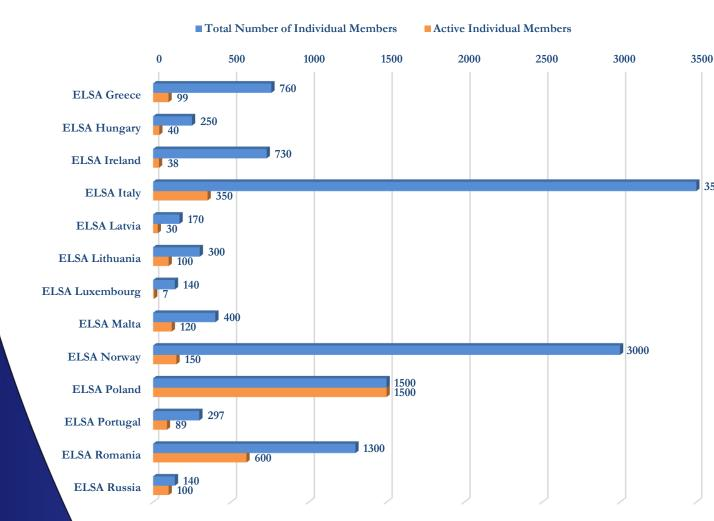


### Individual Members of the ELSA Network Part 2 of 4



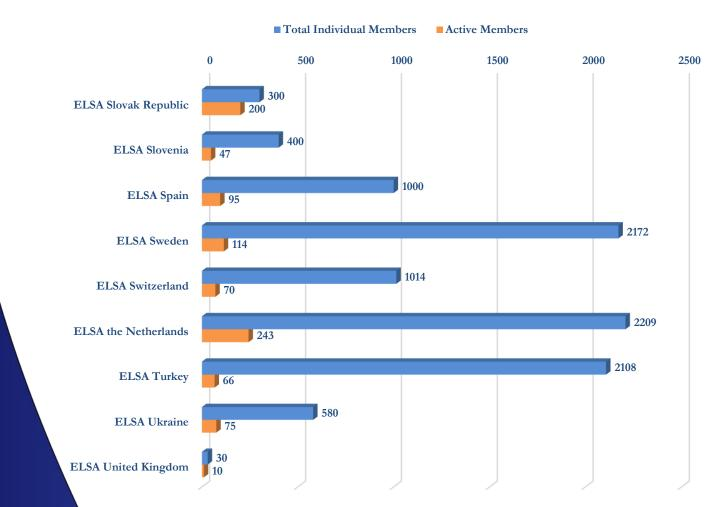


### Individual Members of the ELSA Network Part 3 of 4



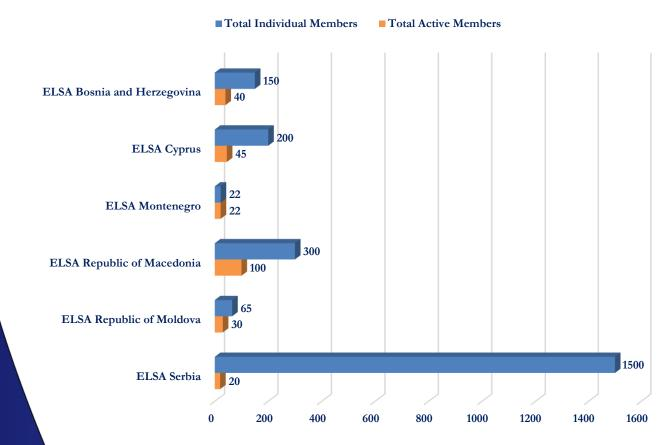


### Individual Members of the ELSA Network Part 4 of 4





### Individual Members of the ELSA Network Part 5 of 5

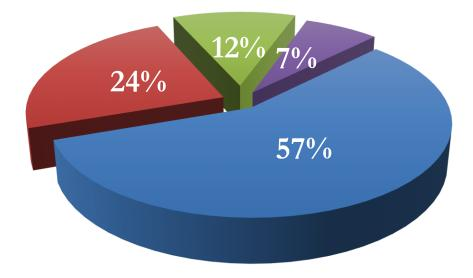




### National Boards

Full National Board elected: 24

No full National Board elected, but all vacant positions have been covered: 10 No full National Board elected, but some vacant positions have been covered: 5 No full National Board elected and no vacant position has been covered: 3



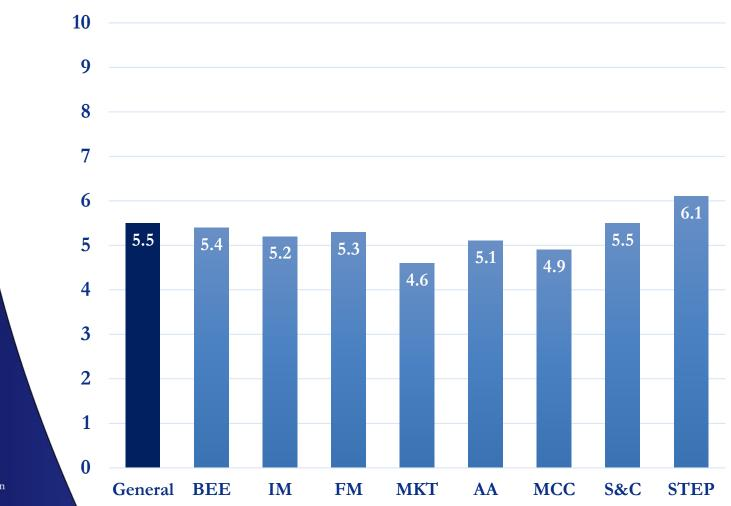
Full board elected.

No full board elected, but all vacant positions have been covered.
No full board elected, but some vacant positions have been covered.
No full board elected and no vacant position has been covered.



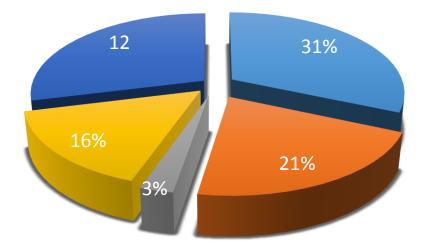
## Transition Received

as evaluated by the National Boards





One Year Operational Plan National Boards with a One Year Operational Plan: 32 National Boards without a One Year Operational Plan: 10



We all have written our area OYOPs (and perhaps have put them together in a document)

We are in the process of creating it

■ We will not create one.

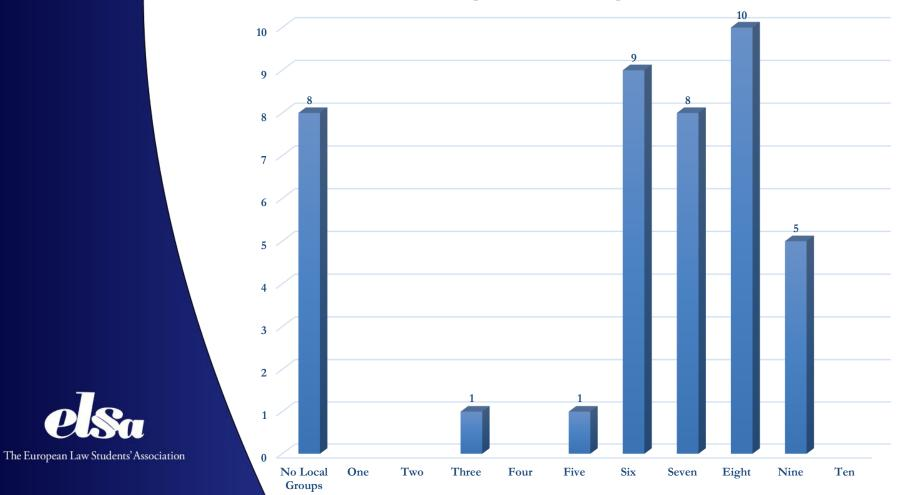
We have written a common OYOP

We have both a common and all area ones

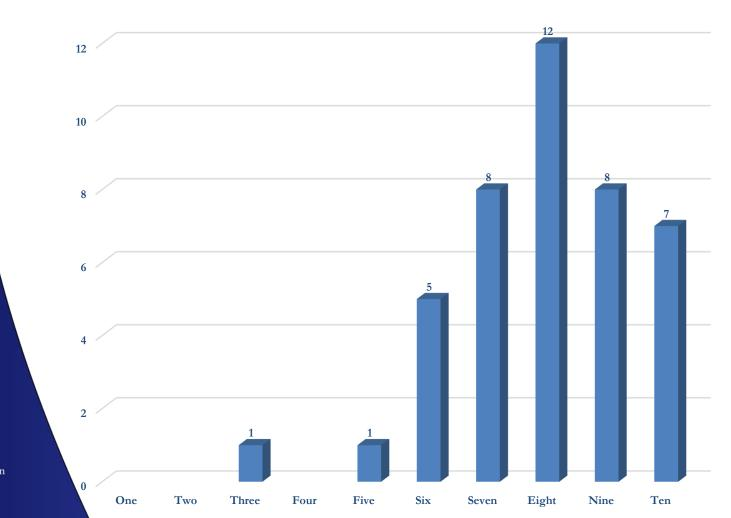


### Communication between National and their respective Local Boards as evaluated by the National Boards

\* National Groups with no Local Groups marked 0.



### Communication between National Boards and the International Board as evaluated by the National Boards





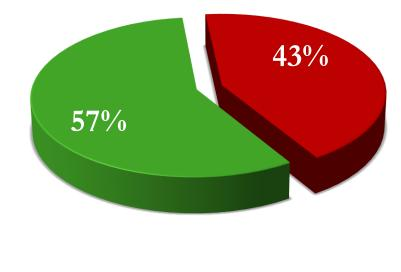
# **Strategic Goals 2018**

20th State of the Network Report



### Influence of the Strategic Goals on the national yearly planning

National Boards with a yearly planning influenced by the SG'18: 24 National Boards with a yearly planning NOT influenced by the SG'18: 18



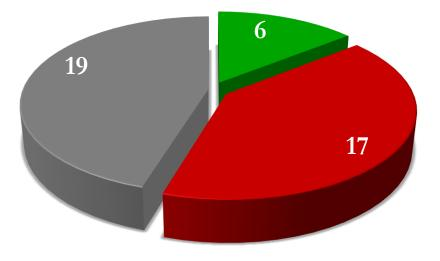
**Yes** 

No



### National Trainers' Pools

National Groups with a National Trainers' Pool: 6 National Groups without a National Trainers' Pool: 36

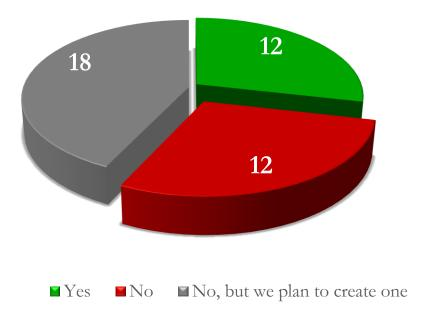


■ Yes ■ No ■ No, but we plan to create one



### Online Archive available to all ELSA Officers

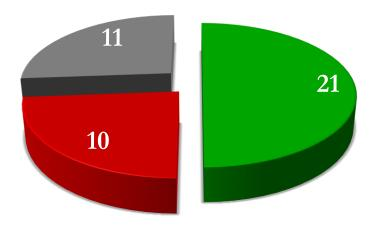
National Groups with such an online archive: 12 National Groups without such an online archive: 30





### External Contacts' Database

National Boards with an External Contacts' Database: 21 National Boards without an External Contacts' Database: 21

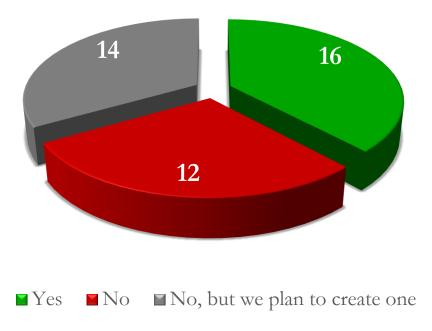


Yes ■ No ■ No, but we plan to create one



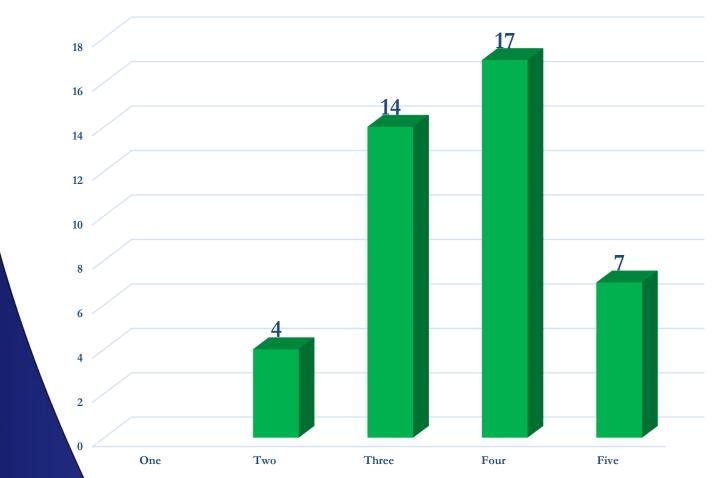
### Electronic Newsletter

#### National Boards that issue an Electronic Newsletter: 14 National Boards that do NOT issue an Electronic Newsletter: 28





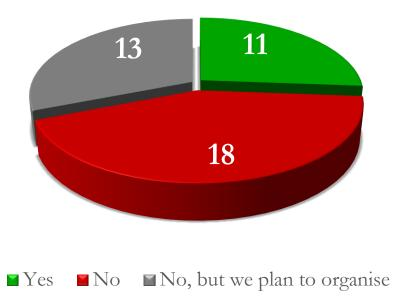
Familiarity of (Local) Officers with ELSA International's projects and events (1-not familiar to 5-very familiar)





### Legal English Trainings

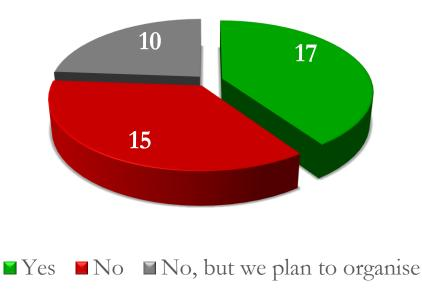
National Networks organising Legal English Trainings: 11 National Boards NOT organising Legal English Trainings: 31





### Trainings on Effective Fundraising

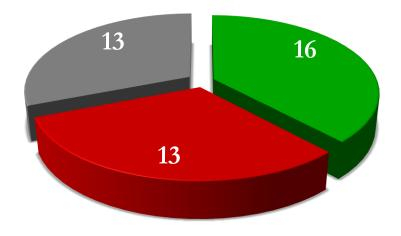
National Networks organising Trainings on Effective Fundraising: 17 National Boards NOT organising Trainings on Effective Fundraising: 25





### Strategy for obtaining Grants

National Boards that have a Strategy for obtaining Grants: 16 National Boards that do NOT have a Strategy for obtaining Grants: 26

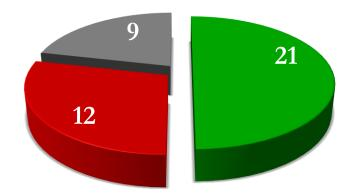


Yes No No, but we plan to create one



### Public Relations Strategy

#### National Boards that have a PR Strategy: 21 National Boards that do NOT have a PR Strategy: 21



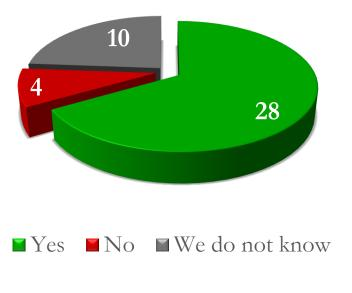
■ Yes ■ No ■ No, but we plan to create one



### Corporate Identity of ELSA

National Boards that are in compliance with the CI: 28 National Boards that do NOT know if they are in compliance with the CI: 10 National Boards that are NOT in compliance with the CI: 4

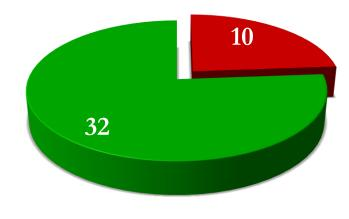
• Why?: Lack of knowledge





### Constantly Updated Website

National Boards with an updated website: 32 National Boards that have NO updated website: 10







## Annual Evaluation of the Human Resources Strategy of ELSA (HRS)

20th State of the Network Report



#### National Boards' Familiarity with the Human Resources Strategy

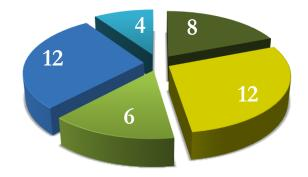
National Boards familiar with the HRS : 36 National Boards that do NOT promote the HRS: 6





#### Implementation of the Human Resources Strategy

National Boards implementing the HRS : 20 National Boards that are NOT implementing the HRS: 22



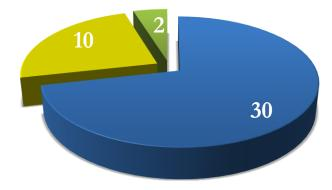


- Yes, but only some of its aspects
- No
- No, but we plan to
- No, because we do not know what it is.



#### Creation of a position mainly responsible for Human Resources in the National Board

National Boards with a HRS position: 12 National Boards WITHOUT a position: 30



No, the Secretary General is responsible
Yes, we have a Director for Human Resources
Yes, we have a Vice President for Human Resources.



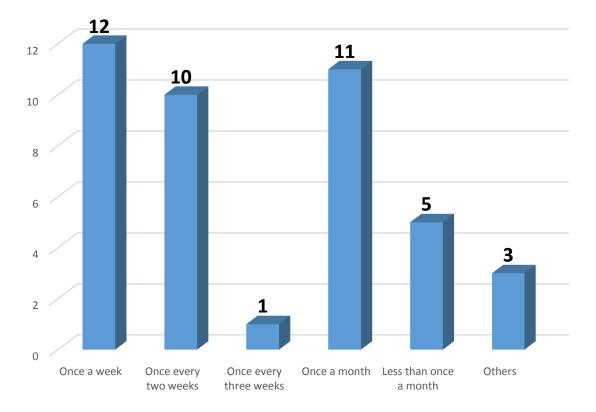
### Board Management, External Relations and Expansion

20th State of the Network Report



20th State of the Network Report

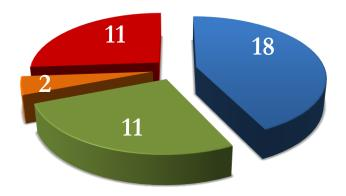
#### Frequency of Board Meetings of National Boards





#### Expansion

National Boards focusing on both quality and quantity expansion: 18 National Boards focusing only on quality expansion: 11 National Boards focusing on quantity expansion: 2 National Boards NOT focusing on expansion: 11



- Focus on quality and quantity
- Focus on quality
- Focus on quantity
- No

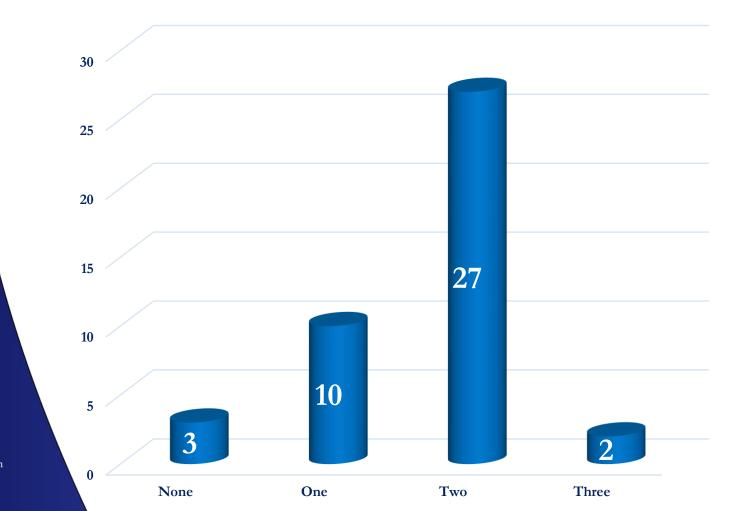


### Internal Management

20<sup>th</sup> State of the Network Report



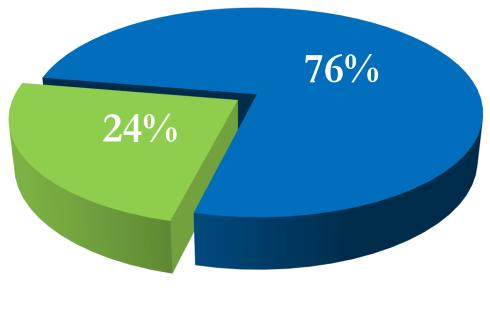
### National Council Meetings per National Network



**Clista** The European Law Students' Association

#### National Officers' Meetings per National Network

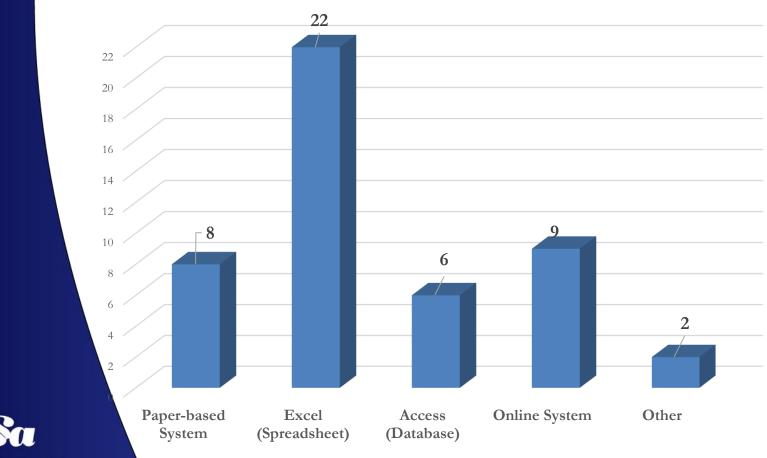
National Groups that have National Officers' Meetings: 10 National Groups that do NOT have a National Officers' Meeting: 32





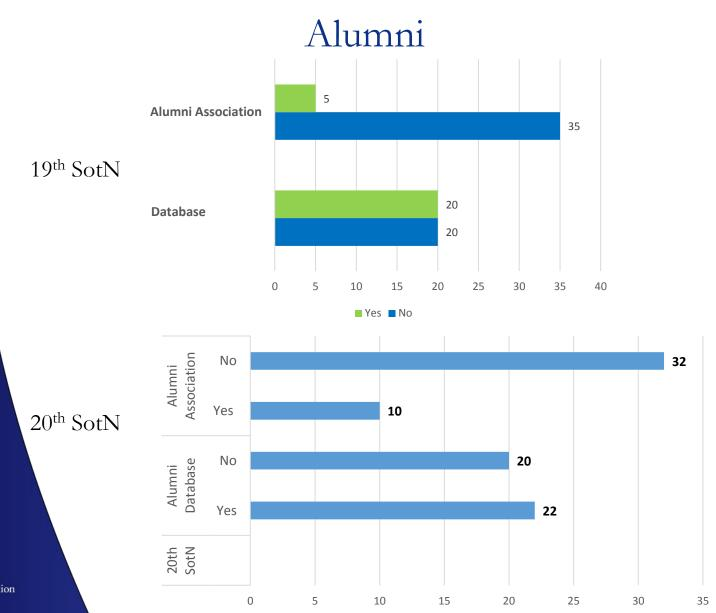


# Tools for keeping track of individual members



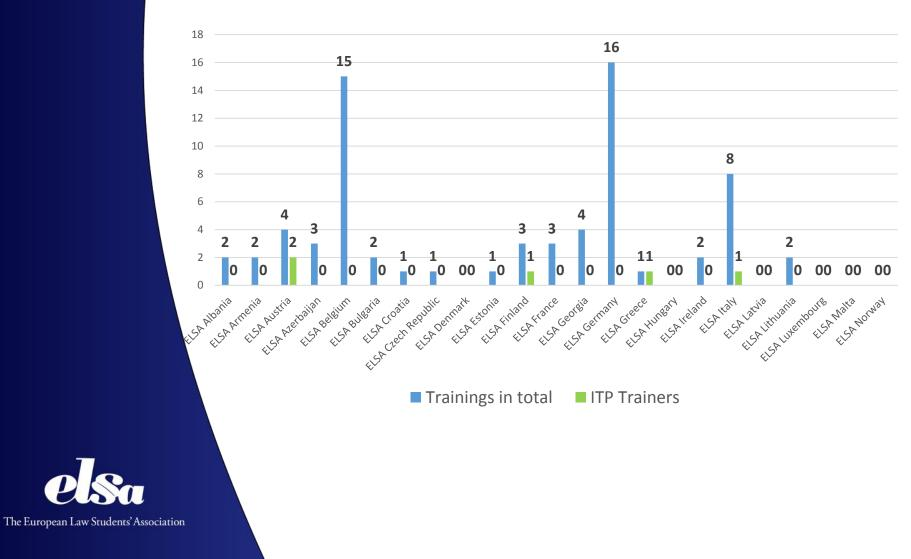
The European Law Students' Association

20th State of the Network Report

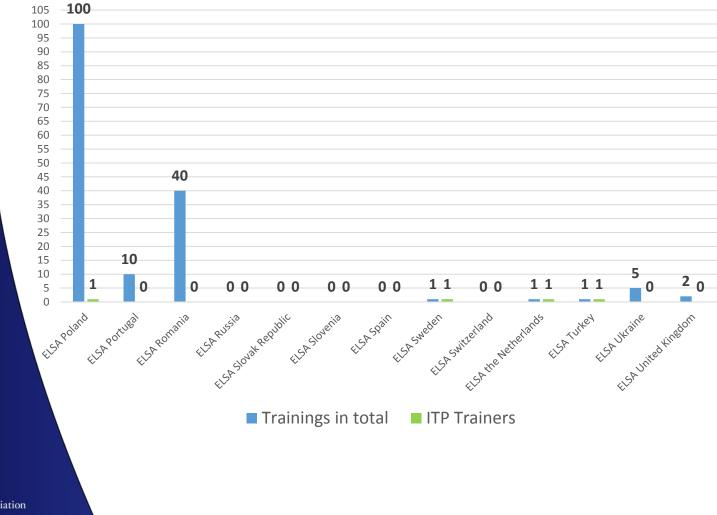




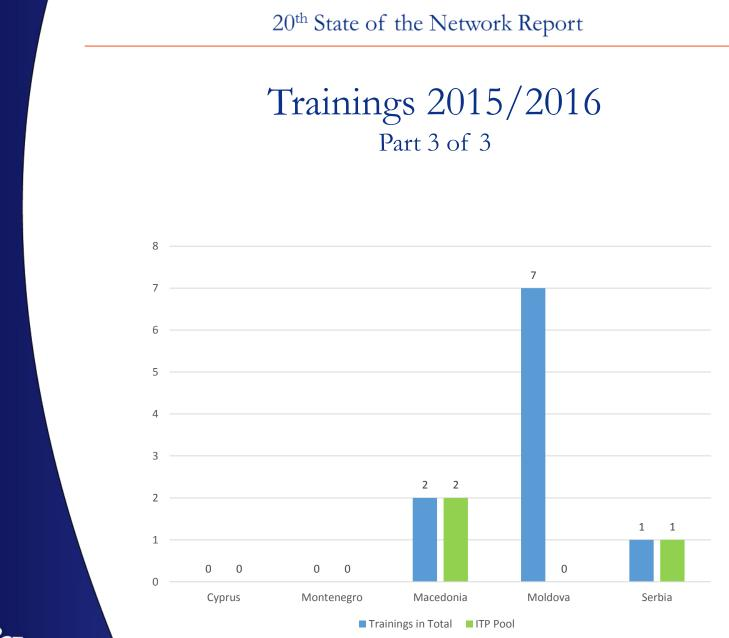
#### Trainings since August, 1st



#### Trainings 2015/2016 Part 2 of 3



**Cliste** The European Law Students' Association



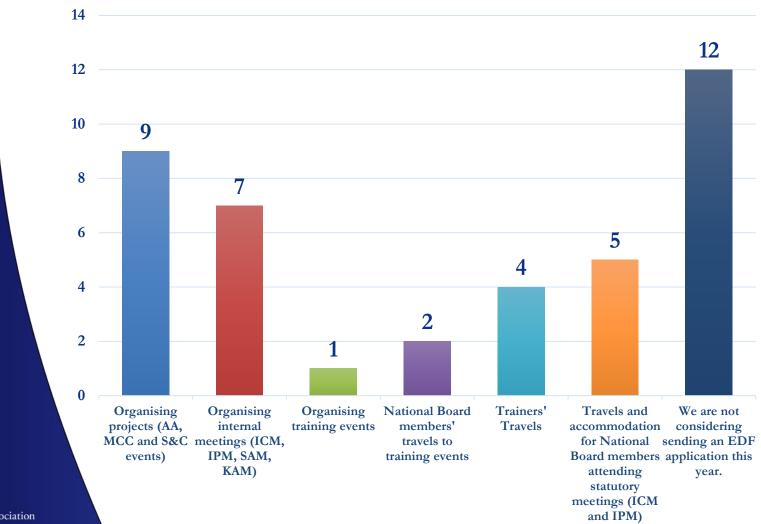


### **Financial Management**

20<sup>th</sup> State of the Network Report

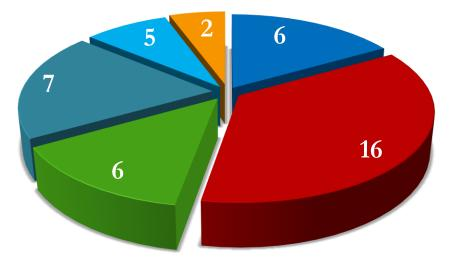


#### Aim of a possible EDF Application





#### Status of the financial record-keeping



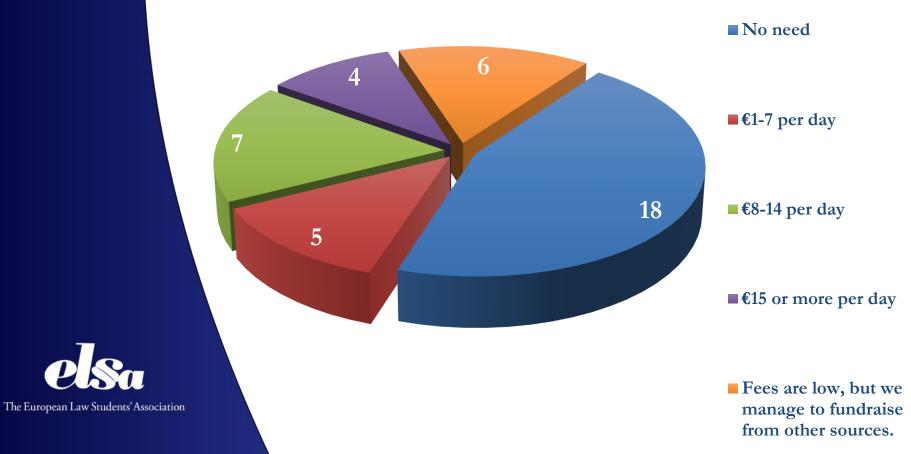
NOT OBLIGED to use double-entry bookkeeping, NOT INTERESTED in it.

- NOT OBLIGED to use double-entry bookkeeping, INTERESTED in it, FREE programs and trainings for it.
- NOT OBLIGED to use double-entry bookkeeping, INTERESTED in it, willing to PAY for programs and trainings for it.
- NOT OBLIGED to use double-entry bookkeeping, already USE it.
- OBLIGED to use double-entry bookkeeping and USING it.

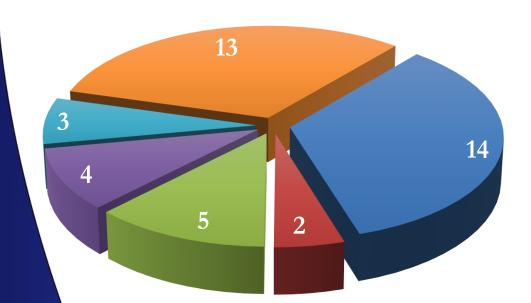
#### ■ OUTSOURCED



Fee raise needed for the organisation of S&C events (excluding ELSA Law Schools) and International Internal Meetings



#### Internal Auditors of the National Groups



- Elected, regular communication
- Elected, but communication is a problem.
- Elected, communication only during Audit
- Not elected, we usually do elect.
- Not elected, because of lack of human resources
- Not existing



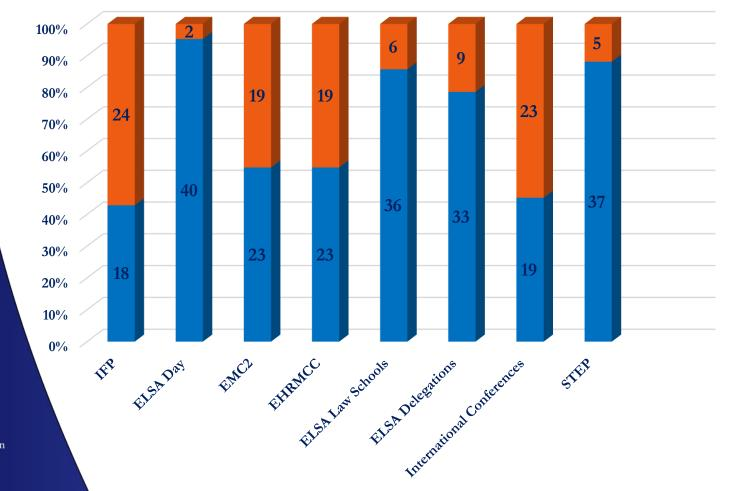
## Marketing

20th State of the Network Report



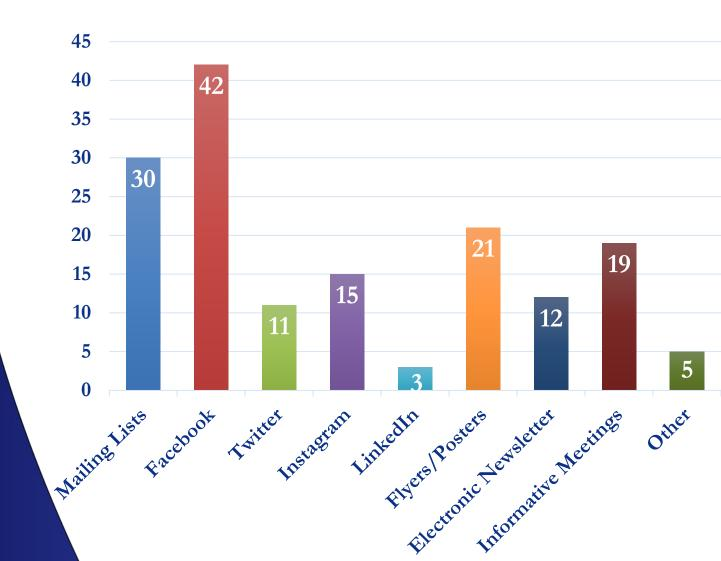
#### Events promoted by the National Groups

Ves No



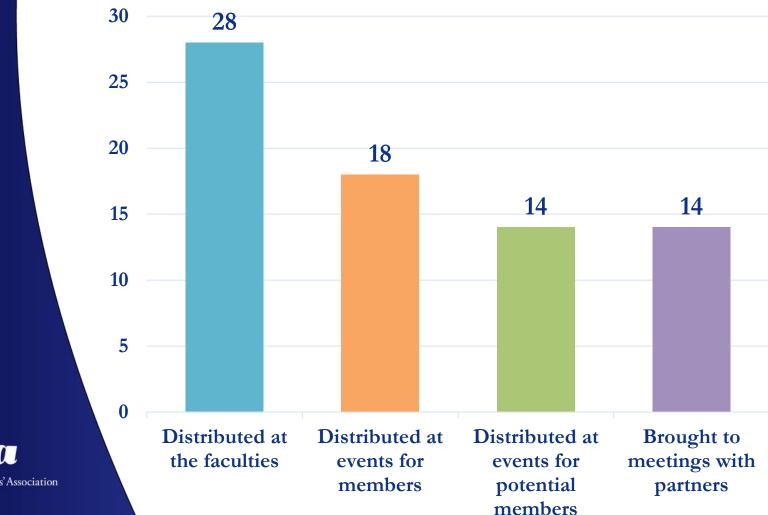


#### Channels of Promotion





#### Use of Synergy Magazine



**CLSC** The European Law Students' Association

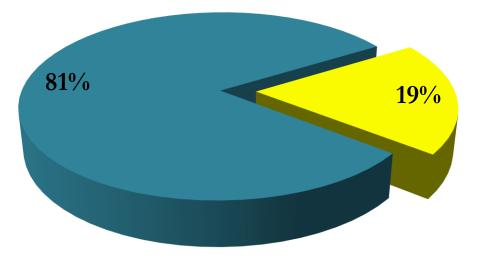
### **Academic Activities**

20th State of the Network Report



#### AA events in the Network for the term 2015/2016

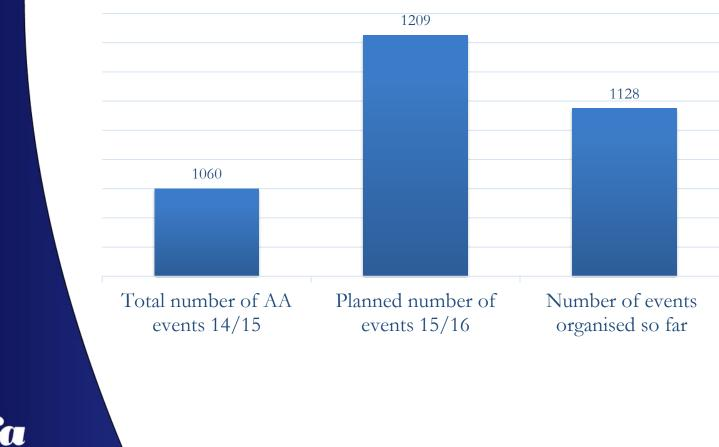
Total number of planned AA events: 1209 Estimated number of AA events on the local level: 975 Estimated number of AA events on the national level: 234





Estimated number of Local AA events
Estimated number of National AA events

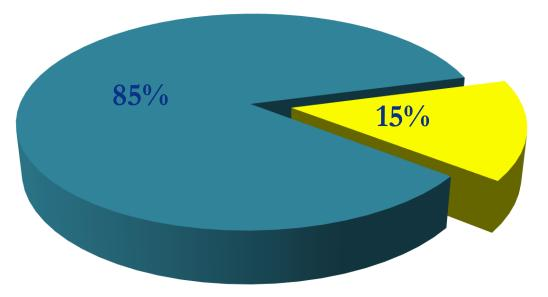
#### AA events in the Network





#### AA events in the Network for the term 2015/2016

Total number of AA events for the last term: 914 Estimated number of AA events on the local level: 779 Estimated number of AA events on the national level: 135

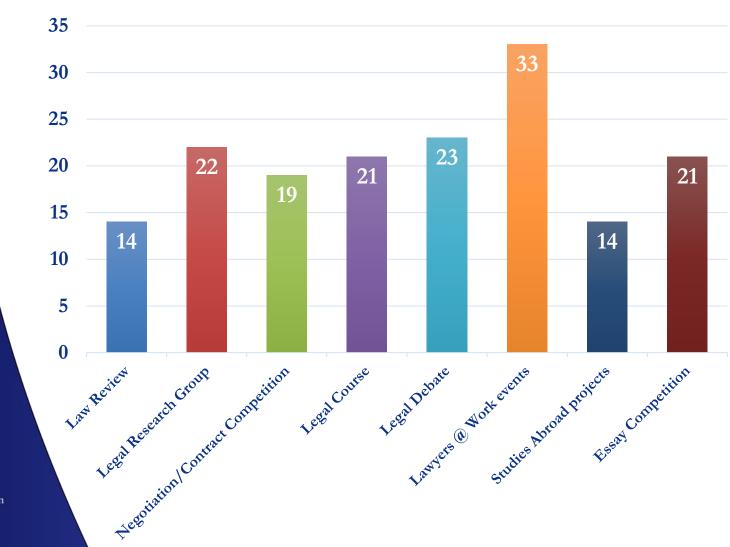




Estimated number of Local AA events
Estimated number of National AA events

20th State of the Network Report

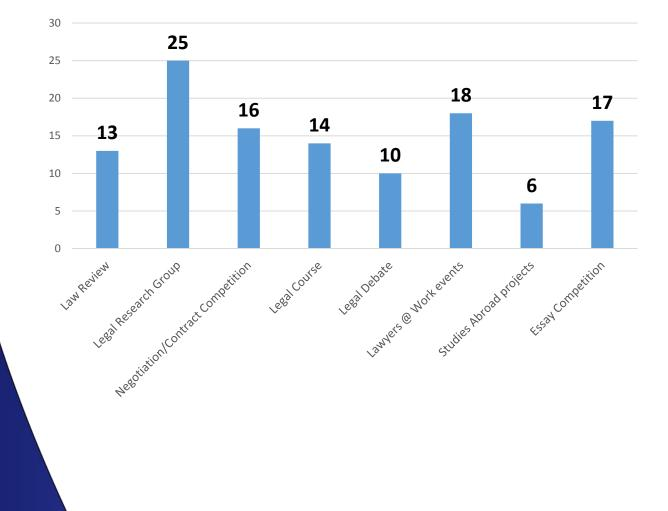
#### AA activities organised on the local level





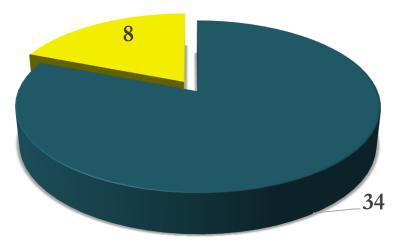
20th State of the Network Report

#### AA activities organised on the national level





## Satisfaction with the promotion of the ELSA Day and its impact in each country



Satisfied Not Satisfied



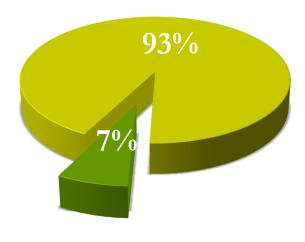
### **Moot Court Competitions**

20th State of the Network Report



#### Regional Round of the EMC2

National Groups that are interested in organising a RR of the EMC2: 3 National Groups that are NOT interested in organising a RR of the EMC2: 39

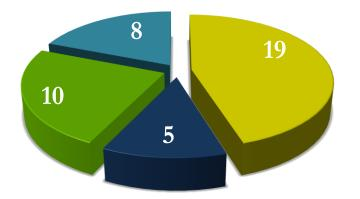






#### National Moot Court Competition

National Groups that have a National Moot Court Competition: 24 National Groups that do NOT have a National Moot Court Competition: 18



■ Yes, it is organised by the National Board

- Yes, it is organised by a Local Group
- No, we do not have any Moot Court Competitions
- No, we only have Local Moot Court Competitions

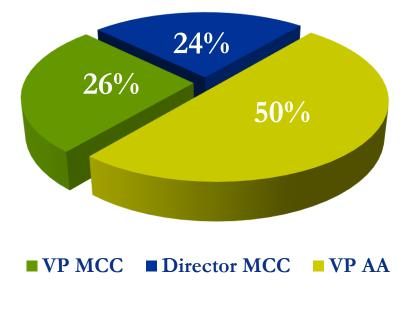


#### Responsible for Moot Court Competitions

National Groups in which the Vice President for Moot Court Competitions is responsible for Moot Court Competitions: 11

National Groups in which the Director for Moot Court Competitions is responsible for Moot Court Competitions: 10

National Groups in which the Vice President for Academic Activities is responsible for Moot Court Competitions: 21



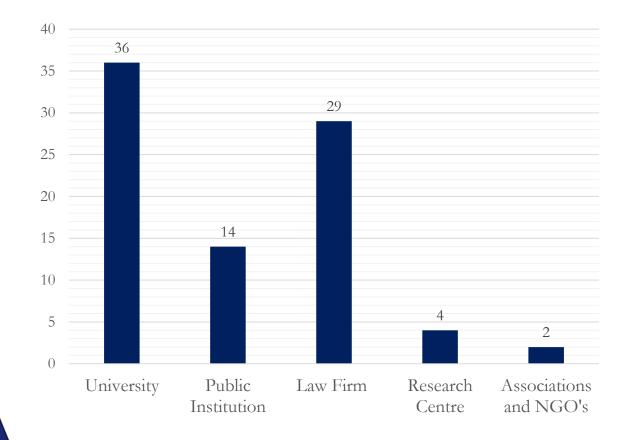


### **Seminars and Conferences**

20th State of the Network Report



## Institutions that are an academic advisor/partner of the S&C projects





## S&C events in the Network from August 1<sup>st</sup>, 2015 so far





ELSA Law Schools during the term 2015/2016 (estimated)

Estimated number of ELSA Law Schools to be organized by National or Local Groups (19<sup>th</sup> SotN) Estimated number of ELSA Law Schools to be organized by National or Local Groups (20<sup>th</sup> SotN)

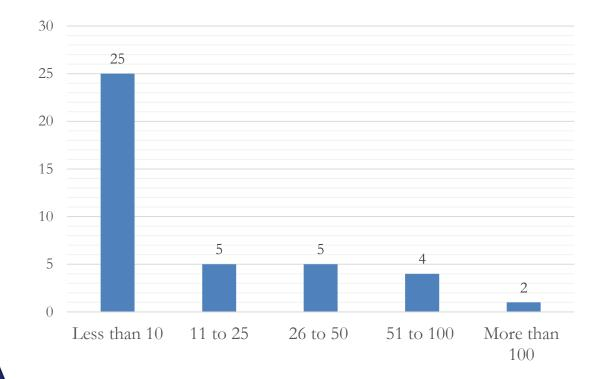


### Student Trainee Exchange Programme

20th State of the Network Report

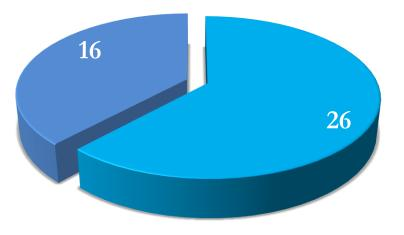


#### Number of Employers Approached





#### Satisfaction with the Job Hunting results from the 1st Cycle

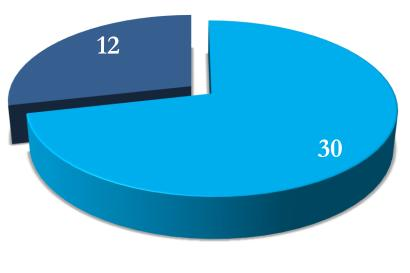






20th State of the Network Report

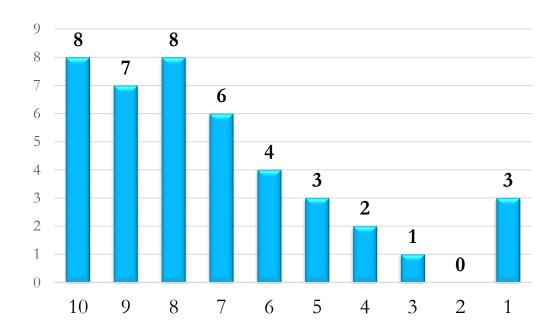
#### Satisfaction with the Student Hunting results from the 1st Cycle







Evaluation of the quality of communication between the National Group and the responsible for your National Network Assistant for STEP Development of ELSA International



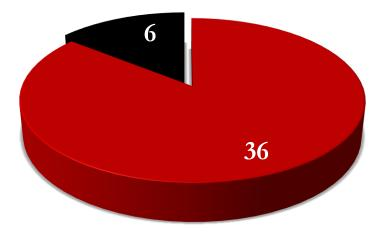


# 20 Editions of the State of the Network Inquiry and Report

20th State of the Network Report



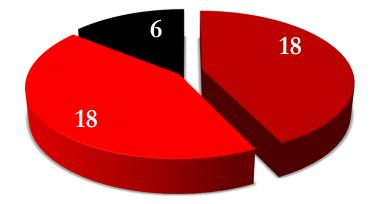
### SotN Inquiry and Report as valuable tools for ELSA







### SotN Inquiry and Report as valuable tools for ELSA



Yes, for ELSA International

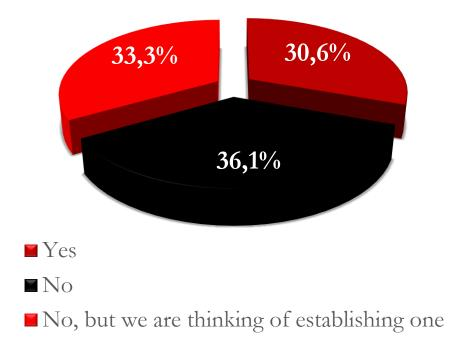
■ Yes, for ELSA International and National Groups

No



National Groups sending out a questionnaire and issue a report similar to the SotN ones

National Groups sending out a questionnaire similar to the SotN: 11 National Groups that do NOT issue a questionnaire: 25





#### End of the 20<sup>th</sup> State of the Network Report

