THE
JOHN H. JACKSON
MOOT COURT COMPETITION



## FINAL REPORT

## THE JOHN H. JACKSON MOOT COURT COMPETITION

2022/2023 **21st Edition** 

**TECHNICAL SUPPORTER** 



#### **FOREWORD**

Dear Colleagues,

It has been an absolute pleasure to write the case for the 21<sup>st</sup> edition of the John H. Jackson Moot Court Competition. This moot has always been extra special to me- from participating in the 13<sup>th</sup> edition in 2015 to writing the case this year, the journey has truly come full circle. As it has been for many of you, this moot was also my first-ever brush with international trade law, and it has since shaped my academic and professional journey in many ways. I firmly believe that this competition plays a pivotal role in nurturing the next generation of trade lawyers, shaping how they think about the law and its impact on the world.

When I started drafting this case a year ago, countries were still struggling to recover from the devastating impact of the COVID-19 pandemic. I knew that I wanted to highlight the issue of vaccine accessibility and the impact of trade law on the same. The pandemic exposed the severe disparity in global vaccine access, resulting in millions of individuals suffering due to delayed access to safe and affordable vaccines. The MC12 Decision on the TRIPS Agreement presented fascinating legal questions – about its legal status, its potential use before a WTO Panel, and whether it could be used to justify the supply of booster doses on a commercial basis – and so became the basis for some incredibly creative and novel arguments during the competition (my sincere apologies, once again, to the many participants who complained about sleepless nights due to the third issue!).

Beyond the pandemic, I also drew inspiration from real-life events in the past, specifically a series of incidents in 2008-09, where Dutch authorities seized several shipments of generic medicines in transit from India to countries in South America and Africa. These incidents opened Pandora's box of questions about the territoriality of intellectual property rights, the meaning of importation, and whether a country could impose its own laws on goods merely transiting through its territory. At the heart of all these issues, of course, lies the delicate balance between safeguarding public health and ensuring equitable access to vaccines, while also fostering fair, predictable, and open trade. As countries continue to grapple with diverse public health challenges, I hope that the work you dedicated to this case over the past year leaves you with some food for thought about the role of the WTO and international trade law in protecting public health.

Finally, I would like to extend a heartfelt thanks to everyone involved in making this edition of the moot a resounding success. First and foremost, I want to express my appreciation to the Academic Board. Your insightful comments were instrumental in navigating the nuances of the case. Special thanks are also due to Antony Taubman, Bryan Mercurio, and Geraldo Vidigal for the valuable discussions that helped shape the case. Furthermore, I would like to convey a sincere thank you to Linnéa and her exceptional team at ELSA for flawlessly managing the entire competition. Thank you also to all the panellists at the regional and final rounds for engaging with the participants on the nuances of the case.



And last, but certainly not least, a big thanks to all the participants who truly made this case their own. It was a joy to hear your arguments, and I cherish the discussions I had with many of you about the intricacies of the case after the competition was over. I hope that you derived as much joy from pleading and unravelling the case as I did from crafting it!

Signing off,



Pramiti Parwani

Case Author

21st Edition of the Jackson Moot Court Competition



## **TABLE OF CONTENTS**

| ABOUT THE COMPETITION                                  |    |
|--|----|
| SPONSORS AND SUPPORTERS OF THE 21 <sup>ST</sup> JHJMCC | 2  |
| OVERVIEW OF THE 21 <sup>ST</sup> EDITION               | 14 |
| WRITTEN ROUND  |    |
| REGIONAL ROUNDS  | 20 |
| EAST ASIA AND OCEANIA REGIONAL ROUND                   | 22 |
| ABOUT THE REGIONAL ROUND                               | 22 |
| AN ORGANISER'S PERSPECTIVE                             | 23 |
| RESULTS - WRITTEN SUBMISSIONS                          |    |
| RESULTS - TEAM SCORES                                  | 26 |
| PRELIMINARY ROUNDS                                     | 26 |
| SEMI-FINALS  | 27 |
| GRAND FINAL  | 27 |
| RESULTS - INDIVIDUAL SCORES                            | 28 |
| PRELIMINARY ROUNDS                                     | 28 |
| SEMI-FINALS  | 29 |
| GRAND FINAL  | 29 |
| WEST AND SOUTH ASIA REGIONAL ROUND                     | 30 |
| ABOUT THE REGIONAL ROUND                               | 30 |
| AN ORGANISER'S PERSPECTIVE                             | 32 |
| RESULTS - WRITTEN SUBMISSIONS                          | 34 |
| RESULTS - TEAM SCORES                                  | 35 |
| PRELIMINARY ROUNDS                                     | 35 |
| SEMI-FINALS  | 35 |
| GRAND FINAL  | 36 |
| RESULTS - INDIVIDUAL SCORES                            | 37 |
| PRELIMINARY ROUNDS                                     | 37 |
| SEMI-FINALS  | 39 |
| GRAND FINAL  | 39 |



## JOHNHJACKSONMOOT.ELSA.ORG

| AFRICAN REGIONAL ROUND                  | 40 |
|---|----|
| ABOUT THE REGIONAL ROUND                | 40 |
| THE ORGANISATION                        | 41 |
| RESULTS - WRITTEN SUBMISSIONS           | 42 |
| RESULTS - TEAM SCORES                   | 43 |
| PRELIMINARY ROUNDS                      | 43 |
| SEMI-FINALS                             | 43 |
| GRAND FINAL                             | 44 |
| RESULTS - INDIVIDUAL SCORES             | 45 |
| PRELIMINARY ROUNDS                      | 45 |
| SEMI-FINALS                             | 46 |
| GRAND FINAL                             | 47 |
| ALL-AMERICAN REGIONAL ROUND             | 48 |
| ABOUT THE REGIONAL ROUND                | 48 |
| AN ORGANISER'S PERSPECTIVE              | 49 |
| RESULTS - WRITTEN SUBMISSIONS           | 52 |
| RESULTS - TEAM SCORES                   | 52 |
| PRELIMINARY ROUNDS                      | 52 |
| SEMI-FINALS                             | 53 |
| GRAND FINAL                             | 53 |
| RESULTS - INDIVIDUAL SCORES             | 54 |
| PRELIMINARY ROUNDS                      | 54 |
| SEMI-FINALS                             | 54 |
| GRAND FINAL                             | 55 |
| FIRST EUROPEAN REGIONAL ROUND: SALZBURG | 56 |
| ABOUT THE REGIONAL ROUND                | 56 |
| AN ORGANISER'S PERSPECTIVE              | 57 |
| RESULTS - WRITTEN SUBMISSIONS           | 58 |
| RESULTS - TEAM SCORES                   | 58 |
| PRELIMINARY ROUNDS                      | 58 |
| SEMI-EINAI S                            | 50 |



## JOHNHJACKSONMOOT.ELSA.ORG

| GRAND FINAL                          | 59  |
|--------------------------------------|-----|
| RESULTS - INDIVIDUAL SCORES          | 60  |
| PRELIMINARY ROUNDS                   | 60  |
| SEMI-FINALS                          | 61  |
| GRAND FINAL                          | 61  |
| SECOND EUROPEAN REGIONAL ROUND: BRNO | 62  |
| ABOUT THE REGIONAL ROUND             | 62  |
| AN ORGANISER'S PERSPECTIVE           | 63  |
| RESULTS - WRITTEN SUBMISSIONS        | 65  |
| RESULTS - TEAM SCORES                | 65  |
| PELIMINARY ROUNDS                    | 65  |
| SEMI-FINALS                          | 66  |
| GRAND FINAL                          | 66  |
| RESULTS - INDIVIDUAL SCORES          | 67  |
| PELIMINARY ROUNDS                    | 67  |
| SEMI-FINALS                          | 68  |
| GRAND FINAL                          | 68  |
| FINAL ORAL ROUND                     | 69  |
| QUALIFICATION                        | 69  |
| THE FINAL ORAL ROUND                 | 71  |
| PANELLISTS                           | 74  |
| RESULTS - WRITTEN SUBMISSIONS        | 75  |
| RESULTS - TEAM SCORES                | 76  |
| PRELIMINARY ROUNDS                   | 76  |
| QUARTER-FINALS                       | 78  |
| SEMI-FINALS                          | 78  |
| GRAND FINAL                          | 79  |
| BEST TEAM'S PERSPECTIVE              | 80  |
| RUNNER-UP'S PERSPECTIVE              | 82  |
| RESULTS - INDIVIDUAL SCORES          | 85  |
| DRELIMINARY POLINIDO                 | 0.5 |





## JOHNHJACKSONMOOT.ELSA.ORG

| QUARTER-FINALS                               | 87                   |
|--|----------------------|
| VAN BAEL AND BELLIS AWARD                    | 87                   |
| SEMI-FINALS                                  | 88                   |
| GRAND FINAL                                  | 88                   |
| BEST ORALIST'S PERSPECTIVE                   | 90                   |
| ELSA INTERNAITONAL AND THE ORGANISING COMMIT | TEE91                |
| CONCLUDING REMARKS FROM THE HEAD OF THE ORG  | ANISING COMMITTEE 93 |





#### **ABOUT THE COMPETITION**

The John H. Jackson Moot Court Competition (JHJMCC) was founded in 2002 by European Law Students' Association (ELSA) with the help of the World Trade Organization. Previously called the ELSA Moot Court Competition, this competition focuses on the simulated hearing of the World Trade Organization dispute settlement system.

The John H. Jackson Moot Court Competition consists of three phases. First, the teams must deliver Written Submissions on the issued Case for both parties of the dispute – Complainant and Respondent. Secondly, the teams have to participate in one of six Regional Rounds organised all over the world and plead as a Complainant and Respondent in front of the Panel of experts and professionals of the area. Lastly, the 24 best teams from all the Regional Rounds qualify for the Final Oral Round, held in Geneva, Switzerland.

After having celebrated our 20<sup>th</sup> anniversary last year, what started as a European students' initiative, had now become a broadly international and critical element in training future trade lawyers. The John H. Jackson Moot Court Competition provides great opportunities for law students to develop their oral pleading skills as well as prepare them for an international career within the field of World Trade Organization Law. The John H. Jackson Moot Court Competition challenges students to strengthen their legal skills and gathers students from all around to learn on an international plane. It continues to contribute to the further education of future lawyers, helping ELSA achieve its vision and purpose.

Every year, the JHJMCC brings together students, young lawyers, academics, and professionals within the Trade Law field to foster an environment in which to raise awareness and learn about the WTO world and the dispute settlement system. Providing invaluable learning and networking experiences, participating in the John H. Jackson Moot Court Competition has truly become the first step to pursue a career international trade and within the World Trade Organization.



## SPONSORS AND SUPPORTERS OF THE 21<sup>ST</sup> JHJMCC

#### **TECHNICAL SUPPORTERS**

#### WORLD TRADE ORGANIZATION

The <u>WTO</u> is the only international organization dealing with the global rules of trade between nations. The goal of the WTO is to improve the welfare of the people of Member Countries by ensuring that trade flows as smoothly, predictably, and freely as possible. The WTO currently consists of 161 Member Nations. As the WTO was born out of negotiations amongst the former GATT Contracting Parties, everything the WTO Members do is a result of negotiations. Therefore, the WTO, as an intergovernmental institution, is a place where Member governments seek to negotiate trade problems. The John H. Jackson Moot Court Competition supports the WTO's enforcement of the international trade rules via the Dispute Settlement Understanding system.



#### **GENEVA GRADUATE INSTITUTE**

The <u>Geneva Graduate Institute</u> is a higher education institution and a pioneer in the exploration of global issues. Through our core missions – academic research, teaching, expertise, and forum activities – we produce and share knowledge on international relations, development issues, global challenges and governance.

Located in the heart of International Geneva, a centre of global governance, we build on scientific excellence to foster critical and creative thinking on the major challenges of our time. By engaging with international organisations, NGOs, governments and private sector actors, we participate in global discussions on the future of multilateralism and prepare a generation of engaged and responsible decision-makers for leadership in a radically uncertain world.



INSTITUT DE HAUTES ÉTUDES INTERNATIONALES ET DU DÉVELOPPEMENT GRADUATE INSTITUTE OF INTERNATIONAL AND DEVELOPMENT STUDIES





#### **PLATINUM PARTNER**

#### VAN BAEL AND BELLIS

<u>Van Bael & Bellis</u> is a leading independent law firm based in Brussels, with a second office in Geneva exclusively dedicated to WTO matters. With more than 70 lawyers coming from over 20 different countries, the firm is well known for its client-centred approach, commitment to excellence and extensive expertise in EU trade and customs law, free trade agreements and WTO law as well as public international law. The firm's other main practice area is national and EU competition law where it has consistently ranked among the top EU firms.

## VAN BAEL & BELLIS

#### **GOLD PARTNERS**

#### **AKIN**

Akin is a global law firm with more than 900 lawyers and advisors who pride themselves on dedication to their clients and their communities. With 19 offices worldwide including in Geneva and Washington, D.C., they are renowned for numerous market-leading practices; their strengths in complex transactions and restructurings, high-stakes litigation, and public policy and regulatory matters; and their unyielding pro bono commitment.

Their international dispute resolution and counselling team has experience before the World Trade Organization (WTO) under every WTO agreement and at every stage of the dispute process. They provide legal and policy advice, advocating before governments for clients navigating the global, regional and bilateral rules of commerce and investment. Their clients include sovereign governments to private equity firms, Fortune 500 manufacturing companies, technology firms and major trade associations.





#### **STEPTOE**

In more than 100 years of practice, <u>Steptoe</u> has earned an international reputation for vigorous representation of clients before governmental agencies, successful advocacy in litigation and arbitration, and creative and practical advice in structuring business transactions. Steptoe has more than 500 lawyers and other professional staff across offices in Beijing, Brussels, Chicago, Hong Kong, London, Los Angeles, New York, San Francisco, and Washington.

# Steptoe

#### **BAKER MCKENZIE**

<u>Baker McKenzie</u> has been voted the World's strongest law firm brand for 10 consecutive years and has 77 offices in 46 countries. As an original global law firm founded in 1949, their fluency in working across borders, issues and practices allows them to simplify legal complexity, foresee risks others may overlook and identify commercial opportunities that many miss. This makes them the advisers of choice to some of the world's leading multinational corporations.

Market disruption is an accepted reality for business, as new competition and technologies drive the pace of change faster than ever before. Baker McKenzie brings the right talent to every client issue, regardless of where the client is. We partner with our clients to deliver solutions in the world's largest economies as well as newly opening markets.

They are global citizens, industry savvy, diverse and have a thirst for innovation. Their strength is their ability to adopt a new type of thinking and use cutting-edge legal technologies to help clients overcome the challenges of competing in today's new world economic order.

# Baker McKenzie.



#### SILVER PARTNERS

#### **SIDLEY**

Sidley Austin LLP is a premier law firm with a practice highly attuned to the ever-changing international landscape. The firm has built a reputation for being an adviser for global business, with more than 2,000 lawyers in 20 offices worldwide. Sidley is committed to providing quality legal services wherever they are needed, including litigation, transactional and regulatory matters spanning virtually every area of law. The firm's lawyers have diverse legal backgrounds and are dedicated to teamwork, collaboration and superior client service. From their offices throughout North America, Europe and Asia, Sidley Austin LLP assists companies, governments and trade associations worldwide on transactional, regulatory, dispute settlement and policy matters. Success in today's global marketplace requires an understanding of the rules that govern every aspect of the international economy — from capital movements to trade in goods and services, to intellectual property and product standards. Their team of seasoned negotiators, deal-makers, litigators and policy advisers draws on extensive private sector and government experience to help companies and governments shape these rules and resolve disputes arising under them. As the United States and the European Union are the world's most important actors in international trade, Sidley has teams in Washington, D.C. and Brussels. Since the World Trade Organization (WTO) is the focal point for trade rules, they also have an office at the WTO headquarters in Geneva dedicated to ensuring that their clients are represented in international negotiations and WTO disputes. Their Washington, Brussels and Geneva offices work closely with colleagues in their Beijing, Shanghai, Hong Kong, and Singapore offices to provide comprehensive and practical guidance to clients on international trade matters.



#### SINGAPORE MANAGEMENT UNIVERSITY

Singapore, one of the world's most cosmopolitan cities, has emerged as Asia's legal and financial hub. As an integral part of the central business district where leading law firms and banks are located, Singapore Management University (SMU) is at the forefront of legal education.

The law programmes at SMU connect law with business, finance and new technologies to produce graduates adept at collaborating across different industries. In particular, the SMU Master of Laws (LL.M.) programme is specially designed for 21st century lawyers to expand their legal knowledge in classic and novel areas of the law, while simultaneously equipping them with the skills-sets essential to render on-point advice on cross-border transactions. Despite its short history, the programme is now ranked as one of Asia's top masters of law programmes in business law.



All modules are delivered in accordance with the SMU pedagogical strategy, with its emphasis on interactive seminar discussions and holistic assessment. In addition, our postgraduate candidates are able to participate in practice-oriented conferences held at the Yong Pung How School of Law, join study visits to leading law firms and MNCs based in Singapore and build networks with the business community.



#### **BRONZE PARTNERS**

#### LEE&KO

Following its establishment in 1977, <u>Lee & Ko</u> has steadily grown to become one of Korea's leading full-service law firms. This has been frequently confirmed by various foreign and Korean media institutions and law firm ranking institutions, which consistently place Lee & Ko at the highest level among law firms in all significant areas of measurement, including everything from professional legal capabilities to client satisfaction.

Lee & Ko's excellent reputation for trustworthiness and reliability has been built on a foundation of judiciously maintaining time-proven practices and giving priority to substance over appearance. While valuing innovation that brings genuine improvement, the firm continues to eschew attention-getting gimmicks and novelty. The firm pledge to continue on this path, based on a proud "Lee & Ko tradition" that emphasizes the essentials of an excellent law firm practice: specialization, professionalism and full consideration for each client's needs. Lee & Ko is committed to doing their utmost to at all times conduct themselves in the role of Korea's leading law firm in a socially responsible and positive way.





#### MAIN ACADEMIC SUPPORTER

#### GEORGETOWN UNIVERSITY LAW CENTER

Georgetown University Law Center is a global leader in legal education and the preeminent U.S. law school based in the nation's capital. A world-class faculty of celebrated theorists and leading legal practitioners offers students an unmatched breadth and depth of academic opportunities. Second to none in experiential education, the Law Center's numerous clinics are deeply woven into the Washington, D.C., landscape. More than 20 centres and institutes forge cutting-edge research and policy resources across fields including health, the environment, human rights, technology, national security and international economics. Georgetown Law equips students to succeed in a rapidly evolving legal environment and to make a profound difference in the world, guided by the school's motto, "Law is but the means, justice is the end."



## GEORGETOWN LAW

#### **ACADEMIC SUPPORTERS**

#### **EUROPEAN PUBLIC LAW ORGANIZATION**

The European Public Law Organization (EPLO) is an international organization dedicated to the creation and dissemination of knowledge in the area of Public Law *lato sensu* and Governance and the promotion of European values, for a better generation of lawyers and democratic institutions worldwide. To this date, it has developed, organized, promoted and supported close to 200 educational, researches, training, institution building and other activities and has provided assistance to democratic institutions in more than 70 countries. In order to accomplish its purposes, the EPLO promotes cooperation with other institutions, organizations and bodies, in particular organizations in the United Nations system. The EPLO runs the European Law and Governance School (ELGS) which provides undergraduate and graduate degrees.







#### WORLD TRADE INSTITUTE

The World Trade Institute (WTI) is a leading academic institution dedicated to teaching and research focused on international trade and investment regulation and economic globalisation and sustainability. Its aim is to shape public policy so that international economic governance yields tangible benefits for society. As a centre of excellence at the University of Bern with an international, interdisciplinary focus, the WTI explores the interconnections between the fields of law, economics and political science. Since 1999, its Master of International Economic Law (MILE) programme has been one of the world's leading programmes of advanced studies in the field of international trade regulation. In 2017, the WTI successfully launched a combined LL.M. and DAS programme, the TRAIL+. It targets students and professionals with a legal background who are interested in specialising in international economic law with cross-disciplinary study of the global economy and trade and investment agreements. The WTI's Winter and Summer Academies, as well as CAS and DAS programmes offer working professionals the opportunity to broaden their knowledge of issues related to international law and economics, without the long-term time commitment of traditional study programmes. Alumni of the WTI's various programmes work for international organisations, government ministries, academic institutions, global companies and internationally operating law firms.



#### **GENERAL SUPPORTERS**

#### **JUS MUNDI**

The <u>Jus Mundi</u> platform offers a comprehensive, multilingual, and user-friendly search engine for advanced academic research in international law. Jus Mundi covers over 3800 international treaties (BITs, FTAs, multilateral agreements) and over 30,000 international law, investor-state and commercial arbitration documents issued by ICSID, UNCITRAL, IUSCT, WTO, ICC, SCC, ICDR, ICJ, PCIJ, PCA, ITLOS, Mixed Claims Commissions and other institutions.

Jus Mundi offers several advanced linguistic features and more than a dozen filters to narrow down search criteria based on open or specific search strings, legal concepts relevant to the search, case type, decision type, type of legal document, decision-makers, dates, and more.





#### AFRICAN REGIONAL ROUND SPONSORS AND INDIVIDUAL DONORS

#### SIEL

The Society of International Economic Law (SIEL) is a membership organization aimed at academics and academically-minded practitioners and officials in the field of IEL, in all parts of the world. SIEL acts as an umbrella organization, fostering coordination, collaboration and debate between IEL scholars and practitioners and national or regional IEL organizations around the world. It will be academically focussed, genuinely global in its reach, and highly inclusive – not only in its membership but also in terms of the expertise and interests of participants. It will focus, at least in the short term, on making links between IEL academics from all parts of the globe, disseminating IEL research, and building an online library of publicly accessible material to facilitate the teaching and learning of IEL worldwide. SIEL aims to involve as many people as they can, particularly younger scholars and those from the developing world. Membership rates have been tailored to be accessible to all, regardless of their location and position.



#### **UNECA**

The <u>United Nations Economic Commission for Africa</u> (UNECA) promotes the economic and social development of its member states and fosters intra-regional integration and international cooperation for Africa's development. One of its key thematic areas is Regional Integration and Trade. The African Trade Policy Centre (ATPC) is a specialized unit within ECA and is the leading Africa-based centre of excellence and is a continental hub that provides and coordinates technical support for the development of trade policies in Africa, in particular the negotiation and implementation of a continental free trade area (CFTA) agreement and the Boosting Intra-African Trade initiative. ATPC works with stakeholders at all levels to enhance the implementation of sound national, regional and international trade strategies, policies and programmes. The Centre also conducts research to generate and disseminate knowledge on trade and provides policy advice, training and capacity-building based on the needs identified by its partners.





#### **AFREXIM BANK**

The Africa Export-Import Bank (Afreximbank) was established in Abuja, Nigeria in October, 1993 by African Governments, African private and institutional investors as well as non-African financial institutions and private investors for the purpose of financing, promoting and expanding intra-African and extra-African trade.

The Bank, headquartered in Cairo, the capital of the Arab Republic of Egypt, commenced operations on 30 September, 1994, following the signature of a Headquarters Agreement with the host Government in August, 1994. It has branch offices in Harare, Abuja and Abidjan and will open an East Africa branch office shortly.



#### **INDIVIDUAL DONORS**

We would also like to take the opportunity to thank all of our individual donors who helped ensure the quality of the organisation of the African Regional Round, for example Pascal Lamy, previous Director-General of the WTO, and Professor Gabrielle Marceau. To our other contributors, we express our heartfelt gratitude for your support.

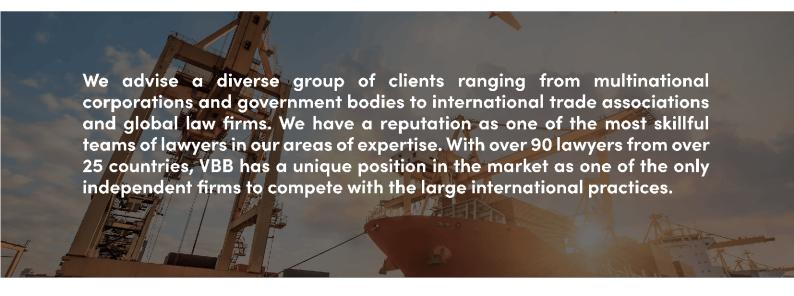
#### **BECOME A SPONSOR**

Becoming a Sponsor of the John H. Jackson Moot Court Competition means being virtually and directly present in the world's biggest Law Students and Young Lawyers Association. It means having the unique chance to support students, who are willing to invest time and effort to enhance their skills and to foster their understanding of today's globally interacting law industry. At the same time it is an outstanding opportunity to strengthen your own brand by being part of the biggest Moot Court Competition in the field of WTO Law. Write us an inquiry at johnhjackson@elsa.org for more information.



## VAN BAEL & BELLIS

A leading international law firm headquartered in Brussels with offices in London and Geneva



#### **OUR EXPERTISE**

EU & International Trade Law
EU & UK Competition Law

Regulatory

**Transactions** 

Commercial

#### **EU & INTERNATIONAL TRADE LAW**

- WTO
- Preferential Trade Agreements
- Anti-dumping, Anti-subsidy & Safeguards
- Customs
- Export & Investment Control
- Sanctions
- Foreign Investment Screening
- International Dispute Resolution & Arbitration

We are the leading international trade law practice in Europe. With an office in Geneva dedicated to WTO matters, our global WTO practice advises governments and business associations on trade negotiations and WTO dispute settlement proceedings. VBB has handled more WTO dispute settlement cases than any other EU law firm and has acted as lead counsel in many landmark cases. We also advise on international trade policy and the trade impact of environmental, governance and national security measures adopted by the EU.

Our team of trade lawyers, the largest in Brussels, has acted on over 450 EU anti-dumping, anti-subsidy and safeguard cases. We handle all stages of the proceedings before the European Commission as well as litigation before the European Courts. Our firm also assists clients in trade investigations initiated by non-EU countries.

Our international trade practice also includes specialised advice on customs, export controls, sanctions and investment controls. Our assistance extends to classification and origin disputes before the Member States' customs authorities and their national courts, the European Commission's Customs Code Committee, OLAF, the Court of Justice of the EU, the WCO and the WTO.

We are proud to be the Platinum Sponsor of ELSA's John H. Jackson Moot Court Competition and to play a part in the professional development of the next generation of leading WTO lawyers.



www.vbb.com SCAN FOR MORE

## Steptoe

# Global Footprint. International Perspective.

We're proud to help develop the next generation of leaders in international trade law.

With one of the most acclaimed international trade teams in the world, Steptoe's focus on international trade policy and disputes has established us as a leading trade practice. We proudly serve clients from our offices around the world.



Renato Antonini Partner | Brussels



Christophe Bondy
Partner | London



**Amy Lentz**Partner | Washington



**Eva Monard**Partner | Brussels



**Matthew Yeo**Partner | Washington

Vastly experienc in complex WTO disputes"

Chambers USA, Band International Trade

ATTORNEY ADVERTISING

www.steptoe.com



# Delivering results today and investing in the future

Advocacy, before courts, government agencies and organizations such as the WTO, is the cornerstone of Akin's market-leading international trade practice.

We are proud to support the law students honing those skills by participating in the **John H. Jackson Moot Court Competition**.

**13** Offices with international trade lawyers

28
Professionals with WTO dispute resolution and counseling experience

80+
International trade professionals

**85+**WTO disputes in which we have been involved

Named International Trade Practice Group of the Year **2** years in a row – *Law360*, 2021-2022 US students

UK students



### **OVERVIEW OF THE 21ST EDITION**

During the academic year of 2022/2023, ELSA organised the 21<sup>st</sup> edition of the John H. Jackson Moot Court Competition (JHJMCC or Competition). This was the first time since the start of the Covid-19 Pandemic that the JHJMCC was fully organised in person. The Competition was launched on the 3<sup>rd</sup> of October 2022 with the publication of this year's case, written by Pramiti Parwani, entitled *Versania – Seizure of Vaccines in Transit from Arion*.

Teams consisting of 2 to 4 members representing a university or faculty could register until the 12<sup>th</sup> of December. In total, we had 102 registrations. This was really happy news, as it meant that we were again welcoming teams in the numbers we had seen before the pandemic. After registering, each team has the opportunity to send in clarification questions to the Case Author about the Case. With all the information at hand, the first stage that the teams have to complete is to submit their Written Submissions (WS). Each team has to submit two: one on behalf of the Complainant and one on behalf of the Respondent. The submissions are then scored by experts within the field and the WS scores are then used during the following stages of the Competition.

For the second stage of the Competition, the teams competed in one of six Regional Rounds all over the world. We had the honour of welcoming the teams in Singapore, India, Ghana, Mexico, Austria, and Czech Republic between the months of March and April. During these Regional Rounds, the teams had the chance to represent the Complainant and Respondent respectively, to present their case orally. The best 4 teams then continued in the Semi-Finals and, subsequently, the two best teams from the Semi-Finals competed in the Final. Each Regional Round then declared a Winner for their region.

The 24 best teams from the Regional Rounds then went head-to-head against each other in Geneva for the Final Oral Round, hosted by the Geneva Graduate Institute and the World Trade Organization. The Grand Final of the Final Oral Round took place in Room W at the World Trade Organization which was followed by an aperitif and the Awards Ceremony. In the evening, the teams, coaches, partners, and organisers gathered at Hotel Beau Rivage for a Closing Dinner, to celebrate how far they had all come.





#### WRITTEN ROUND

Submitting Written Submissions is the first out of three stage of the Competition. In order to be eligible to compete in the further stages – Regional Rounds and the Final Oral Round – registered teams need to draft two Written Submissions each, one on behalf of the Complainant and one on behalf of the Respondent. For the 21<sup>st</sup> edition, 79 out of 102 registered teams submitted their Written Submissions.

The Written Submissions were scored on the following criteria:

#### Analysis of Legal Issues (30 points)

- On the application of Article 41.1 TRIPS (5 points)
- On the application of Article 51 and 52 TRIPS (6 points)
- On the application of Article V GATT (6 points)
- On the application of Article XX GATT (4 points)
- Preliminary Arguments (6 points)
- Violation of paragraph 3(c) of the MC12 Decision (3 points)

#### Argumentation & Writing Style (20 points)

- Structure, organisation, and weighing of arguments (5 points)
- Creativity of argumentation (5 points)
- Clarity and tone of written expression (5 points)
- Correct use of legal terminology, grammar, spelling, and citation (5 points)

Each team could receive a maximum of 50 points for each Written Submission. After receiving the scores of both Written Submissions, these were averaged and used in the Preliminary Rounds of each Regional Round.

Two independent trade law experts assessed the quality of submissions. We would like to take the opportunity to thank the people who dedicated their time and expertise to read and grade this year's submissions: Miguel Willamizar, Mateo Diego, Ozlem Canbeldek, Mariya-Khrystyna Koziy, Luciani Sheldon, Shreyansh Singh, Sergei Tymma, Rishabha Meena, Mariela de Amstalden, Harsh Gursahani, Neada Mullalli, Geraldo Vidigal, Leonila Guglya, Jerry Shalmont, Slava Opeida, Urvi Tembey, Resian Nashipai, Daniela Gomez Altamirano, Emilio Arteaga, Tatia Nikvashvili, Thomas WK Wong, Erik Kvarchiya, Iveta Alexovicova, Mattijs Kempynck, Dmytro Galagan, Marco Fernandes Garcia, Rambod Behboodi, Mariia Shulha, Srikant Parthasarathy, Ridhish Rajvanshi, Adrian Vazquez, Audrey Husni, Bianca Ortiz, Markus Wagner, Claudia Castillo Comabella, James Lockett, David Gantz, Tetiana Tanchyn, Wan Mohd Asnur bin Wan Jantan, Yuka Fukunaga, Akhil Raina, Deena Bajrai, Vladimir Talanov, Nataliia Kozachuk, Ying-Jun Lin, Chen Yu, Jere Kahaki, Anna Gladshtein, Sandeep Ravikumar, Mary Elizabeth Chelliah, Yannick Trudel, Alejandro



Jaramillo, Akawat Laowonsiri, Anastasia Smirnova, Ruxton McClure, María Pereyra, and Horacio A. López Portillo Jaso.

Thank you to each and every one of you for taking some time out of your busy schedules to help by reading and scoring the submissions of the teams. I hope that the reading was both interesting and entertaining.

You can find the scores of the Written Submissions on the next page.



Below you will find the scores for the Written Submissions:

| Team | Co         | mplainant |        | Ro         | espondent |        | Final Total |
|------|------------|-----------|--------|------------|-----------|--------|-------------|
| No.  | Panelist 1 | Penalties | Total  | Panelist 2 | Penalties | Total  | Score       |
| 1    | 36.20      | 0.5       | 35.700 | 46.00      | 0.500     | 45.500 | 81.200      |
| 2    | 31.50      | 0         | 31.500 | 26.00      | 0.000     | 26.000 | 57.500      |
| 3    | 31.00      | 1.5       | 29.500 | 32.00      | 1.500     | 30.500 | 60.000      |
| 4    |            |           |        |            |           |        |             |
| 5    | 14.00      | 2         | 12.000 | 18.50      | 2.000     | 16.500 | 28.500      |
| 6    | 18.50      | 0.5       | 18.000 | 20.00      | 0.500     | 19.500 | 37.500      |
| 7    | 26.00      | 0         | 26.000 | 20.00      | 0.500     | 19.500 | 45.500      |
| 8    | 29.00      | 1         | 28.000 | 37.00      | 0.500     | 36.500 | 64.500      |
| 9    | 34.00      | 0.5       | 33.500 | 29.00      | 1.000     | 28.000 | 61.500      |
| 10   | 30.00      | 0.5       | 29.500 | 16.20      | 0.500     | 15.700 | 45.200      |
| 11   | 41.00      | 1.5       | 39.500 | 37.80      | 1.000     | 36.800 | 76.300      |
| 12   |            |           |        |            |           |        |             |
| 13   | 38.00      | 0.5       | 37.500 | 46.00      | 0.500     | 45.500 | 83.000      |
| 14   | 9.50       | 7.5       | 2.000  | 11.00      | 0.500     | 10.500 | 12.500      |
| 15   | 44.00      | 1         | 43.000 | 47.00      | 0.500     | 46.500 | 89.500      |
| 16   | 38.00      | 1         | 37.000 | 45.00      | 1.500     | 43.500 | 80.500      |
| 17   | 38.00      | 1         | 37.000 | 42.00      | 1.000     | 41.000 | 78.000      |
| 18   | 28.00      | 2         | 26.000 | 31.00      | 2.500     | 28.500 | 54.500      |
| 19   | 23.75      | 0         | 23.750 | 37.00      | 0.500     | 36.500 | 60.250      |
| 20   | 7.25       | 5.5       | 1.750  | 21.00      | 5.500     | 15.500 | 17.250      |
| 21   | 41.50      | 1         | 40.500 | 41.00      | 1.000     | 40.000 | 80.500      |
| 22   | 44.00      | 1         | 43.000 | 40.50      | 0.000     | 40.500 | 83.500      |
| 23   | 36.00      | 0.5       | 35.500 | 22.00      | 0.500     | 21.500 | 57.000      |
| 24   | 42.00      | 0         | 42.000 | 38.00      | 0.000     | 38.000 | 80.000      |
| 25   | 26.00      | 0         | 26.000 | 30.00      | 0.000     | 30.000 | 56.000      |
| 26   | 41.00      | 0         | 41.000 | 44.00      | 0.000     | 44.000 | 85.000      |
| 27   |            |           |        |            |           |        |             |
| 28   | 30.00      | 1         | 29.000 | 36.00      | 1.000     | 35.000 | 64.000      |
| 29   | 40.50      | 0         | 40.500 | 41.00      | 0.500     | 40.500 | 81.000      |
| 30   | 39.00      | 3         | 36.000 | 32.00      | 4.000     | 28.000 | 64.000      |

The scores continue on the next page.



| 31 | 33.00 | 0.5 | 32.500 | 41.00 | 0.500 | 40.500 | 73.000 |
|----|-------|-----|--------|-------|-------|--------|--------|
| 32 | 30.00 | 0.5 | 29.500 | 40.50 | 0.500 | 40.000 | 69.500 |
| 33 | 35.00 | 1   | 34.000 | 47.00 | 0.500 | 46.500 | 80.500 |
| 34 | 38.00 | 2.5 | 35.500 | 26.00 | 2.000 | 24.000 | 59.500 |
| 35 | 28.00 | 0.5 | 27.500 | 46.00 | 0.500 | 45.500 | 73.000 |
| 36 | 21.00 | 0.5 | 20.500 | 32.00 | 0.500 | 31.500 | 52.000 |
| 37 | 26.20 | 1.5 | 24.700 | 25.00 | 1.500 | 23.500 | 48.200 |
| 38 | 42.00 | 0   | 42.000 | 35.00 | 0.500 | 34.500 | 76.500 |
| 39 | 31.00 | 0.5 | 30.500 | 24.00 | 0.000 | 24.000 | 54.500 |
| 40 | 33.00 | 2.5 | 30.500 | 28.00 | 2.500 | 25.500 | 56.000 |
| 41 | 21.00 | 2.5 | 18.500 | 20.50 | 2.500 | 18.000 | 36.500 |
| 42 | 41.00 | 1.5 | 39.500 | 31.50 | 1.000 | 30.500 | 70.000 |
| 43 | 13.00 | 2   | 11.000 | 20.00 | 2.000 | 18.000 | 29.000 |
| 44 | 28.50 | 2   | 26.500 | 35.00 | 2.500 | 32.500 | 59.000 |
| 45 | 30.00 | 0.5 | 29.500 | 42.00 | 1.000 | 41.000 | 70.500 |
| 46 | 32.00 | 2.5 | 29.500 | 28.00 | 1.000 | 27.000 | 56.500 |
| 47 | 10.00 | 0.5 | 9.500  | 24.00 | 0.500 | 23.500 | 33.000 |
| 48 |       |     |        |       |       |        |        |
| 49 | 15.00 | 0.5 | 14.500 | 28.00 | 0.500 | 27.500 | 42.000 |
| 50 | 29.00 | 0   | 29.000 | 24.00 | 0.500 | 23.500 | 52.500 |
| 51 | 27.00 | 3   | 24.000 | 18.00 | 2.500 | 15.500 | 39.500 |
| 52 |       |     |        |       |       |        |        |
| 53 | 40.50 | 0.5 | 40.000 | 32.00 | 0.500 | 31.500 | 71.500 |
| 54 | 40.00 | 0.5 | 39.500 | 26.50 | 0.500 | 26.000 | 65.500 |
| 55 | 16.50 | 1.5 | 15.000 | 38.00 | 2.000 | 36.000 | 51.000 |
| 56 | 36.00 | 0.5 | 35.500 | 41.00 | 0.500 | 40.500 | 76.000 |
| 57 |       |     |        |       |       |        |        |
| 58 |       |     |        |       |       |        |        |
| 59 | 30.00 | 2   | 28.000 | 31.50 | 2.000 | 29.500 | 57.500 |
| 60 | 34.00 | 0   | 34.000 | 35.00 | 0.000 | 35.000 | 69.000 |
| 61 |       |     |        |       |       |        |        |
| 62 | 22.00 | 3.5 | 18.500 | 29.00 | 2.500 | 26.500 | 45.000 |
| 63 | 44.00 | 1   | 43.000 | 35.00 | 0.500 | 34.500 | 77.500 |
| 64 | 41.00 | 1.5 | 39.500 | 26.00 | 1.500 | 24.500 | 64.000 |
| 65 |       |     |        |       |       |        |        |
| 66 |       |     |        |       |       |        |        |
| 67 |       |     |        |       |       |        |        |
| 68 | 35.00 | 0.5 | 34.500 | 35.00 | 0.5   | 34.500 | 69.000 |
| 69 | 22.00 | 2   | 20.000 | 36.50 | 2     | 34.500 | 54.500 |
| 70 | 15.50 | 3.5 | 12.000 | 27.00 | 3     | 24.000 | 36.000 |

The scores continue on the next page.



| 71  | 17.00 | 0.5 | 16.500 | 21.00 | 1   | 20.000 | 36.500 |
|-----|-------|-----|--------|-------|-----|--------|--------|
| 72  | 39.00 | 6.5 | 32.500 | 41.00 | 5.5 | 35.500 | 68.000 |
| 73  |       |     |        |       |     |        |        |
| 74  | 33.00 | 2   | 31.000 | 30.00 | 2   | 28.000 | 59.000 |
| 75  | 21.00 | 0   | 21.000 | 26.00 | 0.5 | 25.500 | 46.500 |
| 76  | 38.00 | 0.5 | 37.500 | 34.50 | 0.5 | 34.000 | 71.500 |
| 77  | 36.00 | 0   | 36.000 | 37.00 | 0.5 | 36.500 | 72.500 |
| 78  | 31.90 | 1   | 30.900 | 38.00 | 1   | 37.000 | 67.900 |
| 79  | 32.85 | 0   | 32.850 | 12.50 | 0.5 | 12.000 | 44.850 |
| 80  |       |     |        |       |     |        |        |
| 81  | 30.00 | 0.5 | 29.500 | 29.00 | 0.5 | 28.500 | 58.000 |
| 82  |       |     |        |       |     |        |        |
| 83  | 38.00 | 0   | 38.000 | 30.50 | 0   | 30.500 | 68.500 |
| 84  |       |     |        |       |     |        |        |
| 85  | 34.00 | 1   | 33.000 | 41.00 | 1   | 40.000 | 73.000 |
| 86  |       |     |        |       |     |        |        |
| 87  | 28.50 | 4.5 | 24.000 | 23.00 | 0.5 | 22.500 | 46.500 |
| 88  |       |     |        |       |     |        |        |
| 89  | 33.00 | 1   | 32.000 | 38.00 | 1.5 | 36.500 | 68.500 |
| 90  | 28.50 | 0   | 28.500 | 31.00 | 0   | 31.000 | 59.500 |
| 91  | 35.00 | 4.5 | 30.500 | 45.00 | 3   | 42.000 | 72.500 |
| 92  | 37.00 | 2.5 | 34.500 | 14.00 | 2   | 12.000 | 46.500 |
| 93  |       |     |        |       |     |        |        |
| 94  | 10.50 | 4   | 6.500  | 16.00 | 1.5 | 14.500 | 21.000 |
| 95  |       |     |        |       |     |        |        |
| 96  |       |     |        |       |     |        |        |
| 97  |       |     |        |       |     |        |        |
| 98  |       |     |        |       |     |        |        |
| 99  | 23.00 | 4   | 19.000 | 42.00 | 4   | 38.000 | 57.000 |
| 100 | 26.00 | 1   | 25.000 | 13.00 | 2   | 11.000 | 36.000 |
| 101 |       |     |        |       |     |        |        |
| 102 | 14.50 | 4   | 10.500 | 39.00 | 5   | 34.000 | 44.500 |

Awards were presented at each Regional Round for the Best Written Submissions of that individual Regional Round, as well as during the Final Oral Round (see scores on p.73). Find out more about who was awarded these prizes under each Regional Round section, and under the section for the Final Oral Round.



#### **REGIONAL ROUNDS**

Participation in the Regional Rounds is the second stage of the Competition following the Written Submissions. This year, we had the privilege of welcoming the participants to Regional Rounds in a physical format again after the pandemic.

Out of the 79 teams that submitted their Written Submissions, 70 teams participated in one of six Regional Rounds. The Regional Rounds were hosted by the following hosts at the mentioned locations:

- East Asia and Oceania Regional Round: Singapore, hosted by Singapore Management University and ALSA Singapore.
- West and South Asia Regional Round: Kolkata, India, hosted by West Bengal National University of Juridical Sciences Moot Court Society.
- African Regional Round: Accra, Ghana, hosted by the University of Professional Studies, Accra, Law School.
- **All-American Regional Round**: Puerto Vallarta, Mexico, hosted by Centro Universitario de la Costa, Universidad de Guadalajara Puerto Vallarta, Mexico.
- First European Regional Round: Salzburg, Austria, hosted by ELSA Salzburg.
- Second European Regional Round: Brno, Czech Republic, hosted by ELSA Brno.

The Regional Rounds consisted of Preliminary Rounds, Semi-Finals, the Grand Final, and of course social elements such as Sponsors' events and ceremonies. We would like to take this opportunity to thank all of our Regional Round Organisers and hosts for taking on the challenge of hosting a Regional Round and for doing so successfully.



During the Regional Rounds, the Team's Oral Pleadings (OP) are scored on the following criteria.:

#### Legal Analysis

- Poor (0-6)
- Fair (7-12)
- Good (13-19)
- Very Good (20-24)
- Excellent (25-30)

#### Argumentation and Style

- Poor (0-4)
- Fair (5-8)
- Good (9-12)
- Very Good (13-16)
- Excellent (17-20)

The teams' scores are the average scoring of the panellists present during that round. The score is then combined with their WS score to determine their overall score (OP 60 % and WS 40 %) for the Preliminary Rounds and the Semi-Final. The Grand Final score was based only on the OP score. You may find the scores from each Regional Round under the "Results" section for the Regional Rounds.



#### EAST ASIA AND OCEANIA REGIONAL ROUND

#### ABOUT THE REGIONAL ROUND

The first Regional Round of the 21<sup>st</sup> John H. Jackson Moot Court Competition was organised by Singapore Management University and ALSA Singapore from the 25<sup>th</sup> of February to the 1<sup>st</sup> of March 2023, in Singapore. A special thanks goes to Nicole Chan, Maria Santhosh, Felicia Leong Lee Jiayi, Reube Ang, Quek Lin Yuan, Clarice Lee Lee Kern, Goh Xian Ming Law Ming Yuan, Danielle Annissa, and Faye-Anne Ho for the organisation of the Regional Round.

From 6 countries, a total of 11 teams from the following universities participated in this Regional Round:

- **Team 1:** Singapore Management University (Singapore)
- Team 7: National Taiwan University (Chinese Taipei (Taiwan))
- **Team 13:** National University of Singapore (Singapore)
- **Team 19:** Tsinghua University (China)
- **Team 38:** University of International Business and Economics (China)
- **Team 53:** Ateneo de Manila University (Philippines)
- Team 54: Huazhong University of Science and Technology Law School (China)
- **Team 56:** Peking University School of Transnational Law (China)
- **Team 70:** University of the South Pacific (Vanuatu)
- **Team 85:** University of the Philippines (Philippines)
- **Team 89:** Foreign Trade University (Vietnam).

The East Asia and Oceania Regional Round was supported by 24 Panellists and we wish to take the opportunity to thank them for their time and contributions to the Regional Rounds. They are: Yueming Yan, Daniel Ari Baker, Ian Mah, Nathaniel Lai, Chen Yu, Heng Wang, Charalampos Giannakopoulos, Shloka Vidyasagar, Mary Elizabeth Cheliah, Isabelle van Damme, Ben Czapnik, Ying-Jun Lin, Helen Huang, Jaemin Lee, Bryan Mercurio, Nicolas Jansen Calamita, Irvin Ho Jia Xian, Hyo-young Lee, Deepak Raju, Pem Tshering, Andrew Mitchell, Pasha Hsieh, Sungjin Kang, and Chia Huai Yan.





#### AN ORGANISER'S PERSPECTIVE

ALSA Singapore, in collaboration with the SMU Yong Pung How School of Law, had the honour of organising and hosting the East Asia and Oceania Regional Round of the 21st John H. Jackson Moot Court Competition. To kick off the event, we held an opening ceremony and dinner to welcome all regional round participants. We had welcome speeches from our sponsors, the Director of Moots at SMU, as well as the ELSA Vice-President in charge of Competitions. Participants received welcome bags, containing gifts from ALSA Singapore and our regional round sponsor, Dentons Rodyk & Davidson LLP. Overall, we welcomed 11 teams - 4 from China, 2 from Singapore, 2 from the Philippines, 1 from Taiwan, 1 from Vietnam, and 1 from Vanuatu.



On the 26th and 27th of February, each team competed in two preliminary rounds each, with panels of three judges. The top four teams then advanced to the Semi-Finals on 28th of February, and completed their oral pleadings before panels of four judges.

In between rounds, the SMU YPHSL also organised a networking lunch where participants were given the opportunity to interact with panellists, sponsors, and fellow competitors.





To end off the oral pleadings, the Grand Final Round was held at the SMU David Marshall Moot Court, with a panel of 5 judges - Ms Isabelle van Damme, Mr Deepak Raju, Mr Chia Huai Yuan, Ms Helen Huang, and Mr Daniel Baker. The Grand Final was open to the public for viewing.



At the closing ceremony, we had multiple prominent speakers, including the Dean of SMU YPHSL Professor Lee Pey Woan, the incoming Dean of University British Columbia Law School Professor Ngai Pindell, and Director of the WTO IP division Mr Antony Taubman. Professor Pasha Hsieh also chaired a career panel, where participants had the chance to learn and ask about career opportunities in trade and international law.

Finally, at the award ceremony, prizes were awarded to Team 1 (Champion, Best Written Submission – Respondent, Best Speaker for the Semi-Final and Grand Final – Neela Alagusundaram), **Team 13** (First Runner-Up, Best Written Submission - Respondent and Overall, and Best Speaker for the Preliminary Rounds - Nicole Teo), **Team 85** (Second Runner-Up) and **Team 38** (Best Written Submission - Complainant).



After three days straight of tough competition, we ended the Regional Round with an afternoon of rest and relaxation at the National Museum of Singapore. Entry fees to the museum were sponsored by ALSA Singapore.

We hope that all participants and panellists enjoyed their time at the East Asia & Oceania Regional Round. ALSA Singapore and the SMU Yong Pung How School of Law are grateful for this opportunity, and we would also like to thank the team at ELSA for their guidance and support.



Written by Nicole Chan, Head of Organising Committee, Vice President of the Asian Law Students' Association Singapore

#### **RESULTS - WRITTEN SUBMISSIONS**

| Team | Co         | mplainant |        | R          | Final Total |        |        |
|------|------------|-----------|--------|------------|-------------|--------|--------|
| No.  | Panelist 1 | Penalties | Total  | Panelist 2 | Penalties   | Total  | Score  |
| 1    | 36.20      | 0.5       | 35.700 | 46.00      | 0.500       | 45.500 | 81.200 |
| 7    | 26.00      | 0         | 26.000 | 20.00      | 0.500       | 19.500 | 45.500 |
| 13   | 38.00      | 0.5       | 37.500 | 46.00      | 0.500       | 45.500 | 83.000 |
| 19   | 23.75      | 0         | 23.750 | 37.00      | 0.500       | 36.500 | 60.250 |
| 38   | 42.00      | 0         | 42.000 | 35.00      | 0.500       | 34.500 | 76.500 |
| 53   | 40.50      | 0.5       | 40.000 | 32.00      | 0.500       | 31.500 | 71.500 |
| 54   | 40.00      | 0.5       | 39.500 | 26.50      | 0.500       | 26.000 | 65.500 |
| 56   | 36.00      | 0.5       | 35.500 | 41.00      | 0.500       | 40.500 | 76.000 |
| 70   | 15.50      | 3.5       | 12.000 | 27.00      | 3           | 24.000 | 36.000 |
| 85   | 34.00      | 1         | 33.000 | 41.00      | 1           | 40.000 | 73.000 |
| 89   | 33.00      | 1         | 32.000 | 38.00      | 1.5         | 36.500 | 68.500 |

Based on their scores, Team 38 from University of International Business and Economics (China) was awarded the prize for Best Complainant Written Submission (the Gabrielle Marceau Award), Team 13 from the National University of Singapore (Singapore) and Team 1 from Singapore Management University were awarded the prize for Best Respondent Written Submission (the Valerie Hughes Award), and the prize for Best Overall Written Submission.

#### **RESULTS - TEAM SCORES**

#### PRELIMINARY ROUNDS

The teams got to plead twice, once on behalf of the Complainant and once for the Respondent. Their score from the Oral Pleadings (60%) are then combined with their Written Submission score (40%) to give them an overall average score. The teams qualifying for the Semi-Finals are marked in green in the table below.

|          |       | Comp  | lainant |       | Respondent |       |       |       |       | ws     |         |        |       |
|----------|-------|-------|---------|-------|------------|-------|-------|-------|-------|--------|---------|--------|-------|
| Team No. | P1    | P2    | Р3      | Total | P1         | P2    | Р3    | Total | OP    | OP 0.6 | average | WS 0.4 | Total |
| 1        | 44.00 | 44.00 | 35.00   | 41.00 | 42.00      | 41.00 | 42.00 | 41.67 | 41.33 | 24.80  | 40.60   | 16.24  | 41.04 |
| 7        | 39.00 | 44.00 | 32.00   | 38.33 | 34.00      | 30.00 | 33.00 | 32.33 | 35.33 | 21.20  | 22.75   | 9.10   | 30.30 |
| 13       | 40.00 | 44.00 | 45.00   | 43.00 | 35.00      | 30.00 | 32.00 | 32.33 | 37.67 | 22.60  | 41.50   | 16.60  | 39.20 |
| 19       | 40.00 | 38.00 | 44.00   | 40.67 | 38.00      | 37.00 | 24.00 | 33.00 | 36.83 | 22.10  | 30.13   | 12.05  | 34.15 |
| 38       | 36.00 | 39.00 | 43.00   | 39.33 | 30.00      | 29.00 | 30.00 | 29.67 | 34.50 | 20.70  | 38.25   | 15.30  | 36.00 |
| 53       | 35.00 | 35.00 | 37.00   | 35.67 | 38.00      | 42.00 | 43.00 | 41.00 | 38.33 | 23.00  | 35.75   | 14.30  | 37.30 |
| 54       | 37.00 | 32.00 | 35.00   | 34.67 | 40.00      | 38.00 | 30.00 | 36.00 | 35.33 | 21.20  | 32.75   | 13.10  | 34.30 |
| 56       | 26.00 | 29.00 | 28.00   | 27.67 | 40.00      | 33.00 | 37.00 | 36.67 | 32.17 | 19.30  | 38.50   | 15.40  | 34.70 |
| 70       | 30.00 | 27.00 | 25.00   | 27.33 | 10.00      | 9.00  | 23.00 | 14.00 | 20.67 | 12.40  | 18.00   | 7.20   | 19.60 |
| 85       | 46.00 | 45.00 | 41.00   | 44.00 | 41.00      | 39.00 | 39.00 | 39.67 | 41.83 | 25.10  | 36.50   | 14.60  | 39.70 |
| 89       | 20.00 | 20.00 | 20.00   | 20.00 | 35.00      | 44.00 | 39.00 | 39.33 | 29.67 | 17.80  | 36.50   | 14.60  | 32.40 |

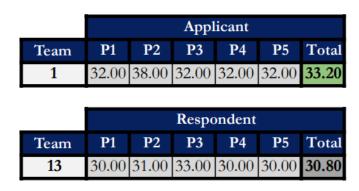
#### **SEMI-FINALS**

Teams qualifying for the Grand Final of the Regional Round are marked in green in the table below.

|                    | Complainant |       |       |       |    |        | Respondent |        |       |       |    |       |       |       |
|--------------------|-------------|-------|-------|-------|----|--------|------------|--------|-------|-------|----|-------|-------|-------|
| Team               | P1          | P2    | P3    | P4    | P5 | Total  | P1         | P2     | P3    | P4    | P5 | Tota  | WS    | Total |
| Semi Final Round 1 |             |       |       |       |    |        |            |        |       |       |    |       |       |       |
| 53                 | 32.00       | 31.00 | 36.00 | 35.00 |    | 33.50  |            |        |       |       |    |       | 35.75 | 34.40 |
| 1                  |             |       |       |       |    |        | 42.00      | 42.00  | 44.00 | 43.00 |    | 42.75 | 40.60 | 41.89 |
|                    |             |       |       |       |    | Semi I | inal R     | ound 2 |       |       |    |       |       |       |
| 13                 | 43.00       | 42.00 | 42.00 | 42.00 |    | 42.25  |            |        |       |       |    |       | 41.50 | 41.95 |
| 85                 |             |       |       |       |    |        | 41.00      | 40.00  | 40.00 | 40.00 |    | 32.20 | 35.75 | 33.62 |

Due to a last minute cancellation, the Semi-Finals were judged by a Panel of 4.

#### **GRAND FINAL**



Based on the scores, Team 1 from the Singapore Management University (Singapore) was declared the Winner of the East Asia and Oceania Regional Round, and Team 13 from the National University of Singapore (Singapore) was declared the Runner-Up.



#### **RESULTS - INDIVIDUAL SCORES**

#### PRELIMINARY ROUNDS

Only team members who pleaded as both Complainant and Respondent had the chance to compete for the Best Orator of the Regional Rounds. Individual scores in the table below:

| Team |                             |       | Comp  | lainant |       |       | Respo | ondent |       | Best   |
|------|-----------------------------|-------|-------|---------|-------|-------|-------|--------|-------|--------|
| No.  | Team Members                | P1    | P2    | P3      | Total | P1    | P2    | Р3     | Total | Orator |
| 1    | Slevian Chua                | 44.00 | 40.00 | 34.00   | 39.33 | 42.00 | 40.00 | 40.00  | 40.67 | 40.00  |
| 1    | Neela Alagushnadaram        | 46.00 | 45.00 | 31.00   | 40.67 | 44.00 | 43.00 | 39.00  | 42.00 | 41.33  |
| 1    | Justin Lai                  | 44.00 | 43.00 | 28.00   | 38.33 | 40.00 | 39.00 | 39.00  | 39.33 | 38.83  |
| 7    | Wang Yu-Hsin                | 41.00 | 46.00 | 37.00   | 41.33 | 36.00 | 29.00 | 24.00  | 29.67 | 35.50  |
| 7    | Huang Chih-Chi              |       |       |         |       | 30.00 | 28.00 | 21.00  | 26.33 |        |
| 7    | Liu Hong-Chih               | 37.00 | 47.00 | 32.00   | 38.67 | 34.00 | 34.00 | 22.00  | 30.00 | 34.33  |
| 7    | Jasper Chen                 | 36.00 | 43.00 | 32.00   | 37.00 |       |       |        |       |        |
| 13   | Nicole Teo                  | 43.00 | 42.00 | 44.00   | 43.00 | 46.00 | 34.00 | 41.00  | 40.33 | 41.67  |
| 13   | Sean Gregory Xuan Wei Rappa | 38.00 | 40.00 | 45.00   | 41.00 | 33.00 | 19.00 | 28.00  | 26.67 | 33.83  |
| 19   | Songline Liu                | 43.00 | 42.00 | 40.00   | 41.67 | 38.00 | 40.00 | 31.00  | 36.33 | 39.00  |
| 19   | Kun Wang                    | 37.00 | 37.00 | 32.00   | 35.33 | 37.00 | 36.00 | 27.00  | 33.33 | 34.33  |
| 19   | Yuyang Zhao                 | 42.00 | 40.00 | 40.00   | 40.67 | 40.00 | 41.00 | 31.00  | 37.33 | 39.00  |
| 38   | Zeyi Lin                    | 35.00 | 39.00 | 43.00   | 39.00 | 31.00 | 29.00 | 32.00  | 30.67 | 34.83  |
| 38   | Huiwen Nie                  | 33.00 | 40.00 | 43.00   | 38.67 | 29.00 | 28.00 | 27.00  | 28.00 | 33.33  |
| 38   | Pinyi Lin                   | 35.00 | 37.00 | 38.00   | 36.67 | 30.00 | 28.00 | 30.00  | 29.33 | 33.00  |
| 53   | Julian Alozo Marques        |       |       |         |       | 38.00 | 40.00 | 45.00  | 41.00 |        |
| 53   | Aleana Cecilia P. Bantolo   | 36.00 | 34.00 | 39.00   | 36.33 | 36.00 | 40.00 | 41.00  | 39.00 | 37.67  |
| 53   | Anthony Garcia Capuyan jr.  | 34.00 | 34.00 | 32.00   | 33.33 |       |       |        |       |        |
| 53   | Juan Carlo C. Cabero        | 36.00 | 35.00 | 39.00   | 36.67 | 40.00 | 40.00 | 43.00  | 41.00 | 38.83  |
| 54   | Siyi Wu                     | 30.00 | 34.00 | 32.00   | 32,00 | 35.00 | 37.00 | 30.00  | 34.00 | 33.00  |
| 54   | Linyi Chen                  | 33.00 | 35.00 | 37.00   | 35.00 | 40.00 | 39.00 | 31.00  | 36.67 | 35.83  |
| 56   | Anhua Li                    | 26.00 | 23.00 | 27.00   | 25.33 | 42.00 | 36.00 | 40.00  | 39.33 | 32.33  |
| 56   | Yiyu Wang                   | 28.00 | 30.00 | 27.00   | 28.33 | 38.00 | 34.00 | 30.00  | 34.00 | 31.17  |
| 56   | Yilan Dai                   | 26.00 | 22.00 | 24.00   | 24.00 | 38.00 | 35.00 | 35.00  | 36.00 | 30.00  |
| 70   | Hesreen Raed                | 36.00 | 28.00 | 26.00   | 30.00 | 11.00 | 9.00  | 24.00  | 14.67 | 22.33  |
| 70   | Jonathan Boe                | 30.00 | 26.00 | _       | 27.00 |       | 7100  |        |       |        |
| 70   | Paul Tarikwisi              | 32.00 | 27.00 | 25.00   | 28.00 | 8.00  | 9.00  | 23.00  | 13.33 | 20.67  |
| 70   | Margaret Tuivaitupu         |       |       |         |       | 10.00 | 9.00  | 23.00  | 14.00 |        |
| 85   | Maxine Mikaela Capili       | 46.00 | 48.00 | 45.00   | 46.33 |       |       |        |       | İ      |
| 85   | Caleb Catalan               | 42.00 | 44.00 | 35.00   | 40.33 | 40.00 | 37.00 | 36.00  | 37.67 | 39.00  |
| 85   | Jet Ryan Nicolas            | 45.00 | 41.00 | 34.00   | 40.00 | 40.00 | 39.00 | 38.00  | 39.00 | 39.50  |
| 85   | Samantha PaulineVillanueva  |       |       |         |       | 42.00 | 40.00 | 40.00  | 40.67 |        |
| 89   | Dinh Quynh Trang            | 21.00 | 18.00 | 21.00   | 20.00 | 36.00 | 44.00 | 42.00  | 40.67 | 30.33  |
| 89   | Vu Bao Anh                  | 19.00 | 16.00 | 19.00   | 18.00 | 33.00 | 42.00 | 40.00  | 38.33 | 28.17  |
| 89   | Hoang Nguyen Hieu Nhi       | 21.00 | 16.00 | 21.00   | 19.33 | 34.00 | 38.00 | 40.00  | 37.33 | 28.33  |

Based on their scores, Nicole Teo from Team 13 from the National University of Singapore (Singapore) was awarded the prize for Best Orator of the Preliminary Rounds.

#### **SEMI-FINALS**

Semi-Finals only let teams plead on behalf of one party (Complainant or Respondent). Therefore, all the team members pleading during the Semi-Finals were eligible for the Best Orator of the Semi-Finals award.

| Team Members               | Semi-Final 1         |   |   |   |  |  |  |  |  |
|----------------------------|----------------------|---|---|---|--|--|--|--|--|
| Team Members               | P1                   | P2  | P3  | P4  | Score  |  |  |  |  |
| Aleana Cecilia P. Bantolo  | 35.00                | 35.00   | 42.00   | 36.00   | 37.00  |  |  |  |  |
| Juan Carlo C. Cabero       | 33.00                | 31.00   | 38.00   | 37.00   | 34.75  |  |  |  |  |
| Anthony Garcia Capuyan jr. | 31.00                | 31.00   | 41.00   | 38.00   | 35.25  |  |  |  |  |
|                            | Juan Carlo C. Cabero | Aleana Cecilia P. Bantolo 35.00<br>Juan Carlo C. Cabero 33.00 | Team Members         P1         P2           Aleana Cecilia P. Bantolo         35.00         35.00           Juan Carlo C. Cabero         33.00         31.00 | P1         P2         P3           Aleana Cecilia P. Bantolo         35.00         35.00         42.00           Juan Carlo C. Cabero         33.00         31.00         38.00 | P1         P2         P3         P4           Aleana Cecilia P. Bantolo         35.00         35.00         42.00         36.00           Juan Carlo C. Cabero         33.00         31.00         38.00         37.00 |  |  |  |  |

| 1 | Neela Alagusundaram | 43.00 | 43.00 | 48.00 | 44.00 | 44.50 |
|---|---------------------|-------|-------|-------|-------|-------|
| 1 | Slevin Chua         | 37.00 | 38.00 | 42.00 | 42.00 | 39.75 |
| 1 | Justin Lai          | 40.00 | 37.00 | 43.00 | 42.00 | 40.50 |

| Team<br>No. | Team Members          |       | Semi-Final 2 |       |       |       |  |  |  |
|-------------|-----------------------|-------|--------------|-------|-------|-------|--|--|--|
|             |                       | P1    | P2           | P3    | P4    | Score |  |  |  |
| 85          | Maxine Mikaela Capili | 46.00 | 39.00        | 36.00 | 42.00 | 40.75 |  |  |  |
| 85          | Caleb Catalan         | 31.00 | 39.00        | 39.00 | 45.00 | 38.50 |  |  |  |
| 85          | Jet Ryan Nicolas      | 31.00 | 36.00        | 36.00 | 38.00 | 35.25 |  |  |  |

| 13 | Nicole Teo | 41.00 | 42.00 | 39.00 | 45.00 | 41.75 |
|----|------------|-------|-------|-------|-------|-------|
| 13 | Sean Rappa | 42.00 | 39.00 | 38.00 | 46.00 | 41.25 |

Based on the Scores, Neela Alagusundaram from Team 1 from Singapore Management University (Singapore) was awarded the prize for Best Oralist of the Semi-Finals.

#### **GRAND FINAL**

Similar to the Semi-Finals, all the team members pleading during the Grand Final were eligible for the Best Orator of the Grand Final award.

| Team | Team Members        | P1    | P2    | P3    | P4    | P5    | Total |
|------|---------------------|-------|-------|-------|-------|-------|-------|
| 1    | Neela Alagusundaram | 33.00 | 40.00 | 33.00 | 33.00 | 32.00 | 34.20 |
| 1    | Selvin Chua         | 32.00 | 34.00 | 30.00 | 29.00 | 28.00 | 30.60 |
| 1    | Justin Lai          | 32.00 | 33.00 | 30.00 | 31.00 | 28.00 | 30.80 |

| 13 | Nicole Teo | 31.00 | 42.00 | 34.00 | 31.00 | 30.00 | 33.60 |
|----|------------|-------|-------|-------|-------|-------|-------|
| 13 | Sean Rappa | 30.00 | 40.00 | 30.00 | 29.00 | 28.00 | 31.40 |

Based on the scores, Neela Alagusundaram from Team 1 from Singapore Management University (Singapore) was awarded the prize for Best Oralist of the Grand Final of the East Asia and Oceania Regional Round.





## WEST AND SOUTH ASIA REGIONAL ROUND

#### ABOUT THE REGIONAL ROUND

The second Regional Round of the 21<sup>st</sup> John H. Jackson Moot Court Competition was organised by the West Bengal National University of Juridical Sciences and its Moot Court Society, between the 3<sup>rd</sup> and 7<sup>th</sup> of March 2023, in Kolkata, India. From 3 countries, a total of 21 teams from the following universities participated in this Regional Round:

- Team 6: Government Law College, Mumbai (India)
- **Team 10:** Ramaiah College of Law (India)
- Team 11: Gujarat National Law University, Gandhinagar (Faculty Dr. Girish R.) (India)
- Team 15: West Bengal National University of Juridical Sciences (India)
- **Team 31:** National Law School of India University, Bangalore; Faculty Prof. Govindraj G. Hegde, Chair of Ministry of Commerce Chair on International Trade Law (India)
- Team 32: Institute of Law, Nirma University (India)
- Team 33: National Law University Delhi (India)
- Team 35: Lloyd Law College (CCS University) Prof. (Dr.) Mohd. Salim (India)
- Team 39: Sri Lanka Law College (Sri Lanka)
- Team 40: University of Colombo (Sri Lanka)
- **Team 41:** Royal Institute of Colombo (Sri Lanka)
- Team 42: Tamil Nadu National Law University (India)
- Team 49: Maharashtra National Law University Mumbai (India)
- **Team 51:** Tashkent State University of Law, International Law and Comparative Legislation (Uzbekistan)
- Team 59: Symbiosis Law School, Pune- Prof. Virendra Singh Thakur (India)
- Team 63: National Law University Jodhpur and Rohan Cherian Thomas (India)
- Team 68: Jindal Global University (India)
- Team 75: CHRIST (Deemed to be University) Bangalore (India)
- Team 76: Rajiv Gandhi National University of Law | Dr. Geetika Walia (India)
- Team 83: National Law Institute University, Bhopal, Madhya Pradesh (India)
- Team 90: Hidayatullah National Law University (India).





The round was supported by 34 Panellists, and we would like to thank them for their support of the organisation of this Regional Round: Aarushi Mittal, Aishwariya Vaidyanathan, Amit Randev, Arnav Bose, Arnav Sharma, Ashita Jain, Dr. Sandeepa Bhat, Dr. Santanu Mujherjee, Dr. Srikant Parthasarathy, Dr. James J. Nedumpara, Kanchan Yadav, Lakshmi Swathi, Achyuth, Arnav Sharma, Jamshed Ahmad Sidddiqui, Ridhish Rajvanshi, Rishabha Meena, Amandeep Kaur Bajwa, Imjot Kaur, Krishna Bhattacharya, Ronjini Ray, Shana Sharma, Smriti Bhaskar, Natalie Carlson, Prabash Ranjan, Pranav Narang, Rishi Raj Mukherjee, Shreya Dahiya, Suhail Nathani, Swetketu Das, Tamal Mandal, Vaidehi Balvally, Vani Kaushik, and VG Hegde.



# AN ORGANISER'S PERSPECTIVE

Namaskar. My name is Varun Garg and I was the Head and Director of the Organizing Committee for the West and South Asia Regional Rounds.

On March 3, 2023 ELSA and NUJS Moot Court Society were delighted to welcome students from all across South and West Asia for the Regional Round of the 21<sup>st</sup> John H Jackson Moot Court Competition. Representing their nations, twenty-one teams hailing from India, Sri Lanka, and Uzbekistan converged on the campus of the University to display their legal skills and prowess over the course of three intense days. This historic event marked the first time that the competition has taken place in India, and NUJS was honoured to be entrusted with its organization.

The first day of the event started with a magnificent opening ceremony and a grandeur-filled Kolkata tour. In collaboration with the West Bengal Transport Corporation, we organized a special city tour that included a ferry ride to view the historic Howrah Bridge over the Ganges River and a visit to the tram museum. Our sincere appreciation goes to Mr. Rajanvir Singh Kapur for facilitating the tour.



Following an engaging opening ceremony and city tour, the preliminary rounds of the competition commenced on the second day and continued through to the third day, during which each team presented their arguments with the aim of advancing to the emerging semi-finals. Each team ensured to put forward their best legal front as they vied for a chance to advance through the progressive stages of the competition. The exceptional brilliance and the undefeatable legal acumen of the various teams participating was testamentary to the fact that the judges faced difficulty as they made the choices of the teams going forward.

From the twenty-one teams facing each other in the prelims, the teams representing the Lloyd Law College, Jindal Global Law School, National Law Institute University and our NUJS University team made the cut to the semis. To cool-off from the intense rounds of the past two days, a social event was organized at Kolkata's renowned Five Mad Man Club, for the participants where they got a chance to interact with each other.



The next day marked the Semi Finals and the Grand Final round. Following rigorous rounds of questioning from the esteemed panel of judges, two teams, namely NLIU, Bhopal and NUJS, Kolkata emerged victorious and progressed to the finals. The teams engaged in a closely contested battle, vying for the ultimate prize, in front of a distinguished panel of judges comprising Ms. Natalie Carlson (Legal Analyst, World Trade Organization), Dr. Srikant Parthasarathy (Trade Law Practitioner), Mr. James J. Nedumpara (Head of Centre for Trade and Investment Law), Mr. Amit Randev (Practitioner SBA Consultant), Dr. VG Hegde (Professor Trade Law, Jawaharlal National University), and Dr. Santanu Mukherjee (World Trade Institute alumnus and Practitioner), who posed challenging inquiries testing the application of law and facts. The competition ended with a cultural event showcasing Indian dance and music after the sponsors' fair.

In the organization of the event, we would firstly like to thank the European Law Students' Association and our sponsors Centre for Trade and Investment Law (Gold and Knowledge Partner), India Pharmaceutical Alliance (Silver Partner), and LiveLaw (Media Partner). It was because of the immense cooperation and resources they provided that the smooth flow of the event was ensured.

We also express our appreciation to the members of the Moot Court Society and the Organizing Committee for their hard work and dedication throughout the competition. While this was the first collaboration between NUJS and ELSA for the organization of regional rounds, we look forward to continuing this relationship for many more years to come.



Written by Varun Garg, Convenor of NUJS Moot Court Society 2022-23, Head of Organising Committee of South and West Asia Regional Rounds

# **RESULTS - WRITTEN SUBMISSIONS**

| Team | Co         | mplainant |        | R          | espondent |        | Final Total |
|------|------------|-----------|--------|------------|-----------|--------|-------------|
| No.  | Panelist 1 | Penalties | Total  | Panelist 2 | Penalties | Total  | Score       |
| 6    | 18.50      | 0.5       | 18.000 | 20.00      | 0.500     | 19.500 | 37.500      |
| 10   | 30.00      | 0.5       | 29.500 | 16.20      | 0.500     | 15.700 | 45.200      |
| 11   | 41.00      | 1.5       | 39.500 | 37.80      | 1.000     | 36.800 | 76.300      |
| 15   | 44.00      | 1         | 43.000 | 47.00      | 0.500     | 46.500 | 89.500      |
| 31   | 33.00      | 0.5       | 32.500 | 41.00      | 0.500     | 40.500 | 73.000      |
| 32   | 30.00      | 0.5       | 29.500 | 40.50      | 0.500     | 40.000 | 69.500      |
| 33   | 35.00      | 1         | 34.000 | 47.00      | 0.500     | 46.500 | 80.500      |
| 35   | 28.00      | 0.5       | 27.500 | 46.00      | 0.500     | 45.500 | 73.000      |
| 39   | 31.00      | 0.5       | 30.500 | 24.00      | 0.000     | 24.000 | 54.500      |
| 40   | 33.00      | 2.5       | 30.500 | 28.00      | 2.500     | 25.500 | 56.000      |
| 41   | 21.00      | 2.5       | 18.500 | 20.50      | 2.500     | 18.000 | 36.500      |
| 42   | 41.00      | 1.5       | 39.500 | 31.50      | 1.000     | 30.500 | 70.000      |
| 49   | 15.00      | 0.5       | 14.500 | 28.00      | 0.500     | 27.500 | 42.000      |
| 50   | 29.00      | 0         | 29.000 | 24.00      | 0.500     | 23.500 | 52.500      |
| 51   | 27.00      | 3         | 24.000 | 18.00      | 2.500     | 15.500 | 39.500      |
| 63   | 44.00      | 1         | 43.000 | 35.00      | 0.500     | 34.500 | 77.500      |
| 68   | 35.00      | 0.5       | 34.500 | 35.00      | 0.5       | 34.500 | 69.000      |
| 75   | 21.00      | 0         | 21.000 | 26.00      | 0.5       | 25.500 | 46.500      |
| 76   | 38.00      | 0.5       | 37.500 | 34.50      | 0.5       | 34.000 | 71.500      |
| 83   | 38.00      | 0         | 38.000 | 30.50      | 0         | 30.500 | 68.500      |
| 90   | 28.50      | 0         | 28.500 | 31.00      | 0         | 31.000 | 59.500      |

Based on their scores, Team 63 from National Law University Jodhpur and Rohan Cherian Thomas (India) was awarded the prize for Best Complainant Written Submission (the Gabrielle Marceau Award), Team 15 from West Bengal National University of Juridical Sciences (India) was awarded the prize for Best Respondent Written Submission (the Valerie Hughes Award) and the prize for Best Overall Written Submission.

<sup>\*</sup> Team 15 and Team 33 had the same score for the Respondent Written Submission. Therefore, we looked at the penalties to look for a winner. As they had the same amount of Penalties, the award was given to Team 15 as they had the highest score out of the Legal Analysis part of the WS.

# **RESULTS - TEAM SCORES**

### PRELIMINARY ROUNDS

The teams got to plead twice, once on behalf of the Complainant and once for the Respondent. Their score from the Oral Pleadings (60%) are then combined with their Written Submission score (40%) to give them an overall average score. The teams qualifying for the Semi-Finals are marked in green in the table below.

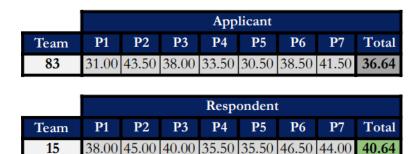
|          |       | Compl | lainant |       |       | Respo | ndent |       |       |        | ws      |        |       |
|----------|-------|-------|---------|-------|-------|-------|-------|-------|-------|--------|---------|--------|-------|
| Team No. | P1    | P2    | P3      | Total | P1    | P2    | P3    | Total | OP    | OP 0.6 | average | WS 0.4 | Total |
| 6        | 28.67 | 26.00 | 23.33   | 26.00 | 21.00 | 29.67 | 30.33 | 27.00 | 26.50 | 15.90  | 18.75   | 7.50   | 23.40 |
| 10       | 29.30 | 32.00 | 39.00   | 33.43 | 30.67 | 20.00 | 29.67 | 26.78 | 30.11 | 18.06  | 22.60   | 9.04   | 27.10 |
| 11       | 38.50 | 30.00 | 34.00   | 34.17 | 35.50 | 38.50 | 37.00 | 37.00 | 35.58 | 21.35  | 38.15   | 15.26  | 36.61 |
| 15       | 35.00 | 37.00 | 37.50   | 36.50 | 41.50 | 42.50 | 39.00 | 41.00 | 38.75 | 23.25  | 44.75   | 17.90  | 41.15 |
| 31       | 46.30 | 45.50 | 41.00   | 44.27 | 29.33 | 24.33 | 32.33 | 28.67 | 36.47 | 21.88  | 36.50   | 14.60  | 36.48 |
| 32       | 23.00 | 25.00 | 24.25   | 24.08 | 28.00 | 23.50 | 23.00 | 24.83 | 24.46 | 14.68  | 34.75   | 13.90  | 28.58 |
| 33       | 37.00 | 36.00 | 36.00   | 36.33 | 37.50 | 33.50 | 38.50 | 36.50 | 36.42 | 21.85  | 40.25   | 16.10  | 37.95 |
| 35       | 40.33 | 41.33 | 39.67   | 40.44 | 33.00 | 34.33 | 39.33 | 35.55 | 38.00 | 22.80  | 36.45   | 14.58  | 37.38 |
| 39       | 42.50 | 43.00 | 40.50   | 42.00 | 29.00 | 26.00 | 24.50 | 26.50 | 34.25 | 20.55  | 27.25   | 10.90  | 31.45 |
| 40       | 28.33 | 31.00 | 32.33   | 30.56 | 20.67 | 32.00 | 28.00 | 26.89 | 28.72 | 17.23  | 28.00   | 11.20  | 28.43 |
| 41       | 28.50 | 28.00 | 28.00   | 28.17 | 28.00 | 26.50 | 27.50 | 27.33 | 27.75 | 16.65  | 18.25   | 7.30   | 23.95 |
| 42       | 29.00 | 16.33 | 31.33   | 25.56 | 37.33 | 38.33 | 36.33 | 37.33 | 31.44 | 18.87  | 35.00   | 14.00  | 32.87 |
| 49       | 19.00 | 17.00 | 15.00   | 17.00 | 35.00 | 35.00 | 35.00 | 35.00 | 26.00 | 15.60  | 21.00   | 8.40   | 24.00 |
| 51       | 21.33 | 21.33 | 21.67   | 21.44 | 39.67 | 43.67 | 42.00 | 41.78 | 31.61 | 18.97  | 20.75   | 8.30   | 27.27 |
| 59       | 29.00 | 23.50 | 31.00   | 27.83 | 30.00 | 38.00 | 29.50 | 32.50 | 30.17 | 18.10  | 28.75   | 11.50  | 29.60 |
| 63       | 34.67 | 39.33 | 39.00   | 37.67 | 29.00 | 26.68 | 37.33 | 31.00 | 34.34 | 20.60  | 38.75   | 15.50  | 36.10 |
| 68       | 40.50 | 41.00 | 35.50   | 39.00 | 45.50 | 46.00 | 40.50 | 44.00 | 41.50 | 24.90  | 34.50   | 13.80  | 38.70 |
| 75       | 31.33 | 37.33 | 28.00   | 32.22 | 19.50 | 18.50 | 19.50 | 19.17 | 25.69 | 15.42  | 23.25   | 9.30   | 24.72 |
| 76       | 27.33 | 25.67 | 26.67   | 26.56 | 18.00 | 15.00 | 13.67 | 15.56 | 21.06 | 12.63  | 35.75   | 14.30  | 26.93 |
| 83       | 47.50 | 47.00 | 46.00   | 46.83 | 41.00 | 38.00 | 39.50 | 39.50 | 43.17 | 25.90  | 34.25   | 13.70  | 39.60 |
| 90       | 23.00 | 32.50 | 28.50   | 28.00 | 43.00 | 38.00 | 37.00 | 39.33 | 33.67 | 20.20  | 29.75   | 11.90  | 32.10 |

# **SEMI-FINALS**

Teams qualifying for the Grand Final of the Regional Round are marked in green in the table below.

|      |       |       | Comp  | lainan | t     |        |         |        | Res   | sponde | ent   |       |       |       |
|------|-------|-------|-------|--------|-------|--------|---------|--------|-------|--------|-------|-------|-------|-------|
| Team | P1    | P2    | P3    | P4     | P5    | Total  | P1      | P2     | P3    | P4     | P5    | Tota  | WS    | Total |
|      |       |       |       |        |       | Semi I | Final R | ound 1 |       |        |       |       |       |       |
| 33   | 31.00 | 29.50 | 29.00 | 37.50  | 32.00 | 31.80  |         |        |       |        |       |       | 40.25 | 35.18 |
| 15   |       |       |       |        |       |        | 37.00   | 43.00  | 41.50 | 40.00  | 40.00 | 40.30 | 44.75 | 42.08 |
|      |       |       |       |        |       | Semi I | inal R  | ound 2 |       |        |       |       |       |       |
| 68   | 35.00 | 31.00 | 41.00 | 37.00  | 34.50 | 35.70  |         |        |       |        |       |       | 34.50 | 35.22 |
| 83   |       |       |       |        |       |        | 35.50   | 34.50  | 37.00 | 43.00  | 33.00 | 36.60 | 34.25 | 35.66 |

### **GRAND FINAL**



Based on the scores, Team 15 from the West Bengal National University of Juridical Sciences (India) was declared the Winner of the West and South Asia Regional Round, and Team 83 from National Law Institute University, Bhopal, Madhya Pradesh (India) was declared the Runner-Up.



# **RESULTS - INDIVIDUAL SCORES**

# PRELIMINARY ROUNDS

Only team members who pleaded as both Complainant and Respondent had the chance to compete for the Best Orator of the Regional Rounds. Individual scores in the table below:

| Team |                         |       | Comp  | ainant |       |       | Respo | ondent |       | Best   |
|------|-------------------------|-------|-------|--------|-------|-------|-------|--------|-------|--------|
| No.  | Team Members            | P1    | P2    | P3     | Total | P1    | P2    | P3     | Total | Orator |
| 6    | Niharika Gupta          | 23.00 | 19.00 | 22.00  | 21.33 | 38.00 | 38.00 | 25.00  | 33.67 | 27.50  |
| 6    | Himangi Raswant         | 33.00 | 31.00 | 24.50  | 29.50 | 28.00 | 23.00 | 20.00  | 23.67 | 26.58  |
| 6    | Manann Bhoota           | 30.00 | 28.00 | 25.00  | 27.67 | 25.00 | 28.00 | 18.00  | 23.67 | 25.67  |
| 10   | R Deeksha               | 38.00 | 42.00 | 48.00  | 42.67 | 33.00 | 25.00 | 35.00  | 31.00 | 36.83  |
| 10   | Shiladitya Mishra       | 15.00 | 22.00 | 22.00  | 19.67 | 28.00 | 16.00 | 27.00  | 23.67 | 21,67  |
| 10   | Sneha Verma             | 35.00 | 32.00 | 41.00  | 36.00 | 31.00 | 19.00 | 27.00  | 25.67 | 30.83  |
| 11   | Saikishan Rathore       | 38.50 | 27.00 | 34.00  | 33.17 | 43.00 | 49.00 | 49.00  | 47.00 | 40.08  |
| 11   | Zoya Zahed              | 38.50 | 33.00 | 34.00  | 35.17 | 28.00 | 30.00 | 25.00  | 27.67 | 31.42  |
| 15   | Akash Nath              | 36.00 | 38.00 | 40.00  | 38.00 | 42.00 | 43.00 | 44.00  | 43.00 | 40.50  |
| 15   | Nimesh Singh            | 34.00 | 36.00 | 35.00  | 35.00 | 36.00 | 42.00 | 39.00  | 39.00 | 37.00  |
| 31   | Siddhant Pengoriya      | 48.00 | 47.50 | 40.00  | 45.17 | 32.00 | 29.00 | 35.00  | 32.00 | 38.58  |
| 31   | Abhiram Nitin           | 46.00 | 47.00 | 42.00  | 45.00 | 32.00 | 24.00 | 31.00  | 29.00 | 37.00  |
| 31   | Vedant Gupta            | 45.00 | 42.00 | 43.00  | 43.33 | 33.00 | 20.00 | 22.00  | 25.00 | 34.17  |
| 32   | Tashi Saraf             | 26.00 | 25.00 | 28.00  | 26.33 | 31.00 | 33.00 | 36.00  | 33.33 | 29.83  |
| 32   | Utkarsh Dewan           | 20.00 | 25.00 | 20.50  | 21.83 | 15.00 | 14.00 | 20.00  | 16.33 | 19.08  |
| 33   | Abhishek Tripathi       | 41.00 | 41.00 | 40.00  | 40.67 | 41.00 | 41.00 | 42.00  | 41.33 | 41.00  |
| 33   | Shereya Singh           | 33.00 | 31.00 | 32.00  | 32.00 | 34.00 | 26.00 | 35.00  | 31.67 | 31.83  |
| 35   | Manya Gupta             | 47.00 | 47.00 | 43.00  | 45.67 | 39.00 | 34.00 | 34.00  | 35.67 | 40.67  |
| 35   | Suyansh Singh           | 41.00 | 42.00 | 42.00  | 41.67 | 42.00 | 35.00 | 33.00  | 36.67 | 39.17  |
| 35   | Dhaval Sheth            | 33.00 | 35.00 | 36.00  | 34.67 | 37.00 | 34.00 | 32.00  | 34.33 | 34.50  |
| 39   | Ramith Siriwardana      | 46.00 | 46.00 | 44.00  | 45.33 | 27.00 | 34.00 | 38.00  | 33.00 | 39.17  |
| 39   | Pramitha Thejaka Perera | 39.00 | 40.00 | 37.00  | 38.67 | 22.00 | 18.00 | 20.00  | 20.00 | 29.33  |
| 40   | Sabeeha Mariyam         | 28.00 | 31.00 | 31.00  | 30.00 | 14.00 | 30.00 | 26.00  | 23.33 | 26.67  |
| 40   | Kawya Mallawaarcachchi  | 28.00 | 32.00 | 32.00  | 30.67 | 11.00 | 27.00 | 25.00  | 21.00 | 25.83  |
| 40   | Janindu Balalle         |       |       |        |       | 37.00 | 39.00 | 33.00  | 36.33 |        |
| 40   | Nimuthu Siriwardana     | 29.00 | 30.00 | 34.00  | 31.00 |       |       |        |       |        |
| 41   | Subeektcha Sivakumar    | 27.00 | 27.00 | 26.00  | 26.67 | 32.00 | 31.00 | 34.00  | 26.67 | 26.67  |
| 41   | Sapumal Dissanayake     | 30.00 | 29.00 | 30.00  | 29.67 | 33.00 | 22.00 | 22.00  | 29.67 | 29.67  |
| 42   | Meghaa G.               | 32.00 | 17.00 | 31.00  | 26.67 | 42.00 | 42.00 | 41.00  | 41.67 | 34.17  |
| 42   | Srinidhi R.             | 28.00 | 15.00 | 30.00  | 24.33 | 34.00 | 36.00 | 34.00  | 34.67 |        |
| 42   | Rajeta Shuklaa          |       |       |        |       | 36.00 | 37.00 | 34.00  | 35.67 | 17.83  |
| 42   | JS Kaushalya            | 27.00 | 17.00 | 33.00  | 25.67 |       |       |        |       |        |

| Team |                     |       | Compl | ainant |       |       | Respo | ondent |       | Best   |
|------|---------------------|-------|-------|--------|-------|-------|-------|--------|-------|--------|
| No.  | Team Members        | P1    | P2    | Р3     | Total | P1    | P2    | Р3     | Total | Orator |
| 49   | Akshat Juyal        | 21.00 | 20.00 | 21.00  | 20.67 | 36.00 | 36.00 | 37.00  | 36.33 | 28.50  |
| 49   | Kunal Chaudhary     | 17.00 | 16.00 | 16.00  | 16.33 | 34.00 | 34.00 | 33.00  | 33.67 | 25.00  |
| 51   | Miraliev Javokhir   | 12.00 | 22.00 | 13.00  | 15.67 | 46.00 | 49.50 | 48.00  | 47.83 | 31.75  |
| 51   | Abdullaev Oybeik    | 18.00 | 18.00 | 17.00  | 17.67 | 36.00 | 43.50 | 40.00  | 39.83 |        |
| 51   | Omonov Shavkat      |       |       |        |       | 37.00 | 38.00 | 38.00  | 37.67 | 18.83  |
| 51   | Rakhmonova Charos   | 24.00 | 24.00 | 25.00  | 24.33 |       |       |        |       |        |
| 59   | Shreyans Parakh     | 34.00 | 27.00 | 37.00  | 32.67 | 42.00 | 34.00 | 19.00  | 31.67 | 32.17  |
| 59   | Aradhya Bindal      | 24.00 | 20.00 | 25.00  | 23.00 | 18.00 | 42.00 | 40.00  | 33.33 | 28.17  |
| 63   | Vidushu Singh       | 35.00 | 44.00 | 42.00  | 40.33 | 36.00 | 45.00 | 31.00  | 37.33 | 38.83  |
| 63   | Dhruv Singh Garcha  | 34.00 | 36.00 | 36.00  | 35.33 | 36.50 | 38.00 | 27.00  | 33.83 | 34.58  |
| 63   | Krishna Ravishankar | 35.00 | 38.00 | 39.00  | 37.33 | 19.50 | 29.00 | 22.00  | 23.50 | 30.42  |
| 68   | Nehaol Sri LV       | 44.00 | 44.00 | 38.00  | 42.00 | 38.00 | 45.00 | 45.00  | 42,67 | 42.33  |
| 68   | Vidush Sinha        |       |       |        |       | 43.00 | 47.00 | 46.00  | 45.33 |        |
| 68   | Varun Maheshwari    | 37.00 | 38.00 | 33.00  | 36.00 |       |       |        |       |        |
| 75   | Tinashree Chowdary  | 35.00 | 40.00 | 32.00  | 35.67 | 15.00 | 13.00 | 13.00  | 13.67 | 24.67  |
| 75   | Harita Nair         | 32.00 | 37.00 | 27.00  | 32.00 | 14.00 | 13.00 | 15.00  | 14.00 | 23.00  |
| 75   | Mohini Radha        | 27.00 | 35.00 | 25.00  | 29.00 | 10.00 | 11.00 | 11.00  | 10.67 | 19.83  |
| 76   | Madhvi Wadhawan     | 38.00 | 39.00 | 36.00  | 37.67 | 15.00 | 17.00 | 19.00  | 17.00 | 27.33  |
| 76   | Aarushi Srivastava  | 22.00 | 20.00 | 21.00  | 21.00 | 14.00 | 16.00 | 17.00  | 15.67 | 18.33  |
| 76   | Sneha Singh         | 22.00 | 20.00 | 23.00  | 21.67 | 12.00 | 12.00 | 18.00  | 14.00 | 17.83  |
| 83   | Gungun Anand        | 48.00 | 47.00 | 46.00  | 47.00 | 42.00 | 43.00 | 42.00  | 42,33 | 44.67  |
| 83   | Kumkum Suneja       | 47.00 | 47.00 | 46.00  | 46.67 | 40.00 | 35.00 | 37.00  | 37.33 | 42.00  |
| 90   | L Anisha            | 30.00 | 39.00 | 35.00  | 34.67 | 44.00 | 38.00 | 40.00  | 40.67 | 37.67  |
| 90   | Dhruvi Agarwal      | 16.00 | 26.00 | 22.00  | 21.33 | 42.00 | 38.00 | 34.00  | 38.00 | 29.67  |

Based on the scores, Gungun Anand from Team 83 from National Law Institute University, Bhopal, Madhya Pradesh (India) was awarded the prize for Best Oralist of the Preliminary Rounds.

#### **SEMI-FINALS**

Semi-Finals only let teams plead on behalf of one party (Complainant or Respondent). Therefore, all the team members pleading during the Semi-Finals were eligible for the Best Orator of the Semi-Finals award.

| Team | Team Members      |       |       | Semi-l | Final 1 |       |       |
|------|-------------------|-------|-------|--------|---------|-------|-------|
| No.  | Team Members      | P1    | P2    | P3     | P4      | P5    | Score |
| 33   | Abhishek Tripathi | 30.00 | 28.00 | 28.00  | 35.00   | 30.00 | 30.20 |
| 33   | Shreya Singh      | 32.00 | 31.00 | 30.00  | 40.00   | 32.00 | 33.00 |
|      |                   |       |       |        |         |       |       |
| 15   | Nimesh Singh      | 34.00 | 42.00 | 39.00  | 39.00   | 34.00 | 37.60 |
| 15   | Akasjh Nath       | 40.00 | 44.00 | 44.00  | 41.00   | 40.00 | 41.80 |

| Team | Team Members  |       |       | Semi-l | Final 2 |       |       |
|------|---------------|-------|-------|--------|---------|-------|-------|
| No.  | Team Members  | P1    | P2    | P3     | P4      | P5    | Score |
| 68   | Nehaol Sri LV | 33.00 | 30.00 | 40.00  | 26.00   | 30.00 | 31.80 |
| 68   | Vidush Sinha  | 36.00 | 44.00 | 42.00  | 36.00   | 40.00 | 39.60 |
|      | -             |       |       |        |         |       |       |
| 83   | Gungung Anand | 36.00 | 45.00 | 42.00  | 39.00   | 39.00 | 40.20 |

Based on the scores, Akasjh Nath from Team 15 from West Bengal National University of Juridical Sciences (India) was awarded the prize for Best Oralist of the Semi-Finals.

32.00

41.00

#### **GRAND FINAL**

Kumkum Suneja

Similar to the Semi-Finals, all the team members pleading during the Grand Final were eligible for the Best Orator of the Grand Final award.

| Team | Team Members | P1    | P2    | P3    | P4    | P5    | P6    | <b>P</b> 7 | Total |
|------|--------------|-------|-------|-------|-------|-------|-------|------------|-------|
| 15   | Nimesh Singh | 32.00 | 34.00 | 39.00 | 44.00 | 33.00 | 46.00 | 43.00      | 38.71 |
| 15   | Akasjh Nath  | 39.00 | 37.00 | 41.00 | 46.00 | 43.00 | 47.00 | 45.00      | 42.57 |
|      |              |       |       |       |       |       |       |            |       |

| 83 | Gungung Anand | 31.00 | 35.00 | 41.00 | 46.00 | 35.00 | 40.00 | 43.00 | 38.71 |
|----|---------------|-------|-------|-------|-------|-------|-------|-------|-------|
| 83 | Kumkum Suneja | 30.00 | 32.00 | 35.00 | 41.00 | 27.00 | 37.00 | 40.00 | 34.57 |

Based on the scores, Ankasjh Nath from Team 15 from West Bengal National University of Juridical Sciences (India) was awarded the prize for Best Oralist of the Grand Final of the West and South Asia Regional Round.





# AFRICAN REGIONAL ROUND

#### ABOUT THE REGIONAL ROUND

The third Regional Round of the 21<sup>st</sup> John H. Jackson Moot Court Competition was organised by the University of Professional Studies, Accra (UPSA), between the 8<sup>th</sup> and 12<sup>th</sup> of March 2023, in Accra, Ghana. From 7 countries, a total of 15 teams from the following universities participated in this Regional Round:

- **Team 2:** Rhodes University (South Africa)
- **Team 14:** Makerere University (Uganda)
- **Team 18:** University of Calabar (Nigeria)
- Team 34: University of Carthage (Tunisia)
- Team 47: Uganda Christian University (Uganda)
- Team 62: Jomo Kenyatta University of Agriculture and Technology (Kenya)
- Team 69: University of the Witwatersrand (South Africa)
- Team 72: University of Professional Studies, Accra (UPSA), (Ghana)
- Team 79: Kabarak University (Kenya), Kenyatta University (Kenya)
- Team 91: Strathmore University (South Africa)
- Team 92: National University of Lesotho (Lesotho)
- **Team 94:** The University of Ibadan (Nigeria)
- Team 99: Renaissance University (Nigeria)
- **Team 100:** Enugu State University of Science and Technology (Nigeria).

The Regional Round was supported by 17 Panellists and we would like to take this opportunity to thank them for their contributions to the organisation of the 10<sup>th</sup> African Regional Round: Chibole Wakoli, Modesta Nsowah-Adu, Dube Memory, Tetyana Payosova, Francis Korankye-Sakyi, Stephen Mickson Opoku, Kholofelo Kugler, Ify Igo, Dode Seidu, Augustine Kidisil, Gertrude Nimako-Boateng, Anastasia Smirnova, Lambert Laguniah, Anthony Nyame Baafi, Melaku Desta, James Kelleher, and Isaac Hubert Arthur.



# THE ORGANISATION

The African Regional Round of the 21<sup>st</sup> edition of the John H. Jackson Moot Court Competition was organised by the University of Professional Studies Law School (UPSA) and ELSA with the technical support of the WTO. This 21<sup>st</sup> edition also marked the 10<sup>th</sup> anniversary of the African Regional Round, marking 10 years of contributing to capacity building on the African continent.

During the days of the African Regional Round, teams were hosted in the buildings of UPSA Law School and at the African Continental Free Trade Area (AfCFTA). On the first day, the 8th of March, teams arrived throughout the day and were picked up at the airport by staff from UPSA Law School to take them to their hotels. Later in the afternoon, the teams were taken to the venues at UPSA Accra for the Opening Ceremony of the 10th African Regional Round. During this Opening Ceremony, we had welcoming speeches from the faculty and the draw was conducted to determine the schedule for their pleadings for the coming days.

On Thursday the 9th and Friday the 10th of March, the teams participated in the Preliminary Rounds at UPSA Law School. On both days, lunch was provided to all the participants. Teams also got local support to help finance their dinners. On the 9th of March, the African Continental Free Trade Area Secretariat invited the participants and organisers to their office in the centre of Accra for the Sponsor's Fair. Here, the participants got to experience presentations by the partners of ELSA, the John H. Jackson Moot Court Competition, and the African Regional Round. Afterwards, the participants and the guests were welcomed for dinner on the terrace of the building. Here, the participants got a chance to network with the panellists and representatives of partners while enjoying some good food and drinks.

The Semi-Finals and the Grand Final were also hosted at UPSA Law School, on the 11<sup>th</sup> of March. Lunch was also provided on this day. In the evening, the Closing Ceremony of the African Regional Round was hosted in one of the rooms at UPSA and was combined with a Closing Dinner, where the participants and guests were served a lovely dinner and dessert with accompanying drinks. The participants also had the honour of meeting the Second Lady of the Republic of Ghana, Samira Bawumia, who came as a guest for the dinner.

ELSA thanks the University of Professional Studies, Accra (UPSA) and the African Continental Free Trade Area Secretariat for hosting the African Regional Round and the teams for making this Regional Round and the 10<sup>th</sup> anniversary so special.

Written by Linnéa Regnell





# **RESULTS - WRITTEN SUBMISSIONS**

| Team | Co         | mplainant |        | Ro         | espondent |        | Final Total |
|------|------------|-----------|--------|------------|-----------|--------|-------------|
| No.  | Panelist 1 | Penalties | Total  | Panelist 2 | Penalties | Total  | Score       |
| 2    | 31.50      | 0         | 31.500 | 26.00      | 0.000     | 26.000 | 57.500      |
| 14   | 9.50       | 7.5       | 2.000  | 11.00      | 0.500     | 10.500 | 12.500      |
| 18   | 28.00      | 2         | 26.000 | 31.00      | 2.500     | 28.500 | 54.500      |
| 34   | 38.00      | 2.5       | 35.500 | 26.00      | 2.000     | 24.000 | 59.500      |
| 47   | 10.00      | 0.5       | 9.500  | 24.00      | 0.500     | 23.500 | 33.000      |
| 62   | 22.00      | 3.5       | 18.500 | 29.00      | 2.500     | 26.500 | 45.000      |
| 69   | 22.00      | 2         | 20.000 | 36.50      | 2         | 34.500 | 54.500      |
| 72   | 39.00      | 6.5       | 32.500 | 41.00      | 5.5       | 35.500 | 68.000      |
| 77   | 36.00      | 0         | 36.000 | 37.00      | 0.5       | 36.500 | 72.500      |
| 79   | 32.85      | 0         | 32.850 | 12.50      | 0.5       | 12.000 | 44.850      |
| 91   | 35.00      | 4.5       | 30.500 | 45.00      | 3         | 42.000 | 72.500      |
| 92   | 37.00      | 2.5       | 34.500 | 14.00      | 2         | 12.000 | 46.500      |
| 94   | 10.50      | 4         | 6.500  | 16.00      | 1.5       | 14.500 | 21.000      |
| 99   | 23.00      | 4         | 19.000 | 42.00      | 4         | 38.000 | 57.000      |
| 100  | 26.00      | 1         | 25.000 | 13.00      | 2         | 11.000 | 36.000      |

Based on their scores, Team 77 from Kabarak University (Kenya) was awarded the prize for Best Complainant Written Submission (the Gabrielle Marceau Award), Team 91 from Strathmore University (Kenya) was awarded the prize for Best Respondent Written Submission (the Valerie Hughes Award), and Team 77 from from Kabarak University (Kenya) was awarded the prize for Best Overall Written Submission.

<sup>\*</sup> Team 77 and Team 91 had the same overall score. The award for Best Overall Written Submission was granted to Team 77 as they had less penalties.

# **RESULTS - TEAM SCORES**

#### PRELIMINARY ROUNDS

The teams got to plead twice, once on behalf of the Complainant and once for the Respondent. Their score from the Oral Pleadings (60 %) are then combined with their Written Submission score (40 %) to give them an overall average score. The teams qualifying for the Semi-Finals are marked in green in the table below.

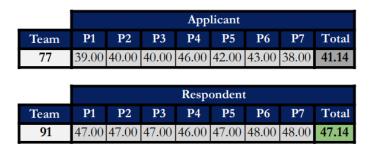
|          |       | Comp  | lainant |       |       | Respo | ndent |       |       |        | ws      |        |       |
|----------|-------|-------|---------|-------|-------|-------|-------|-------|-------|--------|---------|--------|-------|
| Team No. | P1    | P2    | P3      | Total | P1    | P2    | Р3    | Total | OP    | OP 0.6 | average | WS 0.4 | Total |
| 2        | 41.00 | 39.00 | 43.00   | 41.00 | 45.00 | 45.00 | 43.00 | 44.33 | 42.67 | 25.60  | 28.75   | 11.50  | 37.10 |
| 14       | 30.00 | 25.00 | 29.00   | 28.00 | 24.00 | 35.00 | 35.00 | 31.33 | 29.67 | 17.80  | 6.25    | 2.50   | 20.30 |
| 18       | 43.00 | 44.00 | 39.00   | 42.00 | 38.00 | 35.00 | 43.00 | 38.67 | 40.33 | 24.20  | 27.25   | 10.90  | 35.10 |
| 34       | 17.00 | 28.00 | 25.00   | 23.33 | 35.00 | 41.00 | 30.00 | 35.33 | 29.33 | 17.60  | 29.75   | 11.90  | 29.50 |
| 47       | 43.00 | 43.00 | 48.00   | 44.67 | 42.00 | 48.00 | 45.00 | 45.00 | 44.83 | 26.90  | 16.50   | 6.60   | 33.50 |
| 62       | 35.00 | 33.00 | 37.00   | 35.00 | 45.00 | 48.00 | 47.00 | 46.67 | 40.83 | 24.50  | 22.50   | 9.00   | 33.50 |
| 69       | 40.00 | 42.00 | 30.00   | 37.33 | 48.00 | 46.00 | 40.00 | 44.67 | 41.00 | 24.60  | 27.25   | 10.90  | 35.50 |
| 72       | 28.00 | 36.00 | 40.00   | 34.67 | 37.00 | 45.00 | 39.00 | 40.33 | 37.50 | 22.50  | 34.00   | 13.60  | 36.10 |
| 77       | 43.00 | 40.00 | 39.00   | 40.67 | 43.00 | 36.00 | 41.00 | 40.00 | 40.33 | 24.20  | 36.25   | 14.50  | 38.70 |
| 79       | 44.00 | 43.00 | 40.00   | 42.33 | 40.00 | 45.00 | 38.00 | 41.00 | 41.67 | 25.00  | 22.43   | 8.97   | 33.97 |
| 91       | 46.00 | 40.00 | 43.00   | 43.00 | 48.00 | 46.00 | 44.00 | 46.00 | 44.50 | 26.70  | 36.25   | 14.50  | 41.20 |
| 92       | 17.00 | 30.00 | 26.00   | 24.33 | 10.00 | 20.00 | 15.00 | 15.00 | 19.67 | 11.80  | 23.25   | 9.30   | 21.10 |
| 94       | 37.00 | 31.00 | 40.00   | 36.00 | 30.00 | 30.00 | 25.00 | 28.33 | 32.17 | 19.30  | 10.50   | 4.20   | 23.50 |
| 99       | 27.00 | 39.00 | 22.00   | 29.33 | 35.00 | 35.00 | 40.00 | 36.67 | 33.00 | 19.80  | 28.50   | 11.40  | 31.20 |
| 100      | 17.00 | 20.00 | 20.00   | 19.00 | 35.00 | 39.00 | 37.00 | 37.00 | 28.00 | 16.80  | 18.00   | 7.20   | 24.00 |

#### **SEMI-FINALS**

Teams qualifying for the Grand Final of the Regional Round are marked in green in the table below.

|      |       |       | Comp  | lainan | t     |        |         |        | Res   | sponde | ent   |       |       |       |
|------|-------|-------|-------|--------|-------|--------|---------|--------|-------|--------|-------|-------|-------|-------|
| Team | P1    | P2    | P3    | P4     | P5    | Total  | P1      | P2     | P3    | P4     | P5    | Tota  | WS    | Total |
|      |       |       |       |        |       | Semi I | Final R | ound 1 |       |        |       |       |       |       |
| 72   | 20.00 | 25.00 | 32.00 | 14.00  | 29.00 | 24.00  |         |        |       |        |       |       | 34.00 | 28.00 |
| 91   |       |       |       |        |       |        | 48.00   | 44.00  | 48.00 | 47.00  | 45.00 | 46.40 | 36.25 | 42.34 |
|      |       |       |       |        |       | Semi I | Final R | ound 2 |       |        |       |       |       |       |
| 77   | 43.00 | 45.00 | 47.00 | 45.00  | 45.00 | 45.00  |         |        |       |        |       |       | 36.25 | 41.50 |
| 2    |       |       |       |        |       |        | 30.00   | 44.00  | 42.00 | 43.00  | 35.00 | 38.80 | 36.25 | 37.78 |

### **GRAND FINAL**



Based on the scores, **Team 91 from University of Strathmore (Kenya)** was declared the **Winner** of the **African Regional Round** and **Team 77 from Kabarak University (Kenya)** was declared the **Runner-Up**.



# **RESULTS - INDIVIDUAL SCORES**

# PRELIMINARY ROUNDS

Only team members who pleaded as both Complainant and Respondent had the chance to compete for the Best Orator of the Regional Rounds. Individual scores in the table below:

| Tor the | Dest Ofator of the Re   | Sicilar | 100   | 1140.   | LIIGIVIC |       |       | 111 (11 | c cabic | . Delow |
|---------|-------------------------|---------|-------|---------|----------|-------|-------|---------|---------|---------|
| Team    |                         |         | Comp  | lainant |          |       | Respo | ondent  |         | Best    |
| No.     | Team Members            | P1      | P2    | P3      | Total    | P1    | P2    | P3      | Total   | Orator  |
| 2       | Franciscus Crouse       | 37.00   | 34.00 | 34.00   | 35.00    | 45.00 | 43.00 | 36.00   | 41.33   | 38.17   |
| 2       | Sovash Chetty           | 43.00   | 44.00 | 44.00   | 43.67    | 44.00 | 43.00 | 43.00   | 43.33   | 43.50   |
| 2       | Tapiwa Madzima          | 40.00   | 37.00 | 35.00   | 37.33    | 37.00 | 41.00 | 43.00   | 40.33   | 38.83   |
| 14      | Mugabi Jordan           | 25.00   | 27.00 | 23.00   | 25.00    |       |       |         |         | 12.50   |
| 14      | Joshua Kingdom          |         |       |         |          | 30.00 | 25.00 | 25.00   | 26.67   |         |
| 14      | Choice Mclean           |         |       |         |          | 30.00 | 25.00 | 36.00   | 30.33   |         |
| 14      | Namata Nicter Kaweesi   | 27.00   | 23.00 | 22.00   | 24.00    |       |       |         |         | 12.00   |
| 18      | John Kaunda             | 43.00   | 39.00 | 33.00   | 38.33    | 36.00 | 36.00 | 43.00   | 38.33   | 38.33   |
| 18      | Ignatius Okplewu        | 45.00   | 41.00 | 47.00   | 44.33    | 40.00 | 33.00 | 45.00   | 39.33   | 41.83   |
| 18      | Joy Azu                 | 39.00   | 35.00 | 38.00   | 37.33    | 36.00 | 27.00 | 40.00   | 34.33   | 35.83   |
| 34      | Synda Somai             | 21.00   | 29.00 | 25.00   | 25.00    | 35.00 | 41.00 | 30.00   | 35.33   | 30.17   |
| 34      | Nada Djebbi             | 27.00   | 34.00 | 30.00   | 30.33    | 40.00 | 44.00 | 34.00   | 39.33   | 34.83   |
| 34      | Abir Khelif             | 23.00   | 25.00 | 25.00   | 24.33    | 35.00 | 38.00 | 31.00   | 34.67   | 29.50   |
| 47      | Babirye Rehema Namuli   |         |       |         |          | 40.00 | 40.00 | 48.00   | 42,67   |         |
| 47      | Melissa Mary Ninsiima   | 44.00   | 43.00 | 40.00   | 42,33    | 37.00 | 38.00 | 47.00   | 40.67   | 41.50   |
| 47      | Remmy Wahanze           | 40.00   | 43.00 | 36.00   | 39.67    |       |       |         |         |         |
| 62      | Mokua Pius Paul         | 46.00   | 40.00 | 43.00   | 43.00    |       |       |         |         |         |
| 62      | Masila Faith Muthina    | 25.00   | 26.00 | 25.00   | 25.33    |       |       |         |         |         |
| 62      | Mogesi Joel             | 29.00   | 20.00 | 29.00   | 29,33    | 47.00 | 48.00 | 46.00   | 47.00   |         |
| 62      | Marion Nyaruai Irungu   |         |       |         |          | 41.00 | 43.00 | 42.00   | 42.00   |         |
| 69      | Robyn Helling           | 43.00   | 46.00 | 37.00   | 42.00    | 36.00 | 47.00 | 40.00   | 41.00   | 41.50   |
| 69      | Luvuyo Richard Motshabi | 35.00   | 35.00 | 29.00   | 33.00    | 50.00 | 17.00 | 10.00   | 11,00   | 16.50   |
| 69      | Khanyisile Ndaba        | 35.00   | 45.00 | 28.00   | 36.00    | 42.00 | 49.00 | 43.00   | 44.67   | 40.33   |
| 72      | Comfort Kodi            | 28.00   | 43.00 | 40.00   | 37.00    | 40.00 | 46.00 | 37.00   | 41.00   | 39.00   |
| 72      | Emmanuel Kofi Nyarko    | 20.00   | 43.00 | 40.00   | 37.00    | 34.00 | 41.00 | 34.00   | 36.33   | 37.00   |
| 72      | Denise Lomokie Dame     | 27.00   | 41.00 | 35.00   | 34.33    |       | 44.00 | 38.00   | 38.67   | 36.50   |
|         | Christabel Agyekumwaa   |         |       | 22,00   | 2 3,00   |       |       | 23,00   |         |         |
| 72      | Kwarteng                | 32.00   | 41.00 | 40.00   | 37.67    |       |       |         |         |         |
| 77      | Faith Kananu Kendi      | 43.00   | 34.00 | 35.00   | 37.33    | 40.00 | 43.00 | 38.00   | 40.33   | 38.83   |
| 77      | Barrack Onyango         | 43.00   | 39.00 | 42.00   | 41.33    | 43.00 | 41.00 | 39.00   | 41.00   | 41.17   |
| 77      | Fidel Tekin Saeko       | 38.00   | 36.00 | 36.00   | 36.67    | 38.00 | 39.00 | 35.00   | 37.33   | 37.00   |
| 79      | Ndirangu Wangari        | 40.00   | 42.00 | 35.00   | 39.00    | 41.00 | 39.00 | 35.00   | 38.33   | 38.67   |
| 79      | Joseph Barasa           | 45.00   | 43.00 | 39.00   |          | 36.00 | 32.00 | 37.00   | 35.00   | 38.67   |
| 79      | Mary Awino Osuka        | 46.00   | 44.00 | 41.00   | 43.67    | 34.00 | 33.00 | 37.00   | 34.67   | 39.17   |
| 91      | Amelia Midwa            | 47.00   | 42.00 | 44.00   | 44.33    | 46.00 | 44.00 | 41.00   | 43.67   | 44.00   |
| 91      | Glory K'Obonyo          | 41.00   | 40.00 | 42.00   | 41.00    | 48.00 | 46.00 | 46.00   | 46.67   | 43.83   |
| 91      | Vicky Miriti            | 42.00   | 38.00 | 41.00   | 40.33    | 47.00 | 45.00 | 43.00   | 45.00   | 42.67   |
|         |                         |         |       |         |          |       |       |         |         |         |

| 92  | Mokhali Shale              | 24.00 | 20.00 | 16.00 | 20.00 | 15.00 | 24.00 | 25.00 | 21.33 | 20.67 |
|-----|----------------------------|-------|-------|-------|-------|-------|-------|-------|-------|-------|
| 92  | Makara Kheteng             | 13.00 | 15.00 | 15.00 | 14.33 | 20.00 | 24.00 | 20.00 | 21.33 | 17.83 |
| 94  | Israeli                    | 23.00 | 23.00 | 25.00 | 23.67 | 37.00 | 29.00 | 22.00 | 29.33 | 26.50 |
| 94  | Esther Osore               | 43.00 | 44.00 | 43.00 | 43.33 | 43.00 | 30.00 | 20.00 | 31.00 | 37.17 |
| 94  | Mercy Olatayo              | 30.00 | 34.00 | 25.00 | 29.67 | 39.00 | 31.00 | 25.00 | 31.67 | 30.67 |
| 99  | Emmanuel Uko-Akpapan       | 28.00 | 30.00 | 28.00 | 28.67 | 34.00 | 32.00 | 38.00 | 34.67 | 31.67 |
| 99  | Ruth Linus                 | 29.00 | 23.00 | 28.00 | 26.67 | 44.00 | 40.00 | 44.00 | 42.67 | 34.67 |
| 99  | Peace Harry Imoh           | 12.00 | 22.00 | 21.00 | 18.33 | 35.00 | 32.00 | 39.00 | 35.33 | 26.83 |
| 100 | Chidimma Precious Nworie   | 16.00 | 17.00 | 17.00 | 16.67 | 35.00 | 47.00 | 42.00 | 41.33 | 29.00 |
| 100 | Onyinye Helen Fidel-Anekwe |       |       |       |       | 25.00 | 37.00 | 38.00 | 33.33 |       |
| 100 | Valerian Netochukwu Udeh   | 21.00 | 20.00 | 20.00 | 20.33 | 25.00 | 38.00 | 35.00 | 32.67 | 26.50 |
| 100 | Richard Kenechukwu Mba     | 17.00 | 16.00 | 17.00 | 16.67 |       |       |       |       |       |

Based on the scores, Amelia Midwa from Team 91 from Strathmore University (Kenya) was awarded the prize for Best Oralist of the Preliminary Rounds.

#### **SEMI-FINALS**

Semi-Finals only let teams plead on behalf of one party (Complainant or Respondent). Therefore, all the team members pleading during the Semi-Finals were eligible for the Best Orator of the Semi-Finals award.

| Team | Team Members        |       |       | Semi-l | Final 1 |       |       |
|------|---------------------|-------|-------|--------|---------|-------|-------|
| No.  | ream vicinoeis      | P1    | P2    | P3     | P4      | P5    | Score |
| 72   | Comfort Kodi        | 30.00 | 26.00 | 16.00  | 27.00   | 21.00 | 24.00 |
| 72   | Denise Dame         | 30.00 | 29.00 | 16.00  | 25.00   | 19.00 | 23.80 |
| 72   | Christabel Kwarteng | 35.00 | 34.00 | 25.00  | 30.00   | 22.00 | 29.20 |
|      |                     |       |       |        |         |       |       |
| 91   | Amelia Midwa        | 45.00 | 42.00 | 45.00  | 44.00   | 46.00 | 44.40 |
| 91   | Glory K'Obonyo      | 47.00 | 46.00 | 46.00  | 47.00   | 48.00 | 46.80 |
| 91   | Vicki Miriti        | 44.00 | 42.00 | 46.00  | 45.00   | 46.00 | 31.86 |

| Team | Team Members      | Semi-Final 2 |       |       |       |       |       |  |  |  |  |
|------|-------------------|--------------|-------|-------|-------|-------|-------|--|--|--|--|
| No.  | Team Members      | P1           | P2    | P3    | P4    | P5    | Score |  |  |  |  |
| 77   | Faith Kendi       | 43.00        | 42.00 | 42.00 | 46.00 | 45.00 | 43.60 |  |  |  |  |
| 77   | Barrack Onyango   | 44.00        | 40.00 | 44.00 | 48.00 | 45.00 | 44.20 |  |  |  |  |
| 77   | Fidel Saeko       | 44.00        | 43.00 | 43.00 | 45.00 | 40.00 | 43.00 |  |  |  |  |
|      |                   |              |       |       |       |       |       |  |  |  |  |
| 2    | Franciscus Crouse | 43.00        | 48.00 | 40.00 | 41.00 | 40.00 | 42.40 |  |  |  |  |
| 2    | Sovash Chetty     | 43.00        | 45.00 | 45.00 | 45.00 | 41.00 | 43.80 |  |  |  |  |
| 2    | Tapiwa Madzima    | 35.00        | 44.00 | 43.00 | 41.00 | 36.00 | 39.80 |  |  |  |  |

Based on the scores, Glory K'Obonyo from Team 91 from Strathmore University (Kenya) was declared the Best Oralist of the Semi-Finals.



# **GRAND FINAL**

Similar to the Semi-Finals, all the team members pleading during the Grand Final were eligible for the Best Orator of the Grand Final award.

| Team | Team Members    | P1    | P2    | P3    | P4    | P5    | P6    | <b>P</b> 7 | Total |
|------|-----------------|-------|-------|-------|-------|-------|-------|------------|-------|
| 77   | Faith Kendi     | 44.00 | 44.00 | 48.00 | 46.00 | 43.00 | 44.00 | 36.00      | 43.57 |
| 77   | Barrack Onyango | 38.00 | 37.00 | 44.00 | 46.00 | 43.00 | 43.00 | 32.00      | 40.43 |
| 77   | Fidel Saeko     | 35.00 | 38.00 | 46.00 | 46.00 | 42.00 | 41.00 | 28.00      | 39.43 |

| 91 | Amelia Midwa   | 44.00 | 45.00 | 46.00 | 45.00 | 46.00 | 46.00 | 48.00 | 45.71 |
|----|----------------|-------|-------|-------|-------|-------|-------|-------|-------|
| 91 | Glory K'Obonyo | 45.00 | 46.00 | 48.00 | 45.00 | 46.00 | 48.00 | 48.00 | 46.57 |
| 91 | Vicky Miriti   | 49.00 | 48.00 | 50.00 | 47.00 | 48.00 | 49.00 | 50.00 | 48.71 |

Based on the scores, Vicki Miriti from Team 91 from Strathmore University (Kenya) was declared the Best Oralist of the Grand Final of the African Regional Round.



# **ALL-AMERICAN REGIONAL ROUND**

#### ABOUT THE REGIONAL ROUND

The fourth Regional Round of the 21<sup>st</sup> John H. Jackson Moot Court Competition was organised by the Centro Universitario de la Costa, Universidad de Guadalajara Puerto Vallarta, between the 15<sup>th</sup> and 19<sup>th</sup> of March 2023, in Puerto Vallarta, Mexico. From 5 countries, a total of 8 teams from the following universities participated in this Regional Round:

- **Team 3:** FGV Direito SP Escola de Direito de São Paulo (Brazil)
- **Team 16:** Queen's University (Canada)
- **Team 22:** Georgetown University (USA)
- Team 26: University of Ottawa (Canada)
- Team 43: Pontificia Universidade Católica de São Paulo (Brazil)
- **Team 45:** Pontificia Universidad Javeriana (Colombia)
- Team 50: National Autonomous University of México (UNAM) (Mexico)
- **Team 81:** American University Washington (USA).

This All-American Regional Round was supported by 18 Panellists: Jennifer Hillman, Fernanda Garza, Alejandro Martinez, Carlos Arboleda, Fernando Beltran, Maria Pereyra, Ricardo Ramirez, Joanna Redelbach, Emilio Arteaga, Simón Hernandez, Samantha Atayde, Yannick Trudel, Hugo Romero, Edmundo Elias, Martin Michaus, Orlando Perez, Sergio Barajas, and Sarah Kirwin. We thank them for dedicating their time and expertise towards ensuring the academic quality of this Regional Round.



### AN ORGANISER'S PERSPECTIVE

The All-American Regional Round of the John H. Jackson Moot Court Competition was held in the Centro Universitario de la Costa, Universidad de Guadalajara Puerto Vallarta, Mexico from March 15 to 19, 2023.

On Wednesday March 15, 2023 everything started with the opening ceremony at the Centro Universitario de la Costa (CUC) where teams registered and were given their welcome package. In the welcome ceremony itself, Dr. Jorge Telllez (CUC's Rector), Ms. Maria Pereyra (Senior Counsellor, Legal Affairs Division, World Trade Organization), Linnéa Regnell (Vice President in charge of Competitions), and Dr. Edna Ramirez Robles (Head of the Organizing Committee of the Round) gave a warm welcome speech to all the participants, coaches and panellists. Thereafter, the competition draw took place. As a social program a welcome reception with canapes and a guided tour of the University were held.



On the second day, Thursday, March 16, 2023, the first preliminary rounds took place at the Centro Universitario de la Costa, in three different pleading rooms. After the preliminary rounds, lunch was waiting for all the participants and coaches, and that's how the first preliminary round ended.

On Friday, March 17, 2023, second Preliminary Rounds took place in the Centro Universitario de la Costa. After the preliminary was done, lunch was served and as part of the social program some teams and panellists took a tour at the university's reptilarium while waiting for the Semi-Final's announcement. Past 3 o'clock all teams and panellists gather at Armando Soltero Auditorium to hear the announcement of the teams qualifying for the semifinals and with an atmosphere of uncertainty, Professor Edna Ramirez and Linnéa Regnell announce the 4 semi-finalist teams of the regional round. After the announcement, as part of the academic program, Professor and panellist Simon Hernandez gave a conference entitled "International treaty interpretation" and that's how happiness and sadness ended the third day of activities.





The fourth day, Saturday, March 18<sup>th</sup>, 2023, the semi-finals took place at the Centro Universitario de la costa, again after lunch, the announcement of the finalists was made and then as part of the program the sponsors faire was held, some of the sponsors such as VAN BAEL & BELLIS, VAZQUEZ TERCERO & ZEPEDA ABOGADOS, GOBIZGLOBAL y RRH CONSULTORES presented to the teams their opportunities for them at the mentioned law firms.

Lastly but the most exciting day for the participants, on Sunday, March 19<sup>th</sup>, 2023 the final took place at the Fiesta Inn hotel. The panel was composed by the Chairman Ricardo Ramirez, Ms. Maria Pereyra, Prof. Jennifer Hillman, Ms. Johana Rebelbach and Mr. Yannick Trudel.



After the final round took place, the second part of the sponsors fair was held with the participation of Ms Maria Pereyra, who enlightened students on job opportunities at WTO, and Ms Fernanda Garza who represented SMPS Legal. Then the winners of the Regional Round were announced and the closing ceremony ended with the sound of the Mariachis.

A special thanks goes to all panellists for all the effort and support which contributed to the academic growth of participants. Thank you for generously giving your time and wisdom.

We thank the supporters of this competition that were present: the WTO, Georgetown University and all the international sponsors: VAN BAEL & BELLIS, AKIN, STEPTOE and BAKER

MCKENZIE also VAZQUEZ TERCERO & ZEPEDA ABOGADOS, GOBIZGLOBAL, CL ABOGADOS, RAMOS RIPOLL & SCHUSTER, BASHAM, RRH CONSULTORES S.C., SM/PS – the regional round sponsors who made this competition possible.

*Izmit Martinez*: For me this was a very challenging project since we first tried to host a regional round in 2020 but due the pandemic we had to do it online, and then having the opportunity to achieve this competition in person was very satisfactory. Also it was very nice to have met all the students, coaches, panellists and part of the ELSA TEAM (Linnéa and Aliena).

*Luis Corona*: Hosting the John H Jackson Moot Court Competition in the university was an enriching experience, not only due to the academic aspects but also due to the networking possibilities and relationships that I was able to acquire with participants, coaches and panellists.



Written by Izmit Martinez and Dr. Edna Ramirez Robles

# **RESULTS - WRITTEN SUBMISSIONS**

| Team | Co         | mplainant |        | Ro         | espondent |        | Final Total |
|------|------------|-----------|--------|------------|-----------|--------|-------------|
| No.  | Panelist 1 | Penalties | Total  | Panelist 2 | Penalties | Total  | Score       |
| 3    | 31.00      | 1.5       | 29.500 | 32.00      | 1.500     | 30.500 | 60.000      |
| 16   | 38.00      | 1         | 37.000 | 45.00      | 1.500     | 43.500 | 80.500      |
| 22   | 44.00      | 1         | 43.000 | 40.50      | 0.000     | 40.500 | 83.500      |
| 26   | 41.00      | 0         | 41.000 | 44.00      | 0.000     | 44.000 | 85.000      |
| 43   | 13.00      | 2         | 11.000 | 20.00      | 2.000     | 18.000 | 29.000      |
| 45   | 30.00      | 0.5       | 29.500 | 42.00      | 1.000     | 41.000 | 70.500      |
| 50   | 29.00      | 0         | 29.000 | 24.00      | 0.500     | 23.500 | 52.500      |
| 81   | 30.00      | 0.5       | 29.500 | 29.00      | 0.5       | 28.500 | 58.000      |

Based on their scores, Team 22 from Georgetown University (USA) was awarded the prize for Best Complainant Written Submission (the Gabrielle Marceau Award), Team 26 from University of Ottawa (Canada) was awarded the prize for Best Respondent Written Submission (the Valerie Hughes Award) and the prize for Best Overall Written Submission.

# **RESULTS - TEAM SCORES**

#### PRELIMINARY ROUNDS

The teams got to plead twice, once on behalf of the Complainant and once for the Respondent. Their score from the Oral Pleadings (60 %) are then combined with their Written Submission score (40 %) to give them an overall average score. The teams qualifying for the Semi-Finals are marked in green in the table below.

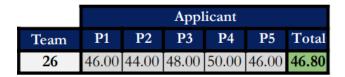
|          |       | Comp  | lainant |       |       | Respo | ondent |       |       |        | ws      |        |       |
|----------|-------|-------|---------|-------|-------|-------|--------|-------|-------|--------|---------|--------|-------|
| Team No. | P1    | P2    | P3      | Total | P1    | P2    | Р3     | Total | OP    | OP 0.6 | average | WS 0.4 | Total |
| 3        | 35.00 | 25.00 | 25.00   | 28.33 | 41.00 | 45.00 | 45.00  | 43.67 | 36.00 | 21.60  | 30.00   | 12.00  | 33.60 |
| 16       | 37.00 | 37.00 | 39.00   | 37.67 | 43.00 | 41.00 | 42.00  | 42.00 | 39.83 | 23.90  | 40.25   | 16.10  | 40.00 |
| 22       | 39.00 | 38.00 | 33.00   | 36.67 | 26.00 | 34.00 | 24.00  | 28.00 | 32.33 | 19.40  | 41.75   | 16.70  | 36.10 |
| 26       | 45.00 | 46.00 | 45.00   | 45.33 | 35.00 | 38.00 | 38.00  | 37.00 | 41.17 | 24.70  | 42.50   | 17.00  | 41.70 |
| 43       | 31.00 | 26.00 | 26.00   | 27.67 | 35.00 | 27.00 | 19.00  | 27.00 | 27.33 | 16.40  | 14.50   | 5.80   | 22.20 |
| 45       | 32.00 | 32.00 | 32.00   | 32.00 | 29.00 | 33.00 | 34.00  | 32.00 | 32.00 | 19.20  | 35.25   | 14.10  | 33.30 |
| 50       | 31.00 | 25.00 | 38.00   | 31.33 | 45.00 | 42.00 | 46.00  | 44.33 | 37.83 | 22.70  | 26.25   | 10.50  | 33.20 |
| 81       | 36.00 | 39.00 | 42.00   | 39.00 | 20.00 | 20.00 | 20.00  | 20.00 | 29.50 | 17.70  | 29.00   | 11.60  | 29.30 |

### **SEMI-FINALS**

Teams qualifying for the Grand Final of the Regional Round are marked in green in the table below.

|      |       |       | Comp  | lainan | t     |        | Respondent |        |       |       |       |       |       |       |
|------|-------|-------|-------|--------|-------|--------|------------|--------|-------|-------|-------|-------|-------|-------|
| Team | P1    | P2    | P3    | P4     | P5    | Total  | P1         | P2     | P3    | P4    | P5    | Tota  | WS    | Total |
|      | Semi  |       |       |        |       | Semi I | Final R    | ound 1 |       |       |       |       |       |       |
| 26   | 48.00 | 48.00 | 44.00 | 48.00  | 44.00 | 46.40  |            |        |       |       |       |       | 42.50 | 44.84 |
| 3    |       |       |       |        |       |        | 42.00      | 43.00  | 42.00 | 44.00 | 44.00 | 43.00 | 30.00 | 37.80 |
|      |       |       |       |        |       | Semi I | inal R     | ound 2 |       |       |       |       |       |       |
| 16   | 33.00 | 38.00 | 40.00 | 36.00  | 39.00 | 37.20  |            |        |       |       |       |       | 40.25 | 38.42 |
| 22   |       |       |       |        |       |        | 27.00      | 26.00  | 27.00 | 27.00 | 31.00 | 27.60 | 40.25 | 32.66 |

### **GRAND FINAL**



|      |       | Respondent                                 |    |    |    |       |  |  |  |  |  |  |  |
|------|-------|--|----|----|----|-------|--|--|--|--|--|--|--|
| Team | P1    | P2   | P3 | P4 | P5 | Total |  |  |  |  |  |  |  |
| 16   | 42.00 | 42.00 38.00 40.00 41.00 39.00 <b>40.00</b> |    |    |    |       |  |  |  |  |  |  |  |

Based on the scores, Team 26 from University of Ottawa (Canada) was declared the Winner of the All-American Regional Round and Team 16 from Queen's University (Canada) was declared the Runner-Up.



# **RESULTS - INDIVIDUAL SCORES**

#### PRELIMINARY ROUNDS

Only team members who pleaded as both Complainant and Respondent had the chance to compete for the Best Orator of the Regional Rounds. Individual scores in the table below:

| Team |                                |       | Compl | lainant |       |       | Respo | ondent |       | Best   |
|------|--------------------------------|-------|-------|---------|-------|-------|-------|--------|-------|--------|
| No.  | Team Members                   | P1    | P2    | P3      | Total | P1    | P2    | Р3     | Total | Orator |
| 3    | Isabela Vecchi                 | 35.00 | 45.00 | 24.00   | 34.67 | 44.00 | 43.00 | 45.00  | 44.00 | 39.33  |
| 3    | Manuela Camargo                | 40.00 | 31.00 | 29.00   | 33.33 | 44.00 | 45.00 | 45.00  | 44.67 | 39.00  |
| 3    | Fabio Grieco                   | 33.00 | 28.00 | 21.00   | 27.33 |       |       |        |       |        |
| 3    | Mirela Marino Margoni          |       |       |         |       | 45.00 | 41.00 | 45.00  | 43.67 | 21.83  |
| 16   | Hugh Jones                     |       |       |         |       | 43.00 | 44.00 | 40.00  | 42.33 |        |
| 16   | Mallory Felix                  | 33.00 | 35.00 | 38.00   | 35.33 | 43.00 | 37.00 | 38.00  | 39.33 | 37.33  |
| 16   | Jacob Brozyna                  | 31.00 | 33.00 | 36.00   | 33.33 | 43.00 | 44.00 | 44.00  | 43.67 | 38.50  |
| 16   | Jason Thacker                  | 37.00 | 37.00 | 38.00   | 37.33 |       |       |        |       |        |
| 22   | Christopher Abbott             |       |       |         |       | 32.00 | 25.00 | 27.00  | 28.00 |        |
| 22   | Sae Kobayashi                  |       |       |         |       | 34.00 | 25.00 | 25.00  | 28.00 |        |
| 22   | Michelle Rosario               | 42.00 | 43.00 | 38.00   | 41.00 |       |       |        |       |        |
| 22   | Xuetao (Richard) Wang          | 35.00 | 34.00 | 33.00   | 34.00 |       |       |        |       |        |
| 26   | Charlotte Wong-Labow           | 45.00 | 43.00 | 43.00   | 43.67 | 35.00 | 38.00 | 36.00  | 36.33 | 40.00  |
| 26   | Ian Chesney                    | 43.00 | 43.00 | 43.00   | 43.00 | 37.00 | 37.00 | 31.00  | 35.00 | 39.00  |
| 26   | Jaena Kim                      | 38.00 | 38.00 | 37.00   | 37.67 | 38.00 | 33.00 | 31.00  | 34.00 | 35.83  |
| 43   | Vitória De Labetta             | 26.00 | 30.00 | 26.00   | 27.33 | 42.00 | 32.00 | 49.00  | 41.00 | 34.17  |
| 43   | João Diwali Coelho de Lima     | 26.00 | 29.00 | 25.00   | 26.67 | 22.00 | 16.00 | 24.00  | 20.67 | 23.67  |
| 45   | Valentina Romero               | 35.00 | 33.00 | 26.00   | 31.33 | 30.00 | 35.00 | 34.00  | 33.00 | 32,17  |
| 45   | María Paula Serpa Castrillon   | 39.00 | 30.00 | 26.00   | 31.67 | 22.00 | 26.00 | 25.00  | 24.33 | 28.00  |
| 45   | Sebastian Lievano              | 21.00 | 20.00 | 21.00   | 20.67 | 34.00 | 37.00 | 37.00  | 36.00 | 28.33  |
| 50   | María Daniela Parra Hernández  | 31.00 | 25.00 | 39.00   | 31.67 | 47.00 | 47.00 | 47.00  | 47.00 | 39.33  |
| 50   | Patricia de Guadalupe García N | 31.00 | 25.00 | 38.00   | 31.33 | 45.00 | 47.00 | 44.00  | 45.33 | 38.33  |
| 81   | Julianna Goodman               | 45.00 | 37.00 | 40.00   | 40.67 | 18.00 | 18.00 | 18.00  | 18.00 | 29.33  |
| 81   | Elliot Wiley                   | 45.00 | 35.00 | 48.00   | 42.67 | 23.00 | 24.00 | 23.00  | 23.33 | 33.00  |
| 81   | Rachel Hage                    | 36.00 | 30.00 | 28.00   | 31.33 | 24.00 | 24.00 | 24.00  | 24.00 | 27.67  |

Based on the scores, Charlotte Wong-Labow from Team 26 from University of Ottawa (Canada) was awarded the prize for Best Oralist of the Preliminary Rounds.

#### **SEMI-FINALS**

Semi-Finals only let teams plead on behalf of one party (Complainant or Respondent). Therefore, all the team members pleading during the Semi-Finals were eligible for the Best Orator of the Semi-Finals award.





| Team | Team Members         |       |       | Semi-l | Final 1 |       |       |
|------|----------------------|-------|-------|--------|---------|-------|-------|
| No.  | Team Members         | P1    | P2    | P3     | P4      | P5    | Score |
| 26   | Charlotte Wong-Labow | 44.00 | 47.00 | 48.00  | 43.00   | 46.00 | 45.60 |
| 26   | Ian Chesney          | 44.00 | 46.00 | 46.00  | 46.00   | 49.00 | 46.20 |
| 26   | Jaena Kim            | 40.00 | 43.00 | 44.00  | 46.00   | 44.00 | 43.40 |

| 3 | Manuela von Schmädel  | 45.00 | 48.00 | 44.00 | 46.00 | 45.00 | 45.60 |
|---|-----------------------|-------|-------|-------|-------|-------|-------|
| 3 | Mirela Marino Margoni | 38.00 | 38.00 | 34.00 | 32.00 | 40.00 | 36.40 |
| 3 | Isabela Ramos Vecchi  | 43.00 | 45.00 | 44.00 | 44.00 | 45.00 | 44.20 |

| Team | Team Members       | Semi-Final 2 |       |       |       |       |       |  |  |  |
|------|--------------------|--------------|-------|-------|-------|-------|-------|--|--|--|
| No.  | Team Members       | P1           | P2    | P3    | P4    | P5    | Score |  |  |  |
| 22   | Michelle Rosario   | 33.00        | 30.00 | 30.00 | 30.00 | 32.00 | 31.00 |  |  |  |
| 22   | Xuetao Wang        | 23.00        | 25.00 | 22.00 | 23.00 | 22.00 | 23.00 |  |  |  |
| 22   | Christopher Abbott | 23.00        | 25.00 | 22.00 | 25.00 | 23.00 | 23.60 |  |  |  |

| 16 | Hugh Jines    | 40.00 | 39.00 | 42.00 | 42.00 | 42.00 | 41.00 |
|----|---------------|-------|-------|-------|-------|-------|-------|
| 16 | Mallory Felix | 32.00 | 31.00 | 33.00 | 25.00 | 36.00 | 31.40 |
| 16 | Jacob Brozyna | 32.00 | 30.00 | 27.00 | 23.00 | 33.00 | 29.00 |

Based on the scores, Ian Chesney from Team 26 from University of Ottawa (Canada) was awarded the prize for Best Oralist of the Semi-Finals.

#### **GRAND FINAL**

Similar to the Semi-Finals, all the team members pleading during the Grand Final were eligible for the Best Orator of the Grand Final award.

| Team | Team Members         | P1    | P2    | P3    | <b>P</b> 4 | <b>P</b> 5 | Total |
|------|----------------------|-------|-------|-------|------------|------------|-------|
| 26   | Charlotte Wong-Labow | 47.00 | 47.00 | 46.00 | 48.00      | 50.00      | 47.60 |
| 26   | Ian Chensey          | 42.00 | 45.00 | 43.00 | 45.00      | 43.00      | 43.60 |
| 26   | Jaena Kim            | 43.00 | 43.00 | 44.00 | 46.00      | 47.00      | 44.60 |

| 16 | Hugh Jones    | 45.00 | 40.00 | 47.00 | 45.00 | 47.00 | 44.80 |
|----|---------------|-------|-------|-------|-------|-------|-------|
| 16 | Mallory Felix | 41.00 | 35.00 | 40.00 | 40.00 | 36.00 | 38.40 |
| 16 | Jacob Brozyna | 34.00 | 32.00 | 38.00 | 33.00 | 31.00 | 33.60 |

Based on the scores, Charlotte Wong-Labow from Team 26 from University of Ottawa (Canada) was awarded the prize of Best Oralist of the Grand Final of the All-American Regional Round.



# FIRST EUROPEAN REGIONAL ROUND: SALZBURG

# ABOUT THE REGIONAL ROUND

The fifth Regional Round of the 21<sup>st</sup> John H. Jackson Moot Court Competition was organised by ELSA Salzburg, between the 12<sup>th</sup> and 16<sup>th</sup> of April 2023, in Salzburg, Austria. From 5 countries, a total of 7 teams from the following universities participated in this Regional Round:

- **Team 9:** Martin-Luther-University Halle-Wittenberg Institute for Economic Law (Germany)
- Team 17: Westfällische Willhelms-Universität Münster (Germany)
- Team 24: Graduate Institute of International and Development Studies (Switzerland)
- **Team 28:** Taras Shevchenko National University of Kyiv (Ukraine)
- Team 29: National University "Kyiv-Mohyla Academy" (Ukraine)
- **Team 46:** University of Amsterdam (the Netherlands)
- **Team 78:** National and Kapodistrian University of Athens (Greece).

The First European Regional Round in Salzburg had the pleasure of welcoming the following panellists: Victor Crochet, Marcus Gustafsson, Christian Lau, Gertrude Nimako-Boateng, Hannes Sigurgeirsson, Tania Parcero Herrera, and Gudrun Zagel. Thank you for helping to ensure the academic quality of this Regional Round.





### AN ORGANISER'S PERSPECTIVE

On the first day, 12 April 2023, the team of the local group ELSA Salzburg welcomed the participants of the Regional Round of the John H. Jackson Moot Court Competition in Salzburg.

The big welcome took place in the evening in one of the most beautiful rooms, the Edmundsburg, of the University of Salzburg. At the welcome ceremony, the teams competing against each other were drawn by lot, a few opening words were spoken by the President of ELSA Austria, the Vice President for Competitions of ELSA International, the President of ELSA Salzburg and the Head of OC, and then everyone stood together and exchanged pleasantries.

The first day of the competition started early in the morning with the first pleadings. Initially there were a few organisational difficulties, but they were all solved immediately. There was also a room available for the participants to rehearse their pleadings during the whole week.

As we had the surprise of welcoming another team to Salzburg on the first day, the day was packed with pleadings. Unfortunately, due to the current situation in Ukraine, a few participants were unable to travel to the event, so they were connected online to support their team. On the third day, the last Preliminary Rounds took place and the teams advancing to the Semi-Finals were announced.

On Friday, the final rounds of the semi-finals took place. In the evening of that day, we had the pleasure of welcoming everyone back to the Edmundsburg for the joint sponsor gala. We had dinner, exchanged ideas and laughed a lot.

On Saturday, the long-awaited final round finally took place. The nerves were already a bit on ice at this point. Since such an event cannot happen without an incident, the fire brigade suddenly appeared in front of the university. One of the lifts in the building had sent out an emergency call. So while the participants were standing in the pleading room holding their pleadings, the organisers ran through the building together with the fire brigade to find the faulty lift. Thankfully, it turned out that no one was in the lift and the participants did not notice anything about the operation.

On Saturday evening, everyone gathered at the Stiegel Brauwelt to celebrate this successful Moot Court and the winners. A lot of Salzburg beer was drunk and good Austrian food was eaten. Afterwards, we went out together, even with our panel members, to a club in the city.

On Sunday the event ended with a visit to a museum and a last lunch together.

ELSA Salzburg would like to thank you very much for the opportunity to co-organise such an event.

Written by Franziska Federspieler





# **RESULTS - WRITTEN SUBMISSIONS**

| Team | Co         | mplainant |        | R          | Final Total |        |        |
|------|------------|-----------|--------|------------|-------------|--------|--------|
| No.  | Panelist 1 | Penalties | Total  | Panelist 2 | Penalties   | Total  | Score  |
| 9    | 34.00      | 0.5       | 33.500 | 29.00      | 1.000       | 28.000 | 61.500 |
| 17   | 38.00      | 1         | 37.000 | 42.00      | 1.000       | 41.000 | 78.000 |
| 24   | 42.00      | 0         | 42.000 | 38.00      | 0.000       | 38.000 | 80.000 |
| 28   | 30.00      | 1         | 29.000 | 36.00      | 1.000       | 35.000 | 64.000 |
| 29   | 40.50      | 0         | 40.500 | 41.00      | 0.500       | 40.500 | 81.000 |
| 46   | 32.00      | 2.5       | 29.500 | 28.00      | 1.000       | 27.000 | 56.500 |
| 78   | 31.90      | 1         | 30.900 | 38.00      | 1           | 37.000 | 67.900 |

Based on their scores, Team 24 from the Graduate Institute of International and Development Studies (Switzerland) was awarded the prize for Best Complainant Written Submission (the Gabrielle Marceau Award), Team 17 from Westfällische Willhelms-Universität Münster (Germany) was awarded the prize for Best Respondent Written Submission (the Valerie Hughes Award), and Team 29 from National University "Kyiv-Mohyla Academy" was awarded the prize for Best Overall Written Submission.

#### **RESULTS - TEAM SCORES**

#### PRELIMINARY ROUNDS

The teams got to plead twice, once on behalf of the Complainant and once for the Respondent. Their score from the Oral Pleadings (60%) are then combined with their Written Submission score (40%) to give them an overall average score. The teams qualifying for the Semi-Finals are marked in green in the table below.

|          | Complaina |       |       |       |       | Respondent |       |       |       |        | ws      |        |       |
|----------|-----------|-------|-------|-------|-------|------------|-------|-------|-------|--------|---------|--------|-------|
| Team No. | P1        | P2    | Р3    | Total | P1    | P2         | Р3    | Total | OP    | OP 0.6 | average | WS 0.4 | Total |
| 9        | 32.00     | 33.00 | 30.00 | 31.67 | 44.00 | 42.00      | 45.00 | 43.67 | 25.11 | 15.07  | 30.75   | 12.30  | 27.37 |
| 17       | 37.00     | 28.00 | 38.00 | 34.33 | 23.00 | 37.00      | 26.00 | 28.67 | 21.00 | 12.60  | 39.00   | 15.60  | 28.20 |
| 24       | 30.00     | 33.00 | 27.00 | 30.00 | 27.00 | 25.00      | 26.00 | 26.00 | 18.67 | 11.20  | 40.00   | 16.00  | 27.20 |
| 28       | 41.00     | 44.00 | 42.00 | 42.33 | 34.00 | 35.00      | 32.00 | 33.67 | 25.33 | 15.20  | 32.00   | 12.80  | 28.00 |
| 29       | 43.00     | 39.00 | 45.00 | 42.33 | 42.00 | 41.00      | 45.00 | 42.67 | 28.33 | 17.00  | 40.50   | 16.20  | 33.20 |
| 46       | 24.00     | 16.00 | 24.00 | 21.33 | 25.00 | 24.00      | 21.00 | 23.33 | 14.89 | 8.93   | 28.25   | 11.30  | 20.23 |
| 78       | 30.00     | 26.00 | 29.00 | 28.33 | 27.00 | 29.00      | 20.00 | 25.33 | 17.89 | 10.73  | 33.95   | 13.58  | 24.31 |



#### **SEMI-FINALS**

Teams qualifying for the Grand Final of the Regional Round are marked in green in the table below.

|                    |       | Comp  | lainan | t      |         |       |       |       |       |       |
|--------------------|-------|-------|--------|--------|---------|-------|-------|-------|-------|-------|
| Team<br>No.        | P1    | P2    | Р3     | Total  | P1      | P2    | Р3    | Total | ws    | Total |
| Semi Final Round 1 |       |       |        |        |         |       |       |       |       |       |
| 29                 | 46.00 | 46.00 | 46.00  | 46.00  |         |       |       |       | 40.50 | 43.80 |
| 17                 |       |       |        |        | 34.00   | 32.00 | 40.00 | 35.33 | 39.00 | 36.80 |
|                    |       |       |        | Semi F | inal Ro | und 2 |       |       |       |       |
| 28                 | 43.00 | 42.00 | 45.00  | 43.33  |         |       |       |       | 32.00 | 38.80 |
| 9                  |       |       |        |        | 44.00   | 44.00 | 44.00 | 44.00 | 30.75 | 38.70 |

### **GRAND FINAL**

|      |       | Applicant |       |       |       |       |            |       |  |  |  |
|------|-------|-----------|-------|-------|-------|-------|------------|-------|--|--|--|
| Team | P1    | P2        | P3    | P4    | P5    | P6    | <b>P</b> 7 | Total |  |  |  |
| 28   | 40.00 | 42.00     | 41.00 | 41.00 | 45.00 | 37.00 | 43.00      | 41.29 |  |  |  |
|      |       |           |       |       |       |       |            |       |  |  |  |

|      |       | Respondent               |       |       |       |       |       |       |  |  |  |  |
|------|-------|--------------------------|-------|-------|-------|-------|-------|-------|--|--|--|--|
| Team | P1    | P1 P2 P3 P4 P5 P6 P7 Tot |       |       |       |       |       |       |  |  |  |  |
| 29   | 47.00 | 48.00                    | 44.00 | 46.00 | 47.00 | 44.00 | 45.00 | 45.86 |  |  |  |  |

Based on the scores, Team 29 from the National University "Kyiv-Mohyla Academy" (Ukraine) was declared the Winner of the First European Regional Round in Salzburg and Team 28 from Taras Shevchenko National University of Kyiv (Ukraine) was declared the Runner-Up.

# **RESULTS - INDIVIDUAL SCORES**

### PRELIMINARY ROUNDS

Only team members who pleaded as both Complainant and Respondent had the chance to compete for the Best Orator of the Regional Rounds. Individual scores in the table below:

| Team |                             |       | Compl | ainant |       |       | Respo | ondent |       | Best   |
|------|-----------------------------|-------|-------|--------|-------|-------|-------|--------|-------|--------|
| No.  | Team Members                | P1    | P2    | P3     | Total | P1    | P2    | Р3     | Total | Orator |
| 9    | Lukas Joop                  | 40.00 | 40.00 | 39.00  | 39.67 |       |       |        |       |        |
| 9    | Caroline Lange              | 30.00 | 29.00 | 28.00  | 29.00 |       |       |        |       |        |
| 9    | Tim Schwarzbach             | 30.00 | 25.00 | 25.00  | 26.67 | 43.00 | 40.00 | 41.00  | 41.33 | 34.00  |
| 9    | Ann Christin Reckel         |       |       |        |       | 47.00 | 44.00 | 42.00  | 44.33 |        |
| 17   | Katrin Reineke              | 36.00 | 28.00 | 30.00  | 31.33 | 24.00 | 20.00 | 38.00  | 27.33 | 29.33  |
| 17   | Aurelie Bliesener           | 35.00 | 24.00 | 21.00  | 26.67 | 29.00 | 22.00 | 37.00  | 29.33 | 28.00  |
| 17   | David Altmann               | 41.00 | 38.00 | 33.00  | 37.33 | 28.00 | 24.00 | 33.00  | 28.33 | 32.83  |
| 24   | Suhana Sehrawat             | 28.00 | 27.00 | 37.00  | 30.67 | 27.00 | 26.00 | 23.00  | 25.33 | 28.00  |
| 24   | Yash Arya                   | 24.00 | 27.00 | 27.00  | 26.00 | 24.00 | 29.00 | 26.00  | 26.33 | 26.17  |
| 28   | Solomiia Strenchak          | 41.00 | 43.00 | 40.00  | 41.33 | 28.00 | 33.00 | 32.00  | 31.00 | 36.17  |
| 28   | Anna Yakovenko              | 41.00 | 42.00 | 42.00  | 41.67 | 40.00 | 40.00 | 42.00  | 40.67 | 41.17  |
| 29   | Alisa Zelenko               | 39.00 | 44.00 | 44.00  | 42.33 | 38.00 | 42.00 | 45.00  | 41.67 | 42.00  |
| 29   | Yana Hordenko               | 45.00 | 48.00 | 46.00  | 46.33 | 43.00 | 43.00 | 45.00  | 43.67 | 45.00  |
| 46   | Cristian Neacsu             | 28.00 | 20.00 | 28.00  | 25.33 | 28.00 | 25.00 | 21.00  | 24.67 | 25.00  |
| 46   | Thyneesha Geysendorpher     | 23.00 | 16.00 | 26.00  | 21.67 |       |       |        |       |        |
| 46   | Georgiana Claudia Petcu     | 22.00 | 12.00 | 21.00  | 18.33 | 28.00 | 22.00 | 20.00  | 23.33 | 10.50  |
| 46   | Caitlin (Katinka) Verhoeven |       |       |        |       | 21.00 | 24.00 | 18.00  | 21.00 |        |
| 78   | Eirini Maniati              | 28.00 | 26.00 | 31.00  | 28.33 | 32.00 | 30.00 | 21.00  | 27.67 | 28.00  |
| 78   | Eugenia Auraam              | 25.00 | 33.00 | 30.00  | 29.33 | 26.00 | 28.00 | 20.00  | 24,67 | 27.00  |
| 78   | Fotios Ntinos               | 25.00 | 23.00 | 30.00  | 26.00 | 26.00 | 26.00 | 16.00  | 22,67 | 24.33  |

Based on the scores, Yana Hordenko from Team 29 from National University "Kyiv-Mohyla Academy" (Ukraine) was awarded the prize for Best Oralist of the Preliminary Rounds.



#### **SEMI-FINALS**

Semi-Finals only let teams plead on behalf of one party (Complainant or Respondent). Therefore, all the team members pleading during the Semi-Finals were eligible for the Best Orator of the Semi-Finals award.

| Team | Team Members  | Semi-Final 1 |       |       |       |  |  |  |
|------|---------------|--------------|-------|-------|-------|--|--|--|
| No.  | Team Members  | P1           | P2    | P3    | Score |  |  |  |
| 29   | Alisa Zelenko | 45.00        | 46.00 | 42.00 | 44.33 |  |  |  |
| 29   | Yana Hordenko | 47.00        | 47.00 | 46.00 | 46.67 |  |  |  |

| 17 | Aurelie Bliesener | 24.00 | 21.00 | 26.00 | 23.67 |
|----|-------------------|-------|-------|-------|-------|
| 17 | David Altmann     | 39.00 | 38.00 | 42.00 | 39.67 |
| 17 | Katrin Reineke    | 36.00 | 31.00 | 34.00 | 33.67 |

| Team | Team Members       | Semi-Final 2 |       |       |       |  |  |  |
|------|--------------------|--------------|-------|-------|-------|--|--|--|
| No.  | Team Members       | P1           | P2    | P3    | Score |  |  |  |
| 28   | Solomiia Strenchak | 45.00        | 43.00 | 40.00 | 42.67 |  |  |  |
| 28   | Anna Yakovenko     | 45.00        | 42.00 | 42.00 | 43.00 |  |  |  |

| I | 9 | Ann Christin Reckel | 44.00 | 45.00 | 42.00 | 43.67 |
|---|---|---------------------|-------|-------|-------|-------|
| I | 9 | Tim Schwarzbach     | 45.00 | 43.00 | 42.00 | 43.33 |

Based on the scores, Yana Hordenko from Team 29 from National University "Kyiv-Mohyla Academy" (Ukraine) was awarded the prize for Best Oralist of the Semi-Finals.

#### **GRAND FINAL**

Similar to the Semi-Finals, all the team members pleading during the Grand Final were eligible for the Best Orator of the Grand Final award.

| Team | Team Members       | P1    | P2    | P3    | P4    | P5    | P6    | <b>P</b> 7 | Total |
|------|--------------------|-------|-------|-------|-------|-------|-------|------------|-------|
| 28   | Solomiia Strenchak | 41.00 | 42.00 | 42.00 | 41.00 | 44.00 | 37.00 | 43.00      | 41.43 |
| 28   | Anna Yakovenko     | 40.00 | 42.00 | 42.00 | 42.00 | 44.00 | 37.00 | 43.00      | 41.43 |

| 29 | Alisa Zelenko | 47.00 | 49.00 | 46.00 | 46.00 | 47.00 | 45.00 | 45.00 | 46.43 |
|----|---------------|-------|-------|-------|-------|-------|-------|-------|-------|
| 29 | Yana Hordenko | 45.00 | 48.00 | 44.00 | 45.00 | 45.00 | 44.00 | 44.00 | 45.00 |

Based on the scores, Alisa Zelenko from Team 29 from National University "Kyiv-Mohyla Academy" (Ukraine) was awarded the prize for Best Oralist of the Grand Final of the First European Regional Round in Salzburg.





# SECOND EUROPEAN REGIONAL ROUND: BRNO

#### ABOUT THE REGIONAL ROUND

The sixth and final Regional Round of the 21<sup>st</sup> John H. Jackson Moot Court Competition was organised by ELSA Brno, between the 19<sup>th</sup> and 23<sup>rd</sup> of April 2023, in Brno, Czech Republic. From 8 countries, a total of 11 teams from the following universities participated in this Regional Round:

- **Team 8:** University of Zurich (Switzerland)
- **Team 21:** Catholic University of Leuven (Belgium)
- Team 23: University of Southern Denmark (Denmark)
- **Team 25:** University of Antwerp (Belgium)
- **Team 30:** University of Passau (Germany)
- **Team 44:** University of Geneva (Switzerland)
- Team 55: Aristotle University of Thessaloniki (Greece)
- Team 60: University of Cambridge (the United Kingdom)
- Team 71: Université Toulouse 1 Capitole (France)
- **Team 74:** Moldova State University (Moldova)
- **Team 87:** Université Paris 1 Panthéon-Sorbonne (France).

The Second European Regional Round in Brno was supported by 9 Panellists from all over the world, and we express our gratitude for their support and presence at the Regional Round: Robert Matic, Paul Picquado, Antigoni Matthaiou, Leonila Guglya, Mariia Shulha, Valentina Botello Léo, Weiwei Zhang, Gertrude Nimako-Boateng, and Bianca Isabella Ortiz.



### AN ORGANISER'S PERSPECTIVE

On Thursday 19 April 2023, participants from different European countries gathered for the Regional Round of the John H. Jackson Moot Court Competition in Brno, Czech Republic. Following the Covid-19 pandemic, the event took place physically from April 19 to April 23, 2023. Competitors were able to compete in individual rounds both at the UNESCO Heritage Hotel and the semi-final and final rounds at the Supreme Administrative Court building, giving participants the opportunity to experience the environment of a leading judicial institution.

The event was opened with a ceremony in the very centre of Brno. During the opening ceremony, participants were welcomed by the Organising Committee from ELSA Brno and Linnéa Regnell, Vice President for Competitions.

During the competition, teams presented their pleadings on behalf of both the plaintiff and the defendant. The panellists, who also came to Brno from various countries, primarily as representatives of the JHJMCC competition partners, well versed in the subject matter of the case, listened attentively to the pleadings, asked interesting questions of the oral presenters, evaluated their performance and provided valuable feedback. The panellists' evaluations, along with the results from the Written Submissions phase, determined which teams would advance to the Final Oral Round.



The event included a social programme to facilitate networking and relaxation for the participants. Experienced professionals shared their insights on advancing a legal career in an international environment. The event provided a platform for participants to learn about different aspects of legal education and culture, which enriched their overall experience.



The organisers would like to express their gratitude to the individuals and organisations who supported the successful delivery of this event. Their contributions and cooperation contributed to making the regional round of the John H. Jackson Moot Court Competition a memorable and rewarding experience for all participants.

# Written by Pavel Pěčonka, Head of Organising Committee of the Second European Regional Round in Brno



# **RESULTS - WRITTEN SUBMISSIONS**

| Team | Co         | mplainant |        | Ro         | Final Total |        |        |
|------|------------|-----------|--------|------------|-------------|--------|--------|
| No.  | Panelist 1 | Penalties | Total  | Panelist 2 | Penalties   | Total  | Score  |
| 8    | 29.00      | 1         | 28.000 | 37.00      | 0.500       | 36.500 | 64.500 |
| 21   | 41.50      | 1         | 40.500 | 41.00      | 1.000       | 40.000 | 80.500 |
| 23   | 36.00      | 0.5       | 35.500 | 22.00      | 0.500       | 21.500 | 57.000 |
| 25   | 26.00      | 0         | 26.000 | 30.00      | 0.000       | 30.000 | 56.000 |
| 30   | 39.00      | 3         | 36.000 | 32.00      | 4.000       | 28.000 | 64.000 |
| 44   | 28.50      | 2         | 26.500 | 35.00      | 2.500       | 32.500 | 59.000 |
| 55   | 16.50      | 1.5       | 15.000 | 38.00      | 2.000       | 36.000 | 51.000 |
| 60   | 34.00      | 0         | 34.000 | 35.00      | 0.000       | 35.000 | 69.000 |
| 71   | 17.00      | 0.5       | 16.500 | 21.00      | 1           | 20.000 | 36.500 |
| 74   | 33.00      | 2         | 31.000 | 30.00      | 2           | 28.000 | 59.000 |
| 87   | 28.50      | 4.5       | 24.000 | 23.00      | 0.5         | 22.500 | 46.500 |

Based on their scores, Team 21 from the Catholic University of Leuven (Belgium) took home all awards for the Written Submissions, and was awarded the prize for Best Complainant Written Submission (the Gabrielle Marceau Award), the prize for Best Respondent Written Submission (the Valerie Hughes Award), the prize for Best Overall Written Submission.

### **RESULTS - TEAM SCORES**

#### **PELIMINARY ROUNDS**

The teams got to plead twice, once on behalf of the Complainant and once for the Respondent. Their score from the Oral Pleadings (60%) are then combined with their Written Submission score (40%) to give them an overall average score. The teams qualifying for the Semi-Finals are marked in green in the table below.

|          |       | Comp  | lainant |       |       | Respo | ondent |       |       | 0006   | ws      |        | Total |
|----------|-------|-------|---------|-------|-------|-------|--------|-------|-------|--------|---------|--------|-------|
| Team No. | P1    | P2    | Р3      | Total | P1    | P2    | Р3     | Total | OP    | OP 0.6 | average | WS 0.4 |       |
| 8        | 31.00 | 25.00 | 25.00   | 27.00 | 31.00 | 34.00 | 34.00  | 33.00 | 30.00 | 18.00  | 32.25   | 12.90  | 30.90 |
| 21       | 36.00 | 39.00 | 37.00   | 37.33 | 44.00 | 43.00 | 42.00  | 43.00 | 40.17 | 24.10  | 44.75   | 17.90  | 42.00 |
| 23       | 32.00 | 31.00 | 31.00   | 31.33 | 29.00 | 28.00 | 23.00  | 26.67 | 29.00 | 17.40  | 28.50   | 11.40  | 28.80 |
| 25       | 29.00 | 22.00 | 29.00   | 26.67 | 26.00 | 26.00 | 29.00  | 27.00 | 26.83 | 16.10  | 28.00   | 11.20  | 27.30 |
| 30       | 32.00 | 30.00 | 26.00   | 29.33 | 48.00 | 45.00 | 44.00  | 45.67 | 37.50 | 22.50  | 32.00   | 12.80  | 35.30 |
| 44       | 28.00 | 27.00 | 31.00   | 28.67 | 28.00 | 42.00 | 41.00  | 37.00 | 32.83 | 19.70  | 29.50   | 11.80  | 31.50 |
| 55       | 16.00 | 18.00 | 16.00   | 16.67 | 19.00 | 18.00 | 18.00  | 18.33 | 17.50 | 10.50  | 25.50   | 10.20  | 20.70 |
| 60       | 34.00 | 30.00 | 36.00   | 33.33 | 34.00 | 35.00 | 22.00  | 30.33 | 31.83 | 19.10  | 34.50   | 13.80  | 32.90 |
| 71       | 10.00 | 15.00 | 13.00   | 12.67 | 15.00 | 14.00 | 15.00  | 14.67 | 13.67 | 8.20   | 18.25   | 7.30   | 15.50 |
| 74       | 23.00 | 39.00 | 37.00   | 33.00 | 29.00 | 31.00 | 27.00  | 29.00 | 31.00 | 18.60  | 29.50   | 11.80  | 30.40 |
| 87       | 16.00 | 17.00 | 19.00   | 17.33 | 20.00 | 27.00 | 18.00  | 21.67 | 19.50 | 11.70  | 23.25   | 9.30   | 21.00 |



# **SEMI-FINALS**

Teams qualifying for the Grand Final of the Regional Round are marked in green in the table below.

|             |                    | Comp  | lainan | t      |         | R      | espon | lent  |       |       |
|-------------|--------------------|-------|--------|--------|---------|--------|-------|-------|-------|-------|
| Team<br>No. | P1                 | P2    | Р3     | Total  | P1      | P2     | Р3    | Total | ws    | Total |
|             | Semi Final Round 1 |       |        |        |         |        |       |       |       |       |
| 21          | 45.00              | 42.00 | 45.00  | 44.00  |         |        |       |       | 44.75 | 44.30 |
| 44          |                    |       |        |        | 36.00   | 36.00  | 38.00 | 36.67 | 29.50 | 33.80 |
|             |                    |       |        | Semi F | inal Ro | ound 2 |       |       |       |       |
| 30          | 27.00              | 27.00 | 27.00  | 27.00  |         |        |       |       | 32.00 | 29.00 |
| 60          |                    |       |        |        | 41.00   | 41.00  | 37.00 | 39.67 | 34.50 | 37.60 |

#### **GRAND FINAL**

|      |       | Respondent                 |       |       |       |       |       |       |  |  |  |  |
|------|-------|----------------------------|-------|-------|-------|-------|-------|-------|--|--|--|--|
| Team | P1    | P1 P2 P3 P4 P5 P6 P7 Total |       |       |       |       |       |       |  |  |  |  |
| 21   | 45.00 | 41.00                      | 41.00 | 46.00 | 43.00 | 44.00 | 40.00 | 42.86 |  |  |  |  |

|      |       | Applicant                  |       |       |       |       |       |       |  |  |  |  |
|------|-------|----------------------------|-------|-------|-------|-------|-------|-------|--|--|--|--|
| Team | P1    | P1 P2 P3 P4 P5 P6 P7 Total |       |       |       |       |       |       |  |  |  |  |
| 60   | 35.00 | 34.00                      | 33.00 | 34.00 | 39.00 | 35.00 | 36.00 | 35.14 |  |  |  |  |

Based on the scores, Team 21 from the Catholic University of Leuven (Belgium) was declared Winner of the Second European Regional Round in Brno.

# **RESULTS - INDIVIDUAL SCORES**

#### **PELIMINARY ROUNDS**

Only team members who pleaded as both Complainant and Respondent had the chance to compete for the Best Orator of the Regional Rounds. Individual scores in the table below:

| Team |                              |       | Compl | ainant |       |       | Respo | ondent |       | Best   |
|------|------------------------------|-------|-------|--------|-------|-------|-------|--------|-------|--------|
| No.  | Team Members                 | P1    | P2    | P3     | Total | P1    | P2    | Р3     | Total | Orator |
| 8    | Anita Vassalli               | 33.00 | 27.00 | 20.00  | 26.67 | 32.00 | 34.00 | 33.00  | 33.00 | 29.83  |
| 8    | Viktoria Guido               |       |       |        |       | 27.00 | 32.00 | 34.00  | 31.00 |        |
| 8    | Giulia Hiddink               | 29.00 | 21.00 | 18.00  | 22,67 | 32.00 | 35.00 | 35.00  | 34.00 | 28.33  |
| 8    | Maria Consuelo Häni          | 27.00 | 23.00 | 27.00  | 25.67 |       |       |        |       |        |
| 21   | Kalinka Drewello             | 33.00 | 39.00 | 34.00  | 35.33 | 43.00 | 43.00 | 40.00  | 42.00 | 38.67  |
| 21   | Liselot Roelandt             | 28.00 | 37.00 | 31.00  | 32.00 | 43.00 | 41.00 | 36.00  | 40.00 | 36.00  |
| 21   | Christope Swinnen            | 35.00 | 41.00 | 37.00  | 37.67 | 48.00 | 45.00 | 44.00  | 45.67 | 41.67  |
| 23   | Hannah Fink Nielsen          | 30.00 | 30.00 | 27.00  | 29.00 | 18.00 | 28.00 | 31.00  | 25.67 | 27.33  |
| 23   | Andreas Lindegaard Halkjaer  | 31.00 | 32.00 | 36.00  | 33.00 | 24.00 | 25.00 | 22.00  | 23.67 | 28.33  |
| 23   | Mille Danielsen Langhave     | 28.00 | 28.00 | 28.00  | 28.00 | 29.00 | 27.00 | 31.00  | 29.00 | 28.50  |
| 25   | Nour El Alaoui               | 23.00 | 24.00 | 32.00  | 26.33 | 25.00 | 26.00 | 29.00  | 26.67 | 26.50  |
| 25   | Friedrich Trende             | 33.00 | 28.00 | 34.00  | 31.67 | 27.00 | 27.00 | 29.00  | 27.67 | 29.67  |
| 25   | Louise Lepercq               | 25.00 | 14.00 | 22.00  | 20.33 | 26.00 | 24.00 | 29.00  | 26.33 | 23.33  |
| 30   | Sofia Jaworski de Sá Riechi  | 26.00 | 24.00 | 20.00  | 23.33 |       |       |        |       |        |
| 30   | Luize Liebsch Kestring       | 40.00 | 35.00 | 26.00  | 33.67 | 46.00 | 46.00 | 43.00  | 45.00 | 39.33  |
| 30   | Luana Moratelli Orofino      | 31.00 | 32.00 | 27.00  | 30.00 | 46.00 | 46.00 | 42.00  | 44.67 | 37.33  |
| 30   | Leonardo Matschulat          |       |       |        |       | 48.00 | 48.00 | 45.00  | 47.00 |        |
| 44   | Siyi Wang                    | 29.00 | 25.00 | 31.00  | 28.33 | 41.00 | 28.00 | 40.00  | 36.33 | 16.33  |
| 44   | Kira Reitemeier              | 33.00 | 33.00 | 31.00  | 32.33 | 42.00 | 30.00 | 41.00  | 37.67 | 35.00  |
| 44   | Philipraja Anthonponrajkumar |       |       |        |       | 35.00 | 24.00 | 39.00  | 32.67 |        |
| 44   | Nomungerel Jamsranjav        | 26.00 | 23.00 | 31.00  | 26.67 |       |       |        |       |        |
| 55   | Amfitriti Tasopoulou         | 13.00 | 12.00 | 17.00  | 14.00 | 21.00 | 21.00 | 20.00  | 20.67 | 17.33  |
| 55   | Maria Mertzimeki             | 10.00 | 10.00 | 17.00  | 12.33 | 15.00 | 12.00 | 12.00  | 13.00 | 12.67  |
| 55   | Sofiya Safarova              | 28.00 | 20.00 | 19.00  | 22.33 | 19.00 | 25.00 | 25.00  | 23.00 | 22.67  |
| 60   | David Lee                    | 36.00 | 32.00 | 38.00  | 35.33 | 31.00 | 29.00 | 27.00  | 29.00 | 32.17  |
| 60   | Kushi                        | 32.00 | 33.00 | 32.00  | 32.33 | 37.00 | 36.00 | 22.00  | 31.67 | 32.00  |
| 60   | Eleen Garg                   | 28.00 | 30.00 | 30.00  | 29.33 | 35.00 | 36.00 | 21.00  | 30.67 | 30.00  |
| 71   | Pavel Kvashnin               | 9.00  | 15.00 | 14.00  | 12.67 | 14.00 | 13.00 | 16.00  | 14.33 | 13.50  |
| 71   | Marie Barrera                | 8.00  | 15.00 | 13.00  | 12.00 | 12.00 | 15.00 | 12.00  | 13.00 | 12.50  |

Based on the scores, Christophe Swinnen from Team 21 from the Catholic University of Leuven (Belgium) was awarded the prize for Best Oralist of the Preliminary Rounds.



#### **SEMI-FINALS**

Semi-Finals only let teams plead on behalf of one party (Complainant or Respondent). Therefore, all the team members pleading during the Semi-Finals were eligible for the Best Orator of the Semi-Finals award.

| Team | Team Members       | Semi-Final 1 |       |       |       |  |  |  |
|------|--------------------|--------------|-------|-------|-------|--|--|--|
| No.  | Team Members       | P1           | P2    | P3    | Score |  |  |  |
| 21   | Katinka Drewello   | 43.00        | 41.00 | 41.00 | 41.67 |  |  |  |
| 21   | Liselot Roelandt   | 44.00        | 40.00 | 43.00 | 42.33 |  |  |  |
| 21   | Christophe Swinnen | 47.00        | 46.00 | 46.00 | 46.33 |  |  |  |

| 44 | Siyi Wang             | 36.00 | 34.00 | 38.00 | 36.00 |
|----|-----------------------|-------|-------|-------|-------|
| 44 | Nomungerel Jamsranjav | 31.00 | 31.00 | 36.00 | 32.67 |
| 44 | Kira Reitemeier       | 40.00 | 41.00 | 41.00 | 40.67 |

| Team | Team Members            | Semi-Final 2 |       |       |       |  |  |  |
|------|-------------------------|--------------|-------|-------|-------|--|--|--|
| No.  | Team Members            | P1           | P2    | P3    | Score |  |  |  |
| 30   | Leonardo Matschulat     | 29.00        | 26.00 | 29.00 | 28.00 |  |  |  |
| 30   | Luize Liebsch Kestring  | 33.00        | 26.00 | 35.00 | 31.33 |  |  |  |
| 30   | Luana Moratelli Orofino | 25.00        | 25.00 | 23.00 | 24.33 |  |  |  |

| 60 | David Lee  | 42.00 | 40.00 | 33.00 | 16.43 |
|----|------------|-------|-------|-------|-------|
| 60 | Kushi      | 44.00 | 33.00 | 43.00 | 17.14 |
| 60 | Eleen Garg | 38.00 | 30.00 | 35.00 | 14.71 |

Christophe Swinnen from Team 21 from the Catholic University of Leuven (Belgium) was awarded the prize for Best Oralist of the Semi-Finals.

#### **GRAND FINAL**

Similar to the Semi-Finals, all the team members pleading during the Grand Final were eligible for the Best Orator of the Grand Final award.

| Team | Team Members | P1    | P2    | P3    | P4    | P5    | P6    | <b>P</b> 7 | Total |
|------|--------------|-------|-------|-------|-------|-------|-------|------------|-------|
| 60   | David Lee    | 34.00 | 32.00 | 33.00 | 35.00 | 39.00 | 34.00 | 34.00      | 34.43 |
| 60   | Kushi        | 36.00 | 38.00 | 32.00 | 32.00 | 39.00 | 34.00 | 35.00      | 35.14 |
| 60   | Eleen Garg   | 35.00 | 37.00 | 33.00 | 35.00 | 39.00 | 36.00 | 38.00      | 36.14 |

| 21 | Katinka Drewello   | 46.00 | 40.00 | 41.00 | 46.00 | 41.00 | 44.00 | 39.00 | 42.43 |
|----|--------------------|-------|-------|-------|-------|-------|-------|-------|-------|
| 21 | Liselot Roelandt   | 41.00 | 38.00 | 37.00 | 42.00 | 38.00 | 42.00 | 38.00 | 39.43 |
| 21 | Christophe Swinnen | 50.00 | 43.00 | 45.00 | 48.00 | 45.00 | 46.00 | 43.00 | 45.71 |

Based on the scores, Christophe Swinnen from Team 21 from the Catholic University of Leuven (Belgium) was awarded the prize for Best Oralist of the Grand Final of the Second European Regional Round in Brno.





### **FINAL ORAL ROUND**

# QUALIFICATION

24 teams qualify for the Final Oral Round and according with the Rules of the JHJMCC, the International Board of ELSA shall determine the number of teams qualifying from each round. However, at least the 2 best teams from each Regional Round qualify for the Final Oral Round. The International Board of ELSA took a number of different factors into consideration, for example diversity from the Regional Rounds, as well as the number of teams competing at each Regional Round.

This year, the number of qualifying teams from each Regional Round were as follows:

- 1. East Asia and Oceania: 4
- 2. West and South Asia: 5
- 3. Africa: 4
- 4. All-American: 4
- 5. First European in Salzburg: 3
- 6. Second European in Brno: 4

The participating universities in the Final Oral Round was as follows:

- **Team 1** Singapore Management University (Singapore
- **Team 2** Rhodes University (South Africa)
- Team 3 FGV Direito SP Escola de Direito de São Paulo (Brazil)
- **Team 13** National University of Singapore (Singapore)
- Team 15 West Bengal National University of Juridical Sciences (India)
- **Team 16** Queen's University (Canada)
- **Team 17** Westfällische Willhelms-Universität Münster (Germany)
- **Team 21** Catholic University (KU) Leuven (Belgium)
- Team 22 Georgetown University (USA)
- **Team 26** University of Ottawa (Canada)
- Team 28 Taras Shevchenko National University of Kyiv (Ukraine)
- Team 29 National University "Kyiv-Mohyla Academy" (Ukraine)
- **Team 30** University of Passau (Germany)
- Team 33 Lloyd Law College (CCS University) Prof. (Dr.) Mohd. Salim (India)
- Team 35 National Law University Delhi (India)
- Team 44 University of Geneva (Switzerland)
- Team 53 Ateneo de Manila University (Philippines)
- **Team 60** University of Cambridge (United Kingdom)
- **Team 68** Jindal Global University (India)
- Team 72 University of Professional Studies, Accra (UPSA) (Ghana)





# JOHNHJACKSONMOOT.ELSA.ORG

- **Team** 77 Kabarak University (Kenya)
- Team 83 National Law Institute University, Bhopal, Madhya Pradesh (India)
- **Team 85** University of Philippines (Philippines)
- **Team 91** Strathmore University (Kenya)





# THE FINAL ORAL ROUND

The Final Oral Round of the 21<sup>st</sup> John H. Jackson Moot Court Competition took place in Geneva between 13 and 17 of June 2023. The best 24 teams from the Regional Rounds qualified to compete in this final stage of the Competition.

On the first day, the 13<sup>th</sup> of June, ELSA welcomed the participants to the World Trade Organization for the Opening Ceremony and Welcome Reception. The Opening Ceremony was hosted in Room W and was opened by Ambassador Petter Ølberg (Norway), Chair of the Dispute Settlement Body. Following an opening speech, ELSA International proceeded with the drawing of order of the pleadings for the Preliminary Rounds. The day concluded with a Welcome Reception in the Atrium of the WTO with an aperitif and some drinks.



During the second and third day (14<sup>th</sup> & 15<sup>th</sup> June) the teams competed in the Preliminary Rounds of the Competition, pleading on behalf of the Complainant and Respondent. The Preliminary Rounds took place at the Geneva Graduate Institute where the teams also enjoyed their lunch and coffee breaks provided by IHEID Events. Thank you to both for hosting us and providing state of the art facilities for the pleadings.

On the third day, as a result of the scores from the Written Submissions and the teams' scores from the Preliminary Rounds, the 8 teams qualifying for the Quarter-Finalists were announced at the Geneva Graduate Institute. The following day – the 16<sup>th</sup> of June – was filled with pleadings and networking events. In the morning, the first and second Quarter-Final took place at the World Trade Organization. Lunch was served at the Gallery of the WTO and was combined with a Sponsors' Fair. Here, the students got the chance to meet with the sponsors and supporters of the Competition and talk about future academic and professional career paths available to them. We would like to thank our supporters from Van Bael and Bellis, Akin, Steptoe, Baker & McKenzie, Sidley, Singapore Management University, Georgetown University, the World Trade Institute, and the European Public Law Organization for joining us and for providing this opportunity for our participants.





During the Sponsors' Fair, and as a surprise guest, the Her Excellency and Director-General of the World Trade Organization Ngozi Okonjo-Iweala, met with the students and provided them with encouraging words. Thank you to Her Excellency and Director-General for joining us.



The afternoon continued with Quarter-Final 3 and 4 and concluded with the announcement of the Semi-Finalists who were to compete the next day.

On the 5<sup>th</sup> and final day of the Final Oral Round, the Semi-Finals started in the morning at the World Trade Organization. During lunch, which was served in the Atrium, the Grand Finalists were announced. After some time of preparations, we welcomed the two finalist teams, the Panel, and spectators to the Grand Final in Room W. We welcomed a highly esteemed Panel lead by the Chairperson Professor Peter van den Bossche. With him on the Panel were Directorate-General for Trade of the European Commission Lothar Ehring, the Case Author of the 21<sup>st</sup> edition, Pramiti Parwani, Director of the Intellectual Property Division of the World Trade Organization Anthony Taubman, Deputy Senior State Counsel at Attorney-General's Chambers in Singapore Deena Bajrai, Senior Associate at Van Bael and Bellis Tetyana Payosova, and Associate at Van Bael and Bellis and Academic Board Member of the John H. Jackson Moot Court Competition Victor Crochet.

During deliberation, the teams and spectators could enjoy a drink and aperitif on the terrace of the WTO. They were then called back to Room W, where certificates of participation were handed out with the help of Professor Gabrielle Marceau. All the awards were then presented with the Winner and Runner-Up being announced by Professor Peter van den Bossche (you can read more about the awards being handed out under the Results section of this report).

In the evening, the Final Oral Round of the 21<sup>st</sup> John H. Jackson Moot Court Competition concluded with the Closing Dinner where all participants and invitees could enjoy a three course dinner at Hotel Beau Rivage – the place where the Opening of the very first John H. Jackson Moot Court Competition took place – wrapping up another successful edition.



#### **PANELLISTS**

For the 21<sup>st</sup> edition, we made a conscious effort to include Panellists from all over the world. We invited Panellists that had helped with the Written Submissions scoring and Panellists that had attended and supported the Regional Rounds. We are really happy to have welcomed a great number of 60 Panellists to Geneva and we would like to express our sincerest gratitude to each and every one of them. No matter if you travelled far or call Geneva your home, we appreciate you joining the Final Oral Round where your presence helped to further educate and train future WTO lawyers.

The Panellists: Alejandro Jaramillo, Alexandre Genest, Altagracia Cuevas-Arthur, Anastasia Smirnova, Anna Caroline Müller, Antony Taubman, Cherise Valles, Christian Lau, Claude Chase, Clotide du Parc, Deena Bajrai, Deepak Raju, Gracia Marin Duran, Elli Zachari, Erik Kvarchiya, Gerard Penalosa, Gertrude Nimako-Boateng, Hannes Sigurgeirsson, Harrison Mbori, Harsh Gursahani, Hayley Ryerson, Jenya Grigorova, Joel Trahtman, Jorge Castro, Laia Roxane Guardiola, Lothar Ehring, Maria Alcover, Maria J. Pereyra, Mariela de Amstalden, Mariia Shulha, Marisa Goldstein, Miguel Villamizar, Olesia Kryvetska, Ozlem Canbeldek, Paul Piquado, Peter van den Bossche, Pramiti Parwani, Yuka Fukunaga, Rambod Behbodi, Robert Matic, Sagnik Sinha, Santanu Mukherjee, Serge Pannatier, Sergey Tymma, Slava Opeida, Stella Perantakou, Tania Parcero Herrera, Tatia Nikvashvilli, Tetyana Payosova, Thomas WK Wong, Urvi Tembey, Victor Crochet, Victoria Donaldson, Wan Mohd Asnur bin Wan Jantan, Wei Wei Zhang, Yannick Trudel, and Yuka Fukunaga.







# **RESULTS - WRITTEN SUBMISSIONS**

For the 21<sup>st</sup> edition, ELSA decided to introduce a second round of scoring of the Written Submissions for the teams qualifying to the Final Oral Round in Geneva. The idea was to have multiple people score the same submission to create a better balance between scoring and to mitigate the human factor of scoring.

The scoring was done according to the same criteria as the first round. The score used during the Final Oral Round and to determine the awards for the Final Oral Round was the average score from the two scoring rounds.

| Team | C           | omplainant  |         | R           | Respondent  |         | Final Total |
|------|-------------|-------------|---------|-------------|-------------|---------|-------------|
| No.  | Panellist 1 | Panellist 2 | Average | Panellist 1 | Panellist 2 | Average | Score       |
| 1    | 35.70       | 40.75       | 38.225  | 45.50       | 33.50       | 39.500  | 38.863      |
| 2    | 31.50       | 33.25       | 32.375  | 26.00       | 31.00       | 28.500  | 30.438      |
| 3    | 29.50       | 35.50       | 32.500  | 30.50       | 42.50       | 36.500  | 34.500      |
| 13   | 37.50       | 39.50       | 38.500  | 45.50       | 45.25       | 45.375  | 41.938      |
| 15   | 43.00       | 39.00       | 41.000  | 46.50       | 32.50       | 39.500  | 40.250      |
| 16   | 37.00       | 31.00       | 34.000  | 43.50       | 36.50       | 40.000  | 37.000      |
| 17   | 37.00       | 34.00       | 35.500  | 41.00       | 36.00       | 38.500  | 37.000      |
| 21   | 40.50       | 37.00       | 38.750  | 40.00       | 31.00       | 35.500  | 37.125      |
| 22   | 43.00       | 36.00       | 39.500  | 40.50       | 37.00       | 38.750  | 39.125      |
| 26   | 41.00       | 43.00       | 42.000  | 44.00       | 49.00       | 46.500  | 44.250      |
| 28   | 29.00       | 34.00       | 31.500  | 35.00       | 40.00       | 37.500  | 34.500      |
| 29   | 40.50       | 37.50       | 39.000  | 40.50       | 38.50       | 39.500  | 39.250      |
| 30   | 36.00       | 23.50       | 29.750  | 28.00       | 33.50       | 30.750  | 30.250      |
| 33   | 34.00       | 31.00       | 32.500  | 46.50       | 43.50       | 45.000  | 38.750      |
| 35   | 27.50       | 40.50       | 34.000  | 45.50       | 38.50       | 42.000  | 38.000      |
| 44   | 26.50       | 24.00       | 25.250  | 32.50       | 27.50       | 30.000  | 27.625      |
| 53   | 40.00       | 28.50       | 34.250  | 31.50       | 23.50       | 27.500  | 30.875      |
| 60   | 34.00       | 29.50       | 31.750  | 35.00       | 43.50       | 39.250  | 35.500      |
| 68   | 34.50       | 28.50       | 31.500  | 34.50       | 31.50       | 33.000  | 32.250      |
| 72   | 32.50       | 10.50       | 21.500  | 35.50       | 19.50       | 27.500  | 24.500      |
| 77   | 36.00       | 34.00       | 35.000  | 36.50       | 31.50       | 34.000  | 34.500      |
| 83   | 38.00       | 43.00       | 40.500  | 30.50       | 27.00       | 28.750  | 34.625      |
| 85   | 33.00       | 46.00       | 39.500  | 40.00       | 45.00       | 42.500  | 41.000      |
| 91   | 30.50       | 24.00       | 27.250  | 42.00       | 38.00       | 40.000  | 33.625      |

Based on the scores, Team 26 from University of Ottawa (Canada) was awarded all prizes for the Written Submissions, taking home the awards for Best Complainant Written Submission (the Gabrielle Marceau Award), Best Respondent Written Submission (the Valerie Hughes Award), and Best Overall Written Submission of the Final Oral Round.



# **RESULTS - TEAM SCORES**

#### PRELIMINARY ROUNDS

The teams got to plead twice, once on behalf of the Complainant and once for the Respondent. Their score from the Oral Pleadings (60%) are then combined with their Written Submission score (40%) to give them an overall average score. The teams qualifying for the Quarter-Finals are marked in green in the second table (ranking) below:

|      |       |       | Com   | plainant |       |          |       |       | Res   | pondent |       |          |       |
|------|-------|-------|-------|----------|-------|----------|-------|-------|-------|---------|-------|----------|-------|
| Team | P1    | P2    | P3    | Total    | WS    | Combined | P1    | P2    | P3    | Total   | WS    | Combined | Total |
| 1    | 38.00 | 40.00 | 44.00 | 40.67    | 38.23 | 39.69    | 36.00 | 41.00 | 42.00 | 39.67   | 39.50 | 39.60    | 39.65 |
| 2    | 30.00 | 30.00 | 28.00 | 29.33    | 32.38 | 30.55    | 23.00 | 31.00 | 24.00 | 26.00   | 28.50 | 27.00    | 28.78 |
| 3    | 30.00 | 29.00 | 28.00 | 29.00    | 32.50 | 30.40    | 37.00 | 36.00 | 37.00 | 36.67   | 36.50 | 36.60    | 33.50 |
| 13   | 39.00 | 39.00 | 40.00 | 39.33    | 38.50 | 39.00    | 42.00 | 42.00 | 42.00 | 42.00   | 45.38 | 43.35    | 41.18 |
| 15   | 35.00 | 37.00 | 34.00 | 35.33    | 41.00 | 37.60    | 45.00 | 45.00 | 49.00 | 46.33   | 39.50 | 43.60    | 40.60 |
| 16   | 29.00 | 31.00 | 26.00 | 28.67    | 34.00 | 30.80    | 42.00 | 38.00 | 40.00 | 40.00   | 40.00 | 40.00    | 35.40 |
| 17   | 28.00 | 24.00 | 31.00 | 27.67    | 35.50 | 30.80    | 28.00 | 38.00 | 34.00 | 33.33   | 38.50 | 35.40    | 33.10 |
| 21   | 38.00 | 34.00 | 32.00 | 34.67    | 38.75 | 36.30    | 45.00 | 40.00 | 43.00 | 42.67   | 35.50 | 39.80    | 38.05 |
| 22   | 23.00 | 38.00 | 20.00 | 27.00    | 39.50 | 32.00    | 44.00 | 43.00 | 47.00 | 44.67   | 38.75 | 42.30    | 37.15 |
| 26   | 43.00 | 43.00 | 43.00 | 43.00    | 42.00 | 42.60    | 35.50 | 36.00 | 32.00 | 34.50   | 46.50 | 39.30    | 40.95 |
| 28   | 34.00 | 37.00 | 29.00 | 33.33    | 31.50 | 32.60    | 42.00 | 40.00 | 34.00 | 38.67   | 37.50 | 38.20    | 35.40 |
| 29   | 44.00 | 40.00 | 38.00 | 40.67    | 39.00 | 40.00    | 37.00 | 39.00 | 45.00 | 40.33   | 39.50 | 40.00    | 40.00 |
| 30   | 39.00 | 39.00 | 37.00 | 38.33    | 29.75 | 34.90    | 33.00 | 35.00 | 41.00 | 36.33   | 30.75 | 34.10    | 34.50 |
| 33   | 33.00 | 36.00 | 34.00 | 34.33    | 32.50 | 33.60    | 30.00 | 35.00 | 27.00 | 30.67   | 45.00 | 36.40    | 35.00 |
| 35   | 39.00 | 43.00 | 38.00 | 40.00    | 34.00 | 37.60    | 27.00 | 34.00 | 30.00 | 30.33   | 42.00 | 35.00    | 36.30 |
| 44   | 27.00 | 25.00 | 35.00 | 29.00    | 25.25 | 27.50    | 34.00 | 37.00 | 35.00 | 35.33   | 30.00 | 33.20    | 30.35 |
| 53   | 47.00 | 39.00 | 42.00 | 42.67    | 34.25 | 39.30    | 31.00 | 32.00 | 30.00 | 31.00   | 27.50 | 29.60    | 34.45 |
| 60   | 40.00 | 39.00 | 42.00 | 40.33    | 31.75 | 36.90    | 39.00 | 36.00 | 34.00 | 36.33   | 39.25 | 37.50    | 37.20 |
| 68   | 42.00 | 43.00 | 45.00 | 43.33    | 31.50 | 38.60    | 39.00 | 40.00 | 34.00 | 37.67   | 33.00 | 35.80    | 37.20 |
| 72   | 21.50 | 22.00 | 21.00 | 21.50    | 21.50 | 21.50    | 28.00 | 27.00 | 30.00 | 28.33   | 27.50 | 28.00    | 24.75 |
| 77   | 35.00 | 31.00 | 38.00 | 34.67    | 35.00 | 34.80    | 44.00 | 45.00 | 47.00 | 45.33   | 34.00 | 40.80    | 37.80 |
| 83   | 34.00 | 29.00 | 29.00 | 30.67    | 40.50 | 34.60    | 33.00 | 36.00 | 33.00 | 34.00   | 28.75 | 31.90    | 33.25 |
| 85   | 34.00 | 40.00 | 35.00 | 36.33    | 39.50 | 37.60    | 45.00 | 44.00 | 42.00 | 43.67   | 42.50 | 43.20    | 40.40 |
| 91   | 49.00 | 48.00 | 48.50 | 48.50    | 27.25 | 40.00    | 33.00 | 40.00 | 37.00 | 36.67   | 40.00 | 38.00    | 39.00 |

The scores continue on the next page.



| Rank | Team No. | Score |
|------|----------|-------|
| 1    | 13       | 41.18 |
| 2    | 26       | 40.95 |
| 3    | 15       | 40.60 |
| 4    | 85       | 40.40 |
| 5    | 29       | 40.00 |
| 6    | 1        | 39.65 |
| 7    | 91       | 39.00 |
| 8    | 21       | 38.05 |
| 9    | 77       | 37.80 |
| 10   | 60       | 37.20 |
| 11   | 68       | 37.20 |
| 12   | 22       | 37.15 |
| 13   | 35       | 36.30 |
| 14   | 28       | 35.40 |
| 15   | 16       | 35.40 |
| 16   | 33       | 35.00 |
| 17   | 30       | 34.50 |
| 18   | 53       | 34.45 |
| 19   | 3        | 33.50 |
| 20   | 83       | 33.25 |
| 21   | 17       | 33.10 |
| 22   | 44       | 30.35 |
| 23   | 2        | 28.78 |
| 24   | 72       | 24.75 |

Based on their scores the following teams qualified for the Quarter-Finals:

- 1. **Team 1** from Singapore Management University (Singapore)
- 2. **Team 13** from the National University of Singapore (Singapore)
- 3. Team 15 from West Bengal National University of Juridical Sciences (India)
- 4. Team 21 from Catholic University of Leuven (Belgium)
- 5. **Team 26** from University of Ottawa (Canada)
- 6. Team 29 from National University "Kyiv-Mohyla Academy" (Ukraine)
- 7. **Team 85** from University of Philippines (Philippines)
- 8. **Team 91** from Strathmore University (Kenya)





#### **QUARTER-FINALS**

The 4 teams qualifying for the Semi-Finals are marked in green in the table below:

|             |       |       | Com   | plaint |       |         |       |       | Resp  | onden | t     |       |       |       |
|-------------|-------|-------|-------|--------|-------|---------|-------|-------|-------|-------|-------|-------|-------|-------|
| Team<br>No. | P1    | P2    | Р3    | P4     | P5    | Total   | P1    | P2    | Р3    | P4    | P5    | Total | ws    | Total |
|             |       |       |       |        | (     | Quarter | Final | Round | 1     |       |       |       |       |       |
| 13          | 41.00 | 39.00 | 40.00 | 40.00  | 40.00 | 40.00   |       |       |       |       |       |       | 41.94 | 40.78 |
| 21          |       |       |       |        |       |         | 46.00 | 43.00 | 42.00 | 43.00 | 42.00 | 43.20 | 37.13 | 40.77 |
|             |       |       |       |        | (     | Quarter | Final | Round | 2     |       |       |       |       |       |
| 26          | 43.00 | 41.00 | 42.00 | 38.00  | 38.33 | 40.47   |       |       |       |       |       |       | 44.25 | 41.98 |
| 91          |       |       |       |        |       |         | 38.00 | 36.00 | 38.00 | 44.00 | 35.00 | 38.20 | 33.63 | 36.37 |
|             |       |       |       |        | (     | Quarter | Final | Round | 3     |       |       |       |       |       |
| 1           | 43.00 | 44.00 | 46.00 | 42.00  | 47.00 | 44.40   |       |       |       |       |       |       | 38.86 | 42.19 |
| 15          |       |       |       |        |       |         | 44.00 | 46.00 | 42.00 | 42.00 | 43.00 | 43.40 | 40.25 | 42.14 |
|             |       |       |       |        | (     | Quarter | Final | Round | 4     |       |       |       |       |       |
| 85          | 45.00 | 42.00 | 44.00 | 40.00  | 44.00 | 43.00   |       |       |       |       |       |       | 41.00 | 42.20 |
| 29          |       |       |       |        |       |         | 42.00 | 36.00 | 40.00 | 31.00 | 38.00 | 37.40 | 39.25 | 38.14 |

Based on their scores, Team 13 from the National University of Singapore (Singapore), Team 26 from University of Ottawa (Canada), Team 1 from Singapore Management University (Singapore) and Team 85 from the University of Philippines (Philippines) qualified for the Semi-Finals.

#### **SEMI-FINALS**

The 2 teams qualifying for the Grand Final are marked in green in the table below:

|      |       |       |       | Comp  | plainar | nt    |       |        |         |        |       | R     | espond | lent  |       |       |       |       |
|------|-------|-------|-------|-------|---------|-------|-------|--------|---------|--------|-------|-------|--------|-------|-------|-------|-------|-------|
| Team | P1    | P2    | P3    | P4    | P5      | P6    | P7    | Total  | P1      | P2     | P3    | P4    | P5     | P6    | P7    | Total | WS    | Total |
|      |       |       |       |       |         |       |       | Semi I | Final R | ound 1 |       |       |        |       |       |       |       |       |
| 13   | 45.00 | 42.00 | 43.00 | 45.00 | 46.00   | 43.00 | 40.00 | 43.43  |         |        |       |       |        |       |       |       | 41.94 | 42.83 |
| 85   |       |       |       |       |         |       |       |        | 41.00   | 41.00  | 40.00 | 42.00 | 42.00  | 40.00 | 38.00 | 40.57 | 41.00 | 40.74 |
|      |       |       |       |       |         |       |       | Semi I | Final R | ound 2 |       |       |        |       |       |       |       |       |
| 1    | 46.00 | 45.00 | 47.00 | 45.00 | 45.00   | 46.00 | 44.00 | 45.43  |         |        |       |       |        |       |       |       | 38.86 | 42.80 |
| 26   |       |       |       |       |         |       |       |        | 44.00   | 45.00  | 47.00 | 43.00 | 42.00  | 42.00 | 44.00 | 43.86 | 44.25 | 44.01 |

Based on their scores, **Team 13 from the National University of Singapore (Singapore) and Team 26 from University of Ottawa (Canada)** qualified for the Grand Final of the Final Oral Round.



#### **GRAND FINAL**

|             |       |       |       | App   | licant       |       |            |       |
|-------------|-------|-------|-------|-------|--------------|-------|------------|-------|
| Team<br>No. | P1    | P2    | P3    | P4    | P5           | P6    | <b>P</b> 7 | Total |
| 13          | 34.00 | 39.00 | 40.00 | 38.00 | 40.00        | 39.00 | 33.00      | 37.57 |
|             |       |       |       |       |              |       |            |       |
|             |       |       |       | Resp  | ondent       |       |            |       |
| Team<br>No. | P1    | P2    | Р3    | Respo | ondent<br>P5 | P6    | <b>P</b> 7 | Total |

Based on the judging and scores of the 7 Panellists on the Panel of the Grand Final, **Team 26 from the University of Ottawa (Canada)** was declared the **Winner** of the 21<sup>st</sup> John H. Jackson Moot Court Competition. Subsequently, **Team 13 from the National University of Singapore (Singapore)** was declared the **Runner-Up**.



#### **BEST TEAM'S PERSPECTIVE**



#### Dear Readers,

It is with great honour that we greet you through this letter as the Winning Team of the 21st Edition of the John H. Jackson Moot Court Competition. Preparing for and participating in this experience has been a transformative journey that has enriched our studies and lives in immeasurable ways. And while it has been the biggest challenge we have faced as law students, the John H. Jackson Moot has provided us with a once-in-a-lifetime opportunity to connect with renowned international trade law scholars, practitioners, and enthusiasts from all over the globe.

Firstly, we would like to express our heartfelt gratitude to our coaches, Kevin Gray and Dean MacDougall, for undertaking the monumental task of mentoring three complete novices in international trade and WTO law. Their unwavering belief in our abilities, coupled with their volunteered time and effort, was an integral part of our team's success. We are grateful to the University of Ottawa for their commitment to providing its law students with a world-class mooting program that allowed us to embark on this journey. We would also like to sincerely thank the Ottawa trade law community for their assistance during our preparation for the oral rounds.

Our international transit began with the All-American Regional Round in Puerto Vallarta. We were warmly welcomed by Edna Ramirez-Robles and her team, whose efforts facilitated an exceptional start to the moot. In the Regional Round Finals, we had the privilege of facing off against another formidable Canadian team, our dear friends from Queen's University. It was beyond our wildest imagination to plead before panels composed of trade law legends and luminaries who have made significant contributions to the field of international trade throughout the competition.



The Final Oral Round in Geneva brought together the extraordinary talent comprising the global top 24 teams. The calibre of our opposing counsels served as a constant source of inspiration, motivating us to elevate our own performances until mere minutes before the Grand Final Round at the World Trade Organization. Amidst the competitive spirit, we formed lifelong friendships with fellow mooters from around the world. While the outcome of this moot undoubtedly transformed our lives, no victory will ever amount to the bonds we have built with the current and upcoming generation of international trade lawyers.

It goes without saying that none of this would have been possible without the incredible efforts of the European Law Students' Association. We extend our deepest gratitude to Linnéa Regnell and Aliena Trefny, who worked tirelessly to support the teams from day one. The dedication of ELSA to organize one of the top international moot court competitions in the world has reminded us that we, as law students, have a voice in shaping the future. We unequivocally recommend the John H. Jackson Moot to any law student – even those with no prior knowledge of international trade law.

Lastly, as we reflect on our transformation, we emerge from this journey more committed than ever to a rules-based multilateral trading system. The World Trade Organization undoubtedly faces challenges, including those we have addressed in this year's exceptional moot case authored by Pramiti Parwani. However, the nine months we have spent immersed in the WTO system and its exceptional history have showed us that international trade is not merely about trade in goods; it is also about the trade of culture, peace, and friendships. Based on the knowledge and relationships we have imported from the John H. Jackson Moot Court Competition, we are confident that the future of international trade rests in legitimate hands.

We look forward to connecting with you again via our routes most convenient for international transit!

Written by Jaena Kim, Charlotte Wong Labow & Ian Chesney

San Chesney





#### **RUNNER-UP'S PERSPECTIVE**



Our moot journey began in September 2022, when the team was selected for the competition. We were a unique team; for the first time, the team included two LLM students — one on the NUS-KCL LLM programme and a PRC student from the NUS-ECUPL LLM programme.

The team consisted of:

Nicole Teo '23 Sean Rappa '23 William Yufei Cheng LLM '23 Zhang Yueying LLM '23

We were also supported by our coaches, Associate Professor Michael Ewing-Chow '95 and Benedict Teow '19.

Throughout 7 months of preparation leading to the final, the team faced challenges at every step of the way. When the case was first released, we were all stumped. The TRIPS Agreement was, at least to us, a rather obscure and relatively undeveloped area of WTO law. Unlike other WTO Agreements such as the GATT which had a plethora of cases, it was a struggle to find applicable precedents under the TRIPS and we often had to turn to our first principles for recourse. This meant a challenging, tiring, yet fulfilling research journey; our efforts were certainly rewarded when our memos received their regional accolades (Best Memo for the Respondent and Best Overall Memo).

In the Asia Pacific Regional Round, we pleaded two preliminary rounds in one day because of the luck of the draw – other teams pleaded on separate days. For the Asia Pacific Regional Round Finals, which were held just a few hours after the semi-final rounds, our team once again had to switch sides





as a result of the coin toss. We faced tough opponents and eventually qualified for the Final Oral Round as first Runners-Up of the Asia Pacific Region.

The hurdles did not stop there. In the lead-up to Final Oral Round in Geneva, we confronted myriad adversities in the forms of illness, personal loss and flight cancellations from London to Geneva which resulted in scattered and delayed arrivals due to routings through other cities in Europe. However, we braved these trials together, emerging stronger and undeterred. We had prepared too long and too hard to let up now; we were determined to give a performance we were proud of.

Through the Final Oral Round, we continued to refine our case theory. 7 months of preparation could only do so much; adaptation to everything we heard in Geneva was crucial to progressing further. Our combined efforts bore fruit on 17 June, when we became the Runners-Up of the Final Oral Round. This was a first for NUS, for Singapore, and for East Asia.

Throughout the competition at both the regional and world rounds, we were constantly challenged by the panels, our opposing counsel, and ourselves. For us, it was a once-in-a-lifetime experience to hone our mooting skills before starting legal practice. We thank all panellists for their invaluable questions and feedback, as well as all the wonderful teams we've had the opportunity to face and befriend along the way. We also thank ELSA for organising the competition without which none of this would have happened.



We would like to thank past mooters who helped to train the teams including Tan Pei Wei '17, Zoe Pittas '17, Chan Meiyi '18, Reuben Ong '18, Benedict Teong '18, Kenneth Mak '18, Samuel Lee '19, Colin Wu '18, Suah Boon Choong '18, Sandra Tan '20, Melinna Teo '20, Stephanie Sim '20, Tan Wen Qi '20, Cho Yee Teng '20, Deepansh '20, Audrina Keng '19, Tan Fong Han '20, Jayesh Melvani '22 Jonathan Ng '22, Sherlyn Lim '21, Elizabeth Chin '22, Jack Hu '22, Ang Kai Le '22 and Gerry Zhang '22. The team would also like to thank fellow mooters who practised with the team including Melvinder Singh '23, Ryan Lim '23, Tan Yi Liang '23, Vishnu Menon '23, and Asaph Heng '23. The team would also like to thank Jonathan Lim '11 (and his colleagues in WilmerHale),



Thomas Sebastian, Yusuke Hatakeyama and Elise Khor '24 who also helped to panel the team during their pre-Geneva training trip in London.

The team further extend their heartfelt gratitude to Professor Michael Ewing-Chow. For the eight years that NUS have participated in the John H. Jackson Moot, Professor Ewing-Chow has been the coach. His quick-witted humour, sagacious guidance, and unwavering support assured the team that they would never walk alone. The team would also like to thank Benedict Teow '19 who has been his co-coach for the past five years. Benedict generously dedicated his time despite being a practising lawyer to train each batch of new mooters.

Now that seven months of trials and tribulations have gone by, as the first East Asian team to make the Grand Finals, standing in the Allobrogian city of Geneva like Caesar once proclaimed, we may also perhaps say "veni, vidi, vici... (ish)".

Written by Nicole Teo, Sean Rappa, William Yufei Cheng, and Zhang Yueying



# **RESULTS - INDIVIDUAL SCORES**

#### PRELIMINARY ROUNDS

Each orator received individual scores based on the same scoring criteria as used for the Team Score. In order to compete for the Best Orator of the Preliminary Rounds award, the orator had to plead for both Complainant and Respondent and the following table gives an overview of each of 61 orators eligible to compete for the Best Orator of the Preliminary Rounds award.

| Team |                       |       | Comp  | lainant |       |       | Respo | ondent |       | Best   |
|------|-----------------------|-------|-------|---------|-------|-------|-------|--------|-------|--------|
| No.  | Team Members          | P1    | P2    | Р3      | Total | P1    | P2    | Р3     | Total | Orator |
| 1    | Slevian Chua          | 40.00 | 40.00 | 45.00   | 41.67 | 39.00 | 38.00 | 42.00  | 39.67 | 40.67  |
| 1    | Neela Alagusundaram   | 33.00 | 38.00 | 43.00   | 38.00 | 36.00 | 38.00 | 42.00  | 38.67 | 38.33  |
| 1    | Justin Lai            | 40.00 | 40.00 | 45.00   | 41.67 | 43.00 | 44.00 | 44.00  | 43.67 | 42,67  |
| 2    | Franciscus Crouse     | 28.00 | 30.00 | 29.00   | 29.00 | 27.00 | 32.00 | 33.00  | 30.67 | 29.83  |
| 2    | Sovash Chetty         | 32.00 | 31.00 | 31.00   | 31.33 | 23.00 | 18.00 | 24.00  | 21.67 | 26.50  |
| 2    | Tapiwa Madzima        | 26.00 | 30.00 | 30.00   | 28.67 | 20.00 | 18.00 | 27.00  | 21.67 | 25.17  |
| 3    | Manuela Camargo       | 29.00 | 30.00 | 30.00   | 29.67 | 37.00 | 40.00 | 38.00  | 38.33 | 34.00  |
| 3    | Mirela Margoni        |       |       |         |       | 35.00 | 36.00 | 37.00  | 36.00 | 18.00  |
| 3    | Fabio Grieco          | 23.00 | 24.00 | 24.00   | 23.67 |       |       |        |       |        |
| 3    | Isabela Vecchi        | 32.00 | 31.00 | 31.00   | 31.33 | 33.00 | 32.00 | 38.00  | 34.33 | 32.83  |
| 13   | Nicole Teo            | 41.00 | 40.00 | 40.00   | 40.33 | 40.00 | 42.00 | 42.00  | 41.33 | 40.83  |
| 13   | Sean Rappa            | 39.00 | 35.00 | 36.00   | 36.67 | 41.00 | 44.00 | 44.00  | 43.00 | 39.83  |
| 15   | Nimesh Singh          | 34.00 | 37.00 | 40.00   | 37.00 | 50.00 | 47.00 | 47.00  | 48.00 | 42.50  |
| 15   | Akash Nath            | 34.00 | 33.00 | 38.00   | 35.00 | 47.00 | 45.00 | 42.00  | 44.67 | 39.83  |
| 16   | Hugh Jones            |       |       |         |       | 42.00 | 43.00 | 42.00  | 42.33 |        |
| 16   | Mallory Felix         | 26.00 | 31.00 | 32.00   | 29.67 | 37.00 | 41.00 | 38.00  | 38.67 | 34.17  |
| 16   | Jacob Brozyna         | 23.00 | 28.00 | 26.00   | 25.67 | 39.00 | 45.00 | 37.00  | 40.33 | 33.00  |
| 16   | Jason Thacker         | 24.00 | 22.00 | 27.00   | 24.33 |       |       |        |       |        |
| 17   | Katrin Reineke        | 29.00 | 41.00 | 41.00   | 37.00 | 31.00 | 27.00 | 25.00  | 27.67 | 32.33  |
| 17   | Aurelie Bliesener     | 26.00 | 33.00 | 29.00   | 29.33 | 31.00 | 27.00 | 20.00  | 26.00 | 27.67  |
| 17   | David Altmann         | 27.00 | 38.00 | 33.00   | 32,67 | 33.00 | 32.00 | 29.00  | 31.33 | 32.00  |
| 21   | Katinka Drewello      | 32.00 | 31.00 | 33.00   | 32.00 | 40.00 | 45.00 | 35.00  | 40.00 | 36.00  |
| 21   | Listelot Roelandt     | 31.00 | 31.00 | 29.00   | 30.33 | 42.00 | 45.00 | 40.00  | 42.33 | 36.33  |
| 21   | Christophe Swinnen    | 33.00 | 41.00 | 35.00   | 36.33 | 43.00 | 45.00 | 43.00  | 43.67 | 40.00  |
| 22   | Christopher Abbott    | 23.00 | 38.00 | 19.00   | 26.67 | 47.00 | 45.00 | 45.00  | 45.67 | 36.17  |
| 22   | Xuetao (Richard) Wang | 27.00 | 39.00 | 22.00   | 29.33 | 47.00 | 42.00 | 41.00  | 43.33 | 36.33  |
| 22   | Sae Kobayashi         | 20.00 | 35.00 | 20.00   | 25.00 | 46.00 | 40.00 | 36.00  | 40.67 | 32.83  |
| 26   | Charlotte Wong-Labow  | 43.00 | 45.00 | 40.00   | 42.67 | 34.00 | 37.00 | 38.00  | 36.33 | 39.50  |
| 26   | Ian Chesney           | 42.00 | 40.00 | 38.00   | 40.00 | 29.00 | 33.00 | 31.00  | 31.00 | 35.50  |
| 26   | Jaena Kim             | 44.00 | 44.00 | 40.00   | 42.67 | 31.00 | 36.00 | 38.00  | 35.00 | 38.83  |
| 28   | Solomiia Strenchak    | 28.00 | 43.00 | 36.00   | 35.67 | 32.00 | 40.00 | 37.00  | 36.33 | 36.00  |
| 28   | Anna Yakovenko        | 30.00 | 33.00 | 36.00   | 33.00 | 36.00 | 42.00 | 41.00  | 39.67 | 36.33  |

| Team     |                                |                | Compl          | ainant         |                |                | Respo          | ondent |       | Best   |
|----------|--------------------------------|----------------|----------------|----------------|----------------|----------------|----------------|--------|-------|--------|
| No.      | Team Members                   | P1             | P2             | P3             | Total          | P1             | P2             | Р3     | Total | Orator |
| 29       | Alisa Zelenko                  | 38.00          | 44.00          | 39.00          | 40.33          | 37.00          | 39.00          | 45.00  | 40.33 | 40.33  |
| 29       | Yana Hordenko                  | 41.00          | 46.00          | 43.00          | 43.33          | 37.00          | 38.00          | 45.00  | 40.00 | 41.67  |
| 30       | Leonardo Matschulat            | 34.00          | 32.00          | 38.00          | 34.67          | 43.00          | 39.00          | 40.00  | 40.67 | 37.67  |
| 30       | Luize Liebsch Kestring         | 38.00          | 41.00          | 41.00          | 40.00          | 41.00          | 35.00          | 33.00  | 36.33 | 38.17  |
| 30       | Luana Moratelli Orofino        | 39.00          | 41.00          | 41.00          | 40.33          | 41.00          | 25.00          | 29.00  | 31.67 | 36.00  |
| 33       | Abhishek Tripathi              | 37.00          | 36.00          | 38.00          | 37.00          | 28.00          | 33.00          | 35.00  | 32.00 | 34.50  |
| 33       | Shreya Singh                   | 30.00          | 30.00          | 34.00          | 31.33          | 23.00          | 26.00          | 26.00  | 25.00 | 28.17  |
| 35       | Suryansh Singh                 | 38.00          | 41.00          | 40.00          | 39.67          | 28.00          | 29.00          | 40.00  | 32.33 | 36.00  |
| 35       | Manya Gupta                    | 39.00          | 44.00          | 35.00          | 39.33          | 27.00          | 26.00          | 30.00  | 27.67 | 33.50  |
| 35       | Dhaval Sheth                   | 38.00          | 37.00          | 33.00          | 36.00          | 26.00          | 27.00          | 29.00  | 27.33 | 31.67  |
| 44       | Siyi Wang                      | 31.00          | 22.00          | 21.00          | 24.67          | 36.00          | 34.00          | 37.00  | 35.67 | 30.17  |
| 44       | Philipraja Antonponrajkumar    |                |                |                |                | 30.00          | 30.00          | 31.00  | 30.33 |        |
| 44       | Kira Reitemeier                | 40.00          | 31.00          | 32.00          | 34.33          | 37.00          | 36.00          | 43.00  | 38.67 | 36.50  |
| 44       | Nomungerel Jamsranjav          | 34.00          | 25.00          | 23.00          | 27.33          |                |                |        |       |        |
| 53       | Aleana Cecilia Bantolo         | 47.00          | 42.00          | 49.00          | 46.00          | 33.00          | 33.00          | 33.00  | 33.00 | 39.50  |
| 53       | Juan Carlo Cabero              | 46.00          | 36.00          | 42.00          | 41.33          | 31.00          | 31.00          | 31.00  | 31.00 | 36.17  |
| 60       | David Lee                      | 44.00          | 38.00          | 39.00          | 40.33          | 31.00          | 38.00          | 32.00  | 33.67 | 37.00  |
| 60       | Kushi Subhash                  | 46.00          | 40.00          | 41.00          | 42.33          | 35.00          | 39.00          | 39.00  | 37.67 | 40.00  |
| 60       | Eleen Garg                     | 35.00          | 38.00          | 38.00          | 37.00          | 38.00          | 42.00          | 39.00  | 39.67 | 38.33  |
| 68       | Vidush Sinha                   | 46.00          | 45.00          | 44.00          | 45.00          | 35.00          | 40.00          | 38.00  | 37.67 | 41.33  |
| 68       | Nehaol Sri LV                  | 45.00          | 40.00          | 42.00          | 42.33          | 33.00          | 34.00          | 40.00  | 35.67 | 39.00  |
| 72       | Comfort Kodi                   | 25.00          | 24.00          | 23.00          | 24.00          | 32.00          | 30.00          | 26.00  | 29.33 | 26.67  |
| 72       | Emmamuel Kofi Nyarko           | 25.00          | 24.00          | 23.00          | 24.00          | 24.00          | 26.00          | 22.00  | 24.00 | 20.07  |
| 72       | Denise Lomokie Dame            | 20.00          | 20.00          | 20.00          | 20.00          | 29.00          | 26.00          | 26.00  | 27.00 | 23.50  |
| 72       | Christabel Kwarteng            | 16.00          | 16.00          | 18.00          | 16.67          |                |                |        | 27100 |        |
| 77       | Faith Kendi                    | 39.00          | 30.00          | 40.00          | 36.33          | 45.00          | 45.00          | 46.00  | 45.33 | 40.83  |
| 77       | Barrack Onyango                | 33.00          | 25.00          | 36.00          | 31.33          | 43.00          | 45.00          | 46.00  | 44.67 | 38.00  |
| 77       | Fidel Tekin Saeko              | 33.00          | 25.00          | 36.00          | 31.33          | 42.00          | 45.00          | 46.00  | 44.33 | 37.83  |
| 83       | Gungun Anand                   | 32.00          | 31.00          | 29.00          | 30.67          | 40.00          | 39.00          | 40.00  | 39.67 | 35.17  |
| 83       | Kumkum Suneja                  | 36.00          | 27.00          | 28.00          | 30.33          | 28.00          | 32.00          | 28.00  | 29.33 | 29.83  |
| 85       | Samantha Villanueva            | 38.00          | 41.00          | 37.00          | 38.67          | 47.00          | 42.00          | 41.00  |       | 41.00  |
| 85       | Caleb Catalan                  | 37.00          | 40.00          | 35.00          |                | 43.00          | 45.00          | 41.00  | 43.33 | 40.17  |
| 85       | Jet Ryan Nicolas               | 30.00          | 31.00          | 36.00          | 32.33          | 46.00          | 45.00          | 40.00  | 43.67 | 38.00  |
|          | ,                              |                |                |                |                |                |                |        |       | 42.00  |
| 91       | Amelia Midwa                   | 49.00          | 49.00          | 48.00          | 48.67          | 38.00          | 29.00          | 39.00  | 35.33 | 43.50  |
| 91<br>91 | Glory K'Obonyo<br>Vicky Miriti | 48.00<br>48.00 | 49.00<br>46.00 | 48.00<br>46.00 | 48.33<br>46.67 | 37.00<br>31.00 | 38.00<br>33.00 | 41.00  | 38.67 | 40.67  |
| 71       | VICKY MIHU                     | 46.00          | 46.00          | 46.00          | 40.6/          | 31.00          | 33.00          | 40.00  | 34.67 | 40.6/  |

Based off of their scores during the Preliminary Rounds, Glory K'Obonyo from Team 91 from Strathmore University (Kenya) was awarded the prize for the Best Oralist of the Preliminary Rounds of the Final Oral Round.



#### **QUARTER-FINALS**

As opposed to the Preliminary Rounds, the Quarter-Final Rounds only let teams plead on behalf of one party (Complainant or Respondent). Therefore, all the team members pleading during the Quarter-Finals were eligible for the Best Orator of the Quarter-Finals award.

| Team | /T                   |       |       | Comp  | lainar | nt    |       |       | Resp  | onden | t     |       |       |
|------|----------------------|-------|-------|-------|--------|-------|-------|-------|-------|-------|-------|-------|-------|
| No.  | Team Members         | P1    | P2    | P3    | P4     | P5    | Score | P1    | P2    | P3    | P4    | P5    | Score |
| 1    | Slevin Chua          | 42.00 | 38.00 | 45.00 | 38.00  | 48.00 | 42.20 |       |       |       |       |       |       |
| 1    | Neela Alagusundaram  | 42.00 | 40.00 | 43.00 | 40.00  | 47.00 | 42.40 |       |       |       |       |       |       |
| 1    | Justin Lai           | 44.00 | 43.00 | 47.00 | 44.00  | 48.00 | 45.20 |       |       |       |       |       |       |
| 13   | Nicole Teo           | 42.00 | 36.00 | 40.00 | 37.00  | 42.00 | 39.40 |       |       |       |       |       |       |
| 13   | Sean Rappa           | 41.00 | 37.00 | 38.00 | 42.00  | 42.00 | 40.00 |       |       |       |       |       |       |
| 15   | Nimesh Singh         |       |       |       |        |       |       | 46.00 | 46.00 | 42.00 | 44.00 | 44.00 | 44.40 |
| 15   | Akash Nath           |       |       |       |        |       |       | 47.00 | 45.00 | 42.00 | 43.00 | 42.00 | 43.80 |
| 21   | Katinka Drewello     |       |       |       |        |       |       | 46.00 | 42.00 | 44.00 | 38.00 | 37.00 | 41.40 |
| 21   | Liselot Roelandt     |       |       |       |        |       |       | 45.00 | 37.00 | 39.00 | 41.00 | 33.00 | 39.00 |
| 21   | Christophe Swinnen   |       |       |       |        |       |       | 49.00 | 44.00 | 47.00 | 43.00 | 44.00 | 45.40 |
| 26   | Charlotte Wong Labow | 40.00 | 44.00 | 46.00 | 41.00  | 40.00 | 42.20 |       |       |       |       |       |       |
| 26   | Ian Chesney          | 38.00 | 41.00 | 34.00 | 42.00  | 38.00 | 38.60 |       |       |       |       |       |       |
| 26   | Jaena Kim            | 37.00 | 41.00 | 42.00 | 43.00  | 35.00 | 39.60 |       |       |       |       |       |       |
| 29   | Alisa Zelenko        |       |       |       |        |       |       | 31.00 | 36.00 | 36.00 | 41.00 | 40.00 | 36.80 |
| 29   | Yana Hordenko        |       |       |       |        |       |       | 31.00 | 36.00 | 36.00 | 40.00 | 37.00 | 36.00 |
| 85   | Samantha Villanueva  | 36.00 | 40.00 | 41.00 | 44.00  | 44.00 | 41.00 |       |       |       |       |       |       |
| 85   | Caleb Catalan        | 40.00 | 42.00 | 42.00 | 45.00  | 44.00 | 42.60 |       |       |       |       |       |       |
| 85   | Jet Ryan Nicolas     | 44.00 | 46.00 | 44.00 | 47.00  | 46.00 | 45.40 |       |       |       |       |       |       |
| 91   | Amelia Midwa         |       |       |       |        |       |       | 37.00 | 35.00 | 34.00 | 40.00 | 44.00 | 38.00 |
| 91   | Glory K'Obonyo       |       |       |       |        |       |       | 33.00 | 36.00 | 40.00 | 38.00 | 39.00 | 37.20 |
| 91   | Vicky Miriti         |       |       |       |        |       |       | 35.00 | 34.00 | 44.00 | 36.00 | 39.00 | 37.60 |

Based on their scores during Quarter-Final Rounds, Jet Ryan Nicolas from Team 85 from the University of Philippines (Philippines) and Christophe Swinnen from team 21 from Catholic University of Leuven (Belgium), were awarded the prize for Best Oralist of the Quarter-Finals of the Final Oral Round.

#### VAN BAEL AND BELLIS AWARD

Van Bael and Bellis, the Platinum sponsor of the Competition decided for the 21<sup>st</sup> edition to give out a special award during the Final Oral Round. It was to be given to the Best Oralist from an African Team and aimed to support and provide the opportunity to the student to continue their studies within the field of WTO law by helping finance part of their further education. The award, entitled the **Van Bael and Bellis Award**, was a **cash prize of 2,000 EUR**.

This year, based on the scores from the Preliminary Rounds and from the Quarter-Final, the award was presented to **Glory K'Obonyo from Team 91 from Strathmore University (Kenya)** as she received the highest score out of any orator from an African Team throughout the different stages.





#### **SEMI-FINALS**

As with the Quarter-Finals, the Semi-Finals only let teams plead on behalf of one party (Complainant or Respondent). Therefore, all the team members pleading during the Semi-Finals were eligible for the Best Orator of the Semi-Finals award.

|      | one for the best of ator of the |       | 1111410 |       |       |        |       |            |       |
|------|---------------------------------|-------|---------|-------|-------|--------|-------|------------|-------|
| Team | Team Members                    |       |         |       | Semi  | -Final | 1     |            |       |
| No.  | Team Members                    | P1    | P2      | P3    | P4    | P5     | P6    | <b>P</b> 7 | Score |
| 13   | Nicole Teo                      | 45.00 | 42.00   | 41.00 | 42.00 | 42.00  | 39.00 | 33.00      | 40.57 |
| 13   | Sean Rappa                      | 47.00 | 44.00   | 42.00 | 45.00 | 44.00  | 43.00 | 40.00      | 43.57 |
| 85   | Samantha Villanueva             | 39.00 | 40.00   | 40.00 | 41.00 | 41.00  | 37.00 | 33.00      | 38.71 |
| 85   | Caleb Catalan                   | 40.00 | 41.00   | 40.00 | 42.00 | 43.00  | 40.00 | 39.00      | 40.71 |
| 85   | Jet Ryan Nicolas                | 43.00 | 45.00   | 43.00 | 44.00 | 44.00  | 43.00 | 43.00      | 43.57 |
| Team | Team Members                    |       |         |       | Semi  | -Final | 2     |            |       |
| No.  | ream Members                    | P1    | P2      | P3    | P4    | P5     | P6    | <b>P</b> 7 | Score |
| 1    | Slevin Chua                     | 44.00 | 47.00   | 42.00 | 43.00 | 43.00  | 43.00 | 44.00      | 43.71 |

26 Ian Chesney 44.00 45.00 47.00 47.00 44.00 48.00 46.00 45.86

Based on their scores during Semi-Finals Rounds, Neela Alagusundaram from Team 1 from Singapore Management University (Singapore) was awarded the prize for Best Oralist of the Semi-Finals of the Final Oral Round.

50.00

45.00

44.00

46.00

46.00

42.00

41.00

47.00

47.00

42.00

38.00

44.00

47.00

45.00

38.00

42.00

47.00

42.00

39.00

43.00

Neela Alagusundaram

Charlotte Wong-Labow

Justin Lai

Jaena Kim

#### **GRAND FINAL**

1

26

26

Similar to the Quarter-Finals and Semi-Finals, all the team members pleading during the Grand Final were eligible for the Best Orator of the Grand Final award.

| Team<br>No. | Team Members         | P1    | P2    | P3    | P4    | P5    | P6    | P7    | Total |
|-------------|----------------------|-------|-------|-------|-------|-------|-------|-------|-------|
| 13          | Nicole Teo           | 47.00 | 42.00 | 42.00 | 47.00 | 44.00 | 44.00 | 45.00 | 44.43 |
| 13          | Sean Rappa           | 35.00 | 35.00 | 40.00 | 38.00 | 34.00 | 38.00 | 36.00 | 36.57 |
|             |                      |       |       |       |       |       |       |       |       |
| 26          | Jaena Kim            | 40.00 | 35.00 | 41.00 | 42.00 | 43.00 | 43.00 | 44.00 | 41.14 |
| 26          | Charlotte Wong-Labow | 36.00 | 35.00 | 40.00 | 43.00 | 40.00 | 41.00 | 42.00 | 39.57 |
| 26          | Ian Chesney          | 36.00 | 35.00 | 39.00 | 42.00 | 39.00 | 40.00 | 43.00 | 39.14 |



46.86

43.71

39.43

44.00

46.00

44.00

43.00

44.00

45.00

46.00

33.00

42.00

# JOHNHJACKSONMOOT.ELSA.ORG

Based on their scores during the Grand Final, Nicole Teo from Team 13 from the National University of Singapore (Singapore) was awarded the prize for Best Oralist of the Grand Final of the Final Oral Round.





#### **BEST ORALIST'S PERSPECTIVE**



The JHJMCC has been an unforgettable experience for me. It has been a unique experience to hone my advocacy and research skills, and watch my friends grow too.

Just 7 months before the Grand Finals, I spoke so quickly that I sounded more like a rapper than a mooter. Not only did I have to train to stay calm and slow down, my team also had to develop a system of cards and tapping my leg to remind me to slow down during the actual oral submissions. I was also not the best at reading the bench, so I often relied on my teammates to help me pinpoint the important aspects of the opponent's case to rebut. In other words, everything that led me to this award was very much the culmination of the support of my team; it is an individual award that reflects the whole team's effort. So, thank you Sean, Yueying, and Will. This one's for you guys too!

I am also very grateful to have been this opportunity by my coaches, Prof Michael and Ben, who believed in my potential and helped me reach it! I will keep the training for the rest of my career, and the memories for the rest of my life.

Last but not least, I would like to thank ELSA, all the panellists, and all the teams we met along the journey. I am glad to have had this experience to grow as a mooter and person. I am also delighted to have met so many intelligent and kind people along the way.

The JHJMCC has been a blast. Thank you for letting me graduate with a bang! I hope our paths cross again.

Written by Nicole Teo





# ELSA INTERNAITONAL AND THE ORGANISING COMMITTEE

Preparations for the 21<sup>st</sup> edition of the John H. Jackson Moot Court Competition started as soon as the Final Oral Round of the 20<sup>th</sup> edition was done. Together with our Case Author, Pramiti Parwani, and the Academic Board, we were preparing the Case. We were also looking for hosts of the Regional Rounds and coordinating them with the already appointed hosts.

I knew when I entered office that I would need a great team to help me throughout the year, and I would have to look no further than to Amanda, Aliena, and Maciej. Together, they ensured the quality of this edition. I am truly thankful for having worked with them. Their resilience, dedication, thoroughness, and thoughtfulness shines through in everything they do and I know from having spoken to organisers, partners, participants, coaches, and panellists that their worked paid off and we provided a great experience for everyone involved.





Amanda Halliday, Director and Assistant for Panellists of the JHJMCC Aliena Trefny, Assistant for Teams of the JHJMCC Maciej Łodziński, Assistant for Regional Rounds of the JHJMCC

For the Final Oral Round, our team expanded to account for the extra work and time that went into organising the final stage of the Competition. I was lucky to have my friends from the International Board of ELSA 2022/2023 with me, where they finally got to see what I had been working on the entire year. We were also joined by two of our successors for the International Board 2023/2024, who we were happy to have been able to provide some insight into the organisation – preparing them for their coming term.

For organising the Final Oral Round, ELSA International would like to thank the International Organising Committee:

Amanda Halliday, Director and Assistant for Panellists of the JJHJMCC Aliena Trefny, Assistant for Teams of the JHJMCC Maciej Łodziński, Assistant for Regional Rounds of the JHJMCC Yuri van Steenwijk, President of the International Board of ELSA



Basil Schaller, Secretary General of the International Board of ELSA

Mikko Laitinen, Treasurer of the International Board of ELSA

Inês Ervedoso Gonçalves, Vice President of Marketing of the International Board of ELSA

Jean Mattijsen, Vice President of Academic Activities of the International Board of ELSA

Leia Hindricq, Vice President in charge of Professional Development of the International Board of ELSA

Dora Štambuk, Vice President in charge of Seminars and Conferences of the International Board of ELSA

Adela Chloupková, President of ELSA Czech Republic



Thank you for joining us in this adventure – the success of the Final Oral Round of the 21<sup>st</sup> edition of the John H. Jackson Moot Court Competition would not have been possible without you.

# CONCLUDING REMARKS FROM THE HEAD OF THE ORGANISING COMMITTEE

By writing this report, I conclude my year as Head of the Organisation of the 21<sup>st</sup> John H. Jackson Moot Court Competition, as well as finalise my career within ELSA. What started off 4 years ago for me is coming to an end, and I could not be happier as I cross the finishing line.

I first heard about the John H. Jackson Moot Court Competition in the fall of 2019. I had recently started getting engaged in ELSA, and I was being presented with the different projects that we organise on an international level. Having not studied much trade law at that point and being completely new to the association, I put the project away somewhere in the back of my mind and did not pay much attention to it until much later.

Flash forward to 2021 and I am helping the Vice President at the time to timekeep some pleadings for the West and South Asia Regional Round online. I get to see, for the first time, what the JHJMCC really is about and I got to witness the students plead, showcasing the amount of effort they put into the competition and into learning about World Trade Law and the Dispute Settlement System. I did not know at the time that this was only the beginning of my work and a fraction of the insight I would get into the world of the John H. Jackson Moot Court Competition and World Trade Law.





The real work with the John H. Jackson Moot Court Competition started after I was elected for my position in the spring of 2022. From summer, I took over communication with internal and external stakeholders which quickly let me get a deeper understanding of the complex structure of the organisation. We managed to find hosts for all Regional Rounds and I was tasked with supporting their organisation whilst also managing our general association work and as well as the Helga Pedersen Moot Court Competition. I want to take this opportunity to thank Marisa, Juan Pablo, Saweria, and Miguel at the WTO for their support in the organisation and for all the advice they provided along the way. I want to thank the Academic Board for their knowledge-sharing and input in sometimes difficult logistical questions.



Thank you to my ELSA International Team, Amanda, Aliena, and my successor Maciej for sharing this journey with me. Thank you to our partners for their support and, of course, to all participants who decided that the John H. Jackson Moot Court Competition was the moot court for you. It has been a pleasure organising it for you.

During this year, I have had the honour of visiting countries I had never dreamed of going to. I had never been outside of Europe and suddenly, within the span of two months, I had been to Singapore, India, Ghana, and Mexico, finalising everything in Austria and Czech Republic. I got to meet students and professionals who taught me a lot about their individual experience and interest in the legal field, whilst enjoying the local culture during the organisation of each event. I am truly grateful for this year and the personal and professional development that I have gone through by organising a project of this size and of such importance to so many people.



Along the way, throughout my years in ELSA and in organising this competition, I have met many people who I admire, and some that I now can consider my friends. I come from a small town in Sweden and never dreamed that I would be a part of such a great community of people that are convinced that it is through joint effort that we can continue to *contribute to legal education*, *to foster mutual understanding and to promote social responsibility of law students and young lawyers*, and that are willing to put in the effort to make that a reality.

ELSA strives to facilitate spaces in which students are encouraged to *learn about other cultures and legal systems in a spirit of critical dialogue and scientific co-operation*. As we continue to grow and develop our projects, including the John H. Jackson Moot Court Competition, we increase the knowledge of future professionals and broaden their understanding of other cultures which leads to the strengthening of international relations.

The European Law Students' Association is run *by students* and *for students*. Having finished my master's degree, I may be leaving ELSA and the John H. Jackson Moot Court Competition behind, but I bring with me the knowledge, the memories, and relationships I have built during my time here – and those will stay with me for a long time.



Line Regull

To the JHJMCC Community – past, present – thank you for the warm welcome and for allowing me to be a part of this great experience. To the JHJMCC Community to come – I look forward to seeing what the future has in store.

All the best,

Linnéa Regnell

Head of the Organisation of the 21st John H. Jackson Moot Court Competition Vice President in charge of Competitions of the International Board of ELSA 2022/2023



# THE JOHN H. JACKSON MOOT COURT COMPETITION



TECHNICAL SUPPORTER

WORLD TRADE
ORGANIZATION